

**SWIVEL ROCKER** 

**ASSEMBLY INSTRUCTION COASTER FINE FURNITURE** 



WWW.COASTERCOMPANY.COM

## Assembly Instruction

## **ASSEMBLY TIPS:**

- 1. Remove hardware from box and sort by size
- 2. Please check to see that all hardware and parts are present prior to start of assembly
- 3. Please follow attached instructions in the same sequence as numbered to assure fast & easy assembly.



**M** Warning!

- 1.Do not attempt to repair or modify parts that are broken or defective, Please contact the store immediately.
- 2. This product is for home use only and not intended for commercial establishment.

## PARTS IDENTIFICATION

LEFT BACK EAR

**RIGHT BACK EAR** 

BACK REST

D. BASE

В.



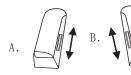
1PC

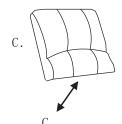
1PC

1PC

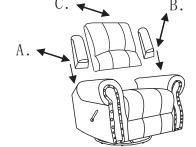
1PC

STEP 1.





STEP 2.



STEP 3.

