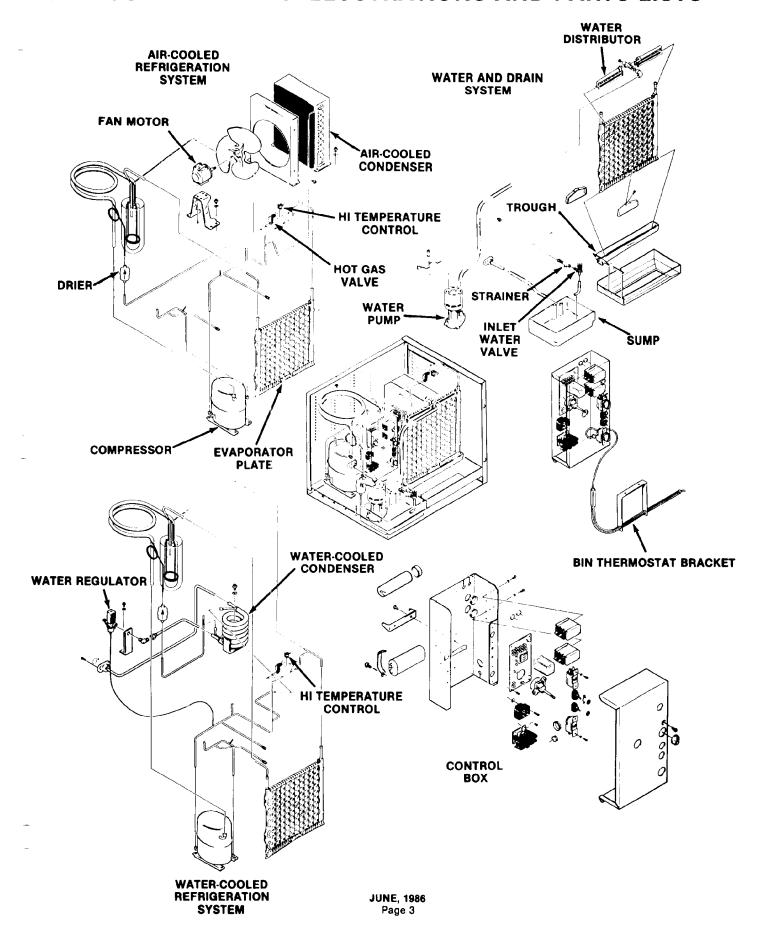
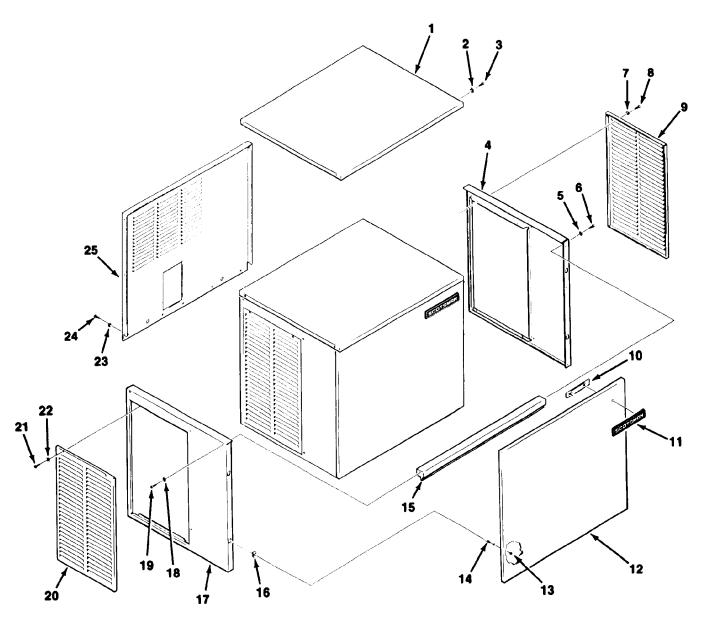
CM450 Parts List

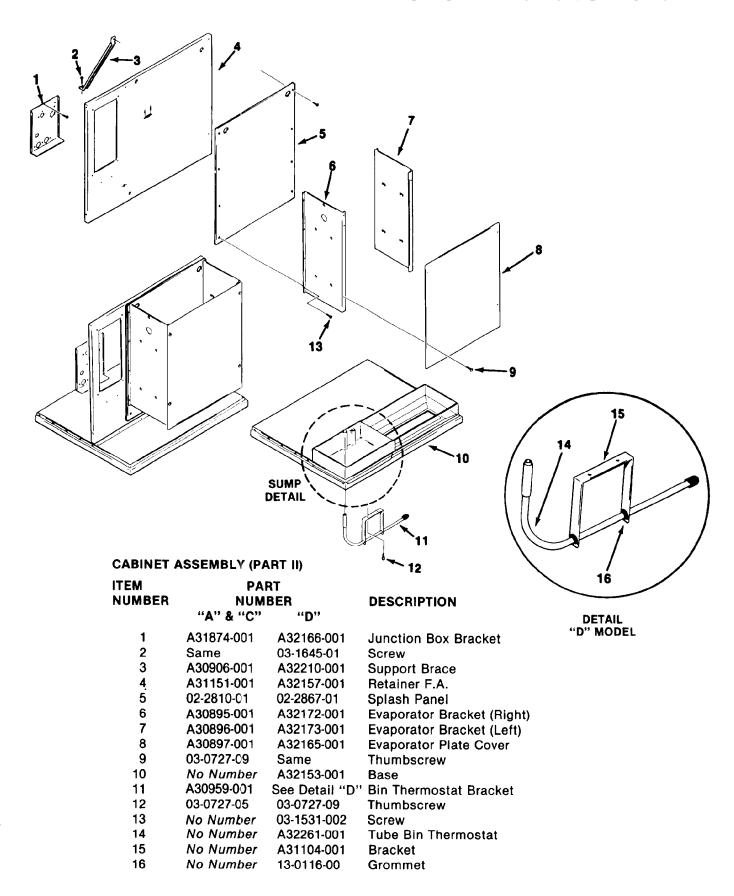
Table of Contents

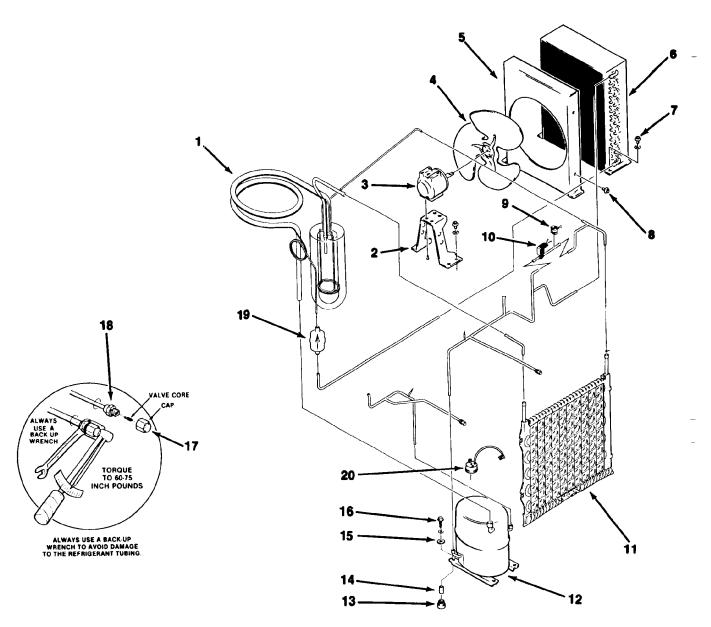
Cabinet Exterior
Cabinet Interior
Air Cooled Refrigeration
Water Cooled Refrigeration
Water System
Control Box
Wiring Diagrams





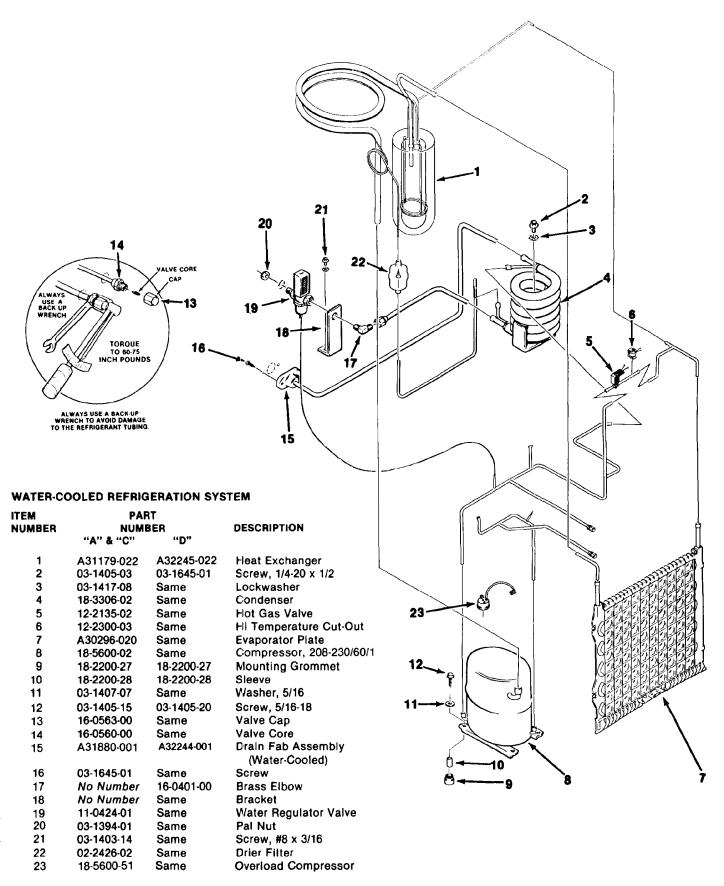
CABINET	ASSEMBLY (PA	ART I)					
IT EM Number	PART NUMBER "A" & "C" "D"		DESCRIPTION	ITEM NUMBER	PART NUMBER "A" & "C" "D"		DESCRIPTION
1 2 3 4	A31045-001 A31045-002 03-1417-03 03-1531-01 A31044-001 A31044-002	A32159-001 A32159-002 Same Same A32162-001 A32162-002	Top Panel, Enamel Top Panel, Stainless Steel Lockwasher Screw, #8-32 End Panel (Right), Enamel End Panel (Right), Stainless Steel	13 14 15 16 17	03-1406-04 15-0411-00 A31046-001 02-0836-00 A31043-001 A31043-002	Same Same A32169-001 Same A32163-001 A32163-002	Nut, #8-32 Strike Front Support Cabinet Catch End Panel (Left), Enamel End Panel (Left), Stainless Steel
5 6 7 8 9 10 11 12	03-1417-03 03-1531-01 03-1417-03 03-1404-12 A31242-001 A31242-002 03-0271-00 15-0711-00 A30899-001 A30899-002	Same Same Same A32161-001 A32161-002 Same Same A32160-001 A32160-002	Lockwasher Screw Lockwasher Screw, #8-32 Service Panel, Enamel Speec Nut Emblem Front Panel, Enamel Front Panel, Stainless Steel	18 19 20 21 22 23 24 25	03-1417-03 03-1531-01 A31242-001 A31242-002 03-1404-12 03-1412-03 03-1417-03 03-1531-01 A31048-001	Same Same A32161-001 A32161-002 Same Same Same Same A32202-001	Stamles Steel Lockwasher Screw Service Panel, Enamel Service Panel, Stainless Steel Screw, #8-32 Lockwasher Lockwasher Screw Back Panel, F.A

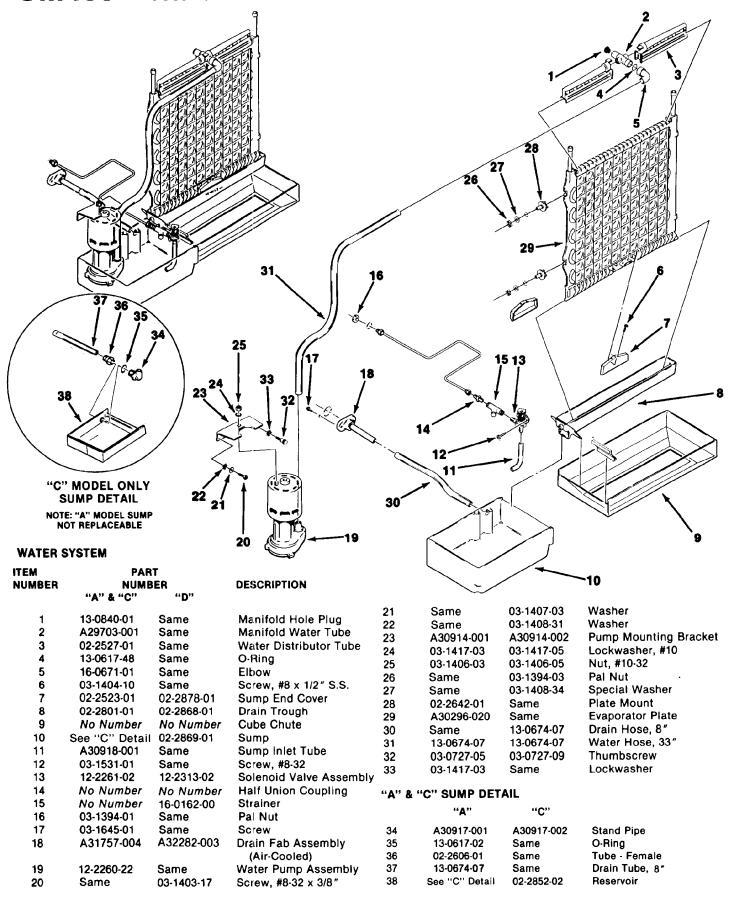


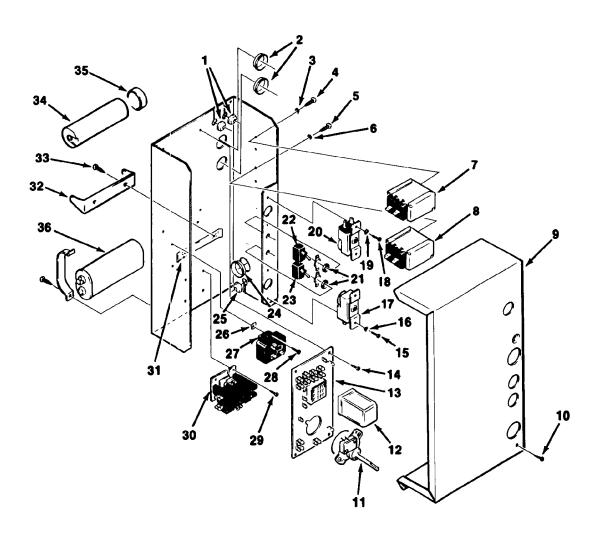


AIR-COOLED REFRIGERATION SYSTEM

ITEM NUMBER	PART Number			TEM Number	PART NUMBER		DESCRIPTION
	"A" & "C"	"D"			"A" & "C"	"D"	
1	A31179-022	A32245-022	Heat Exchanger	10 11	12-2135-02 A30296-020	Quilio	Hot Gas Solenoid & Co Evaporator Plate
2 3	18-3739-01 18-5105-02	Same Same	Motor Mount Fan Motor	12	18-5600-02	Same	Compressor, 208-230/ Mounting Grommet
4 5	18-3732-01 A23929-001	Same A32171-001	Fan Blade Shroud	13 14	18-2200-27 18-2200-28	Same Same	Sleeve Washer, 5/16
6 7	18-0398-01 03-1405-03	Same 03-1645-01	Condenser Screw, 1/4-20 x 1/2	15 16	03-1407-07 03-1405-15	Same 03-1405-20	Screw, 5/16-18 -
8 9	03-1404-29 12-2300-03	Same Same	Screw, #8-32 Hi Temperature Cut-ou	17 _{Jt} 18	16-0563-00 16-0560-00	Same Same	Valve Cap Valve Core
J			·	19 20	02-2426-02 18-5600-51	Same Same	Drier Filter Overload Compressor

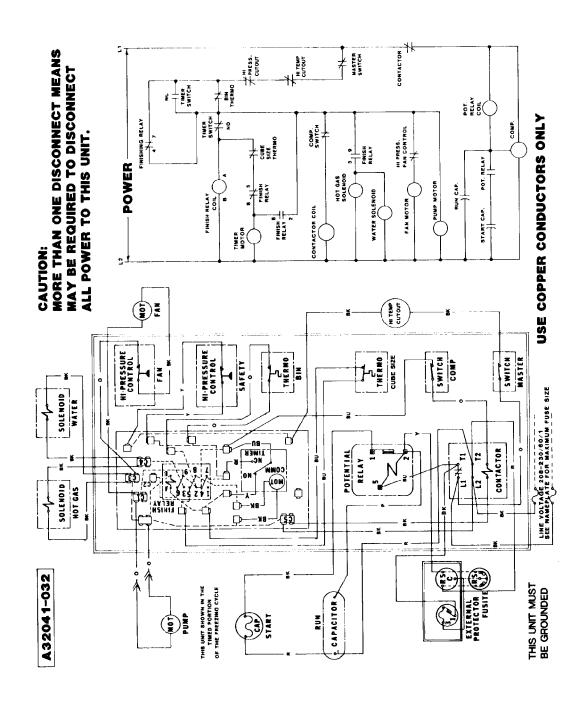






ITEM	PART Number		DECORIDATION	ITEM NUMBER	PART NUMBER		DESCRIPTION
NUMBER	"A" & "C"	"D"	DESCRIPTION	NUMBER	"A" & "C"	"D"	DEGCRIF HON
1 2 3 4 5 6 7	13-0557-00 12-1213-10 03-1417-18 03-1403-02 03-1403-02 03-1417-18 11-0426-01 11-0425-01 11-0410-02	Same Same Same Same Same Same Same Same	Grommet Snap Bushing Tooth Lockwasher (2) Screw, #6-32 (2) Screw, #6-32 (2) Tooth Lockwasher (2) Fan Pressure Control (Air-Cooled Only) High Pressure Control (Air-Cooled) High Pressure Control	17 18 19 20 21 22 23 24 25 26 27	11-0427-02 03-1403-05 03-1417-03 11-0428-01 03-1417-16 12-0426-01 12-0426-01 12-1213-17 13-0557-00 03-1423-01 18-1903-33	Same Same Same Same Same Same Same Same	Bin Thermostat Screw, #8-32 (2) Tooth Lockwasher Cube Size Control Tooth Lockwasher Switch SPST Switch SPST Snap Bushing Grommet Speed Nut (1) Potential Relay (208-230)
9 10 11 12 13 14 15	A30902-001 03-1531-01 12-1980-02 12-1879-03 12-1912-01 03-1403-02 03-1403-05 03-1417-03	A32168-001 Same Same Same Same Same Same Same	(Water-Cooled) Control Box Cover Screw Tirner Relay, 3PDT (208-230) Circuit Board Screw, #6-32 (5) Screw, #8-32 (2) Tooth Lockwasher	28 29 30 31 32 33 34 35	03-1403-02 03-1403-15 12-2048-02 03-1103-00 18-2200-39 03-1403-15 18-1901-45 18-2200-38 18-1902-45	Same Same Same Same Same Same Same Same	Screw, #6-32 (2) Screw, #8-32 Contactor (208-230/60/1) Twin Speed Nut (1) Start Capacitor Bracket Screw, #8-32 (2) Start Capacitor Start Capacitor Cap Run Capacitor

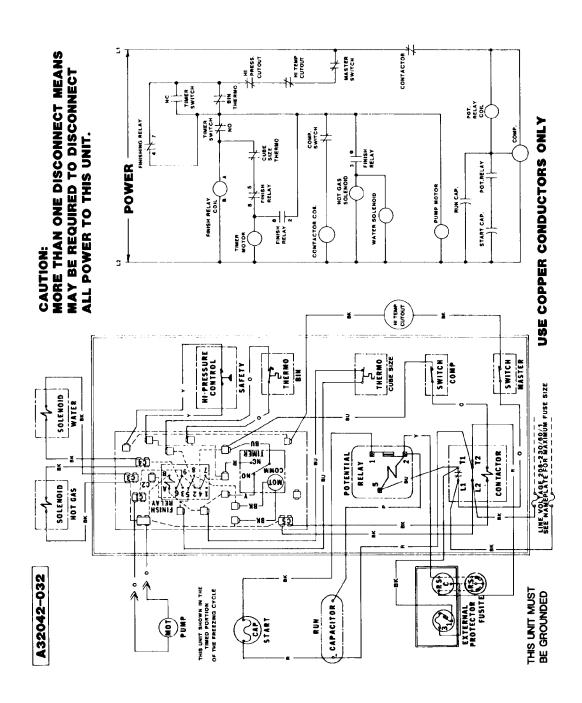
CM450C WIRING DIAGRAM



CM450AE-32C (208-230/60/1) Air-Cooled

Use of the High Temperature cut-out begins with Serial Number 877760-02G.

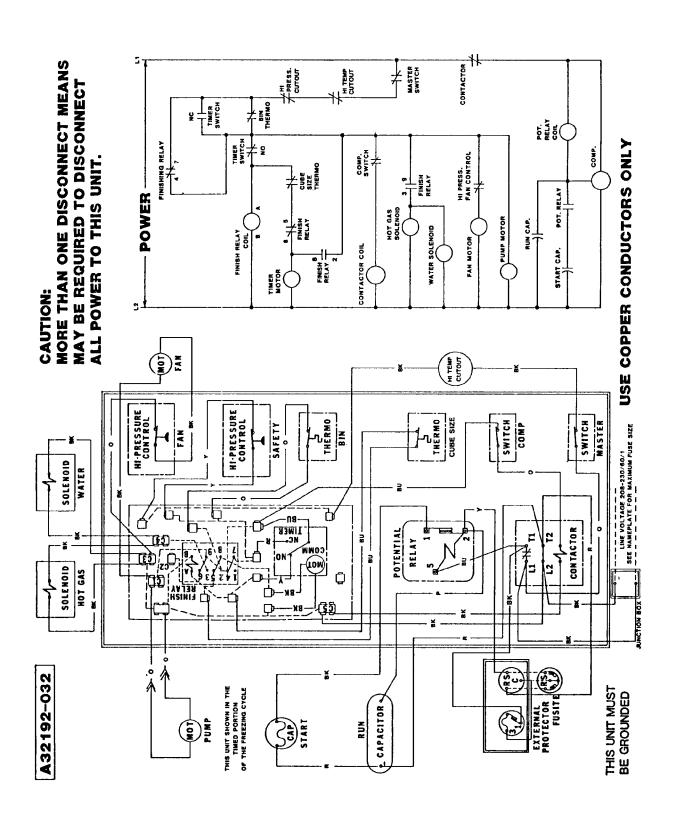
CM450C WIRING DIAGRAM



CM450WE-32C (208-230/60/1) Water-Cooled

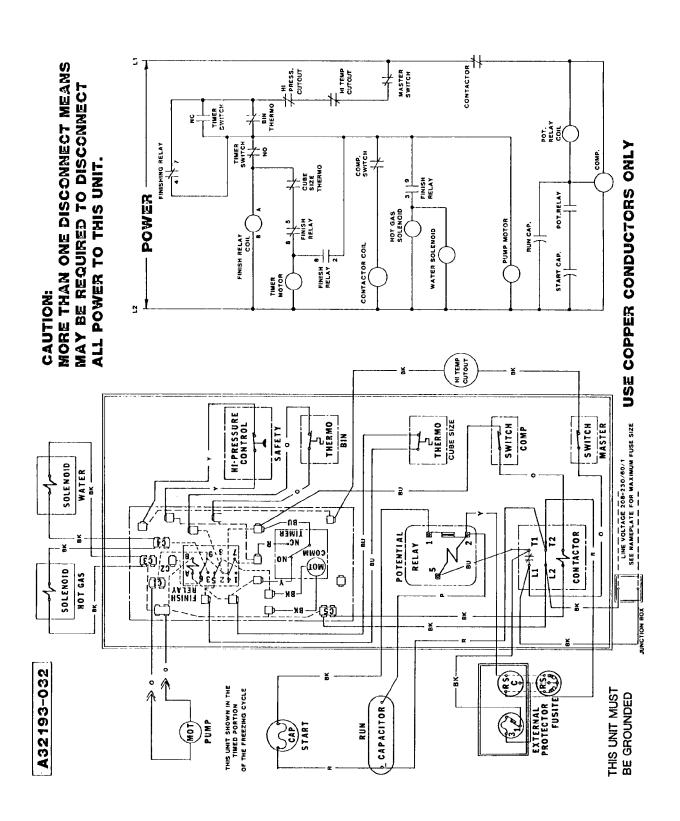
Use of the High Temperature cut-out begins with Serial Number 877760-02G.

CM450D WIRING DIAGRAM



Wiring Diagram CM450AE-32D (208-230/60/1)

CM450D WIRING DIAGRAM



Wiring Diagram CM450WE-32D (208-230/60/1)