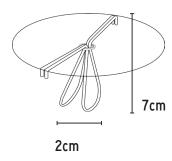


Candle Clip Fitting







11.5cm

RAFFIA SCALLOP CANDLE SHADE

PRODUCT DESCRIPTION

A timeless classic, our Cane Candle Shade sits perfectly atop a wall-mounted light or on a table lamp.

COMPOSITION & CARE

Raffia, with a cotton trim. Lined with cream cotton to create a diffused light. Available in trim colours: Black, Red and Cream.

DIMENSIONS

Base: 12.7cm Height: 11.5cm Top: 7.6cm Slope: 11.7cm

CANDLE CLIP FITTING

Suitable for UK/EU/US bases. Suitable for wall light fittings.

FITTING YOUR SHADE

Bulb: Candle LED bulb, maximum 40W.

These candle clip fittings come attached to your candle shade, and will simply slot onto your candle bulb from above.

Dimensions of candle clip:

Height: 7cm Width: 2cm