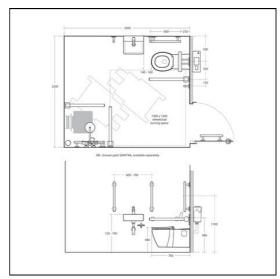
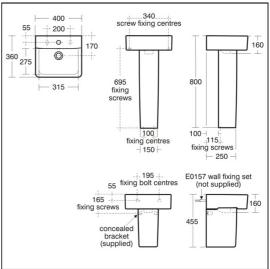
## Concept Freedom Ensuite Bathroom Pack with 40cm Basin & Extended Wall Hung WC - Individual Items

#### **ILLUSTRATED S6404** Concept Freedom ensuite bathroom pack with 40cm basin & extended wall hung WC E8197 Concept Freedom wall hung elongated rimless WC pan Support bracket for wall mounted WC raised height with S9139 E8226 Concept Freedom seat no cover for elongated pan S6362 Contemporary 21 hinged support rail, 80cm Doc M Compliant S6484 Contour 21 Contemporary grab rail 60cm long **S6637** Multi-System back support, white, complete with cushion E8031 Concept Cube 40cm handrinse washbasin, 1 taphole with overflow B9918 Concept Blue washbasin mixer 1 hole A5900 TMV Thermostatic mixing valve 15mm E0079 Trap 1¼" Contemporary metal bottle, 75mm seal S8803 Waste 1¼" Click plug waste, 80mm slotted tail **S6486** Contour 21 Contemporary grab rail 45cm long **S3636** Conceala 2 cistern delay fill 4.5/3 or 4/2.6 litre dual flush valve bottom supply and internal overflow, alternative height plastic flushbends, no flushplate E4465 Karisma flush plate dual flush, branded for Conceala 2 cisterns, chrome S4302 Contour 21 flushpipe constructed, necessary for installation E0157 Wall fixing set

### **ILLUSTRATED PRODUCT DETAILS**

Sizes		Finishes	
E8031	w:400 x d:360	S6404	Chrome (AA)
Weights			
E8197	33.00 KG	E8197	White (01)
S9139	4.28 KG		
E8226	1.40 KG	S9139	Neutral / No Finish
S6362	3.00 KG		(67)
S6484	4.26 KG	E8226	White (01)
S6637	3.63 KG		
E8031	10.08 KG	S6362	Chrome finish (AA)
B9918	1.52 KG		
A5900	0.60 KG	S6484	Chrome finish (AA)
E0079	1.45 KG		Girionic innon (i u i)
S8803	1.00 KG	S6637	White (AC)
S6486	3.20 KG	30037	Willie (AC)
S3636	3.00 KG	F0024	\\\\\\\\\\\\\\\\\\\\\\\\\\\\\\\\\\\\\\
E4465	0.50 KG	E8031	White (01)
S4302	0.39 KG		
E0157	0.16 KG	B9918	Chrome (AA)
Materials			
S6404	Chrome Plated Metal &	A5900	Chrome (AA)
	Vitreous China		
E8197	Vitreous China	E0079	Chrome (AA)
S9139	Metal		





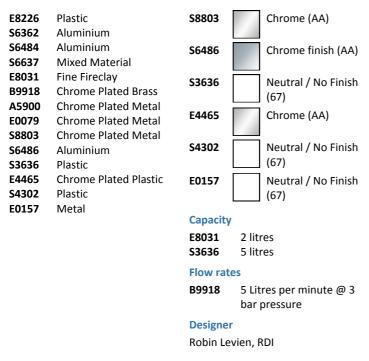




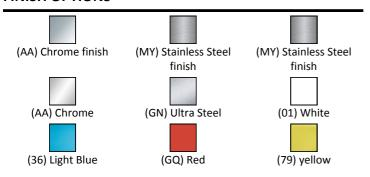




# Concept Freedom Ensuite Bathroom Pack with 40cm Basin & Extended Wall Hung WC - Individual Items



### **FINISH OPTIONS**



### **Special Notes**

Supplied with layout drawings, detailing the fixing postions necessary for DOC M compliance

