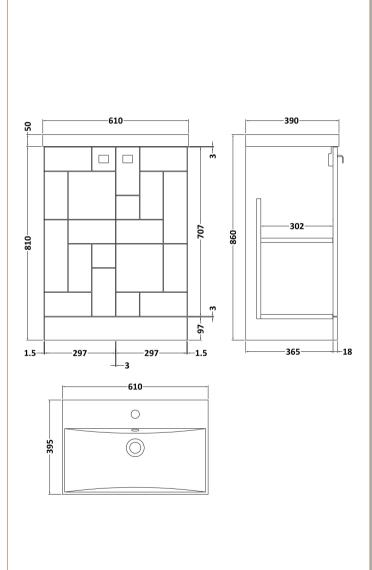
TECHNICAL DATA SHEET

ROXOR

Sales Code: BLO306D Description: 600 F/S 2-Door Unit & Basin 3



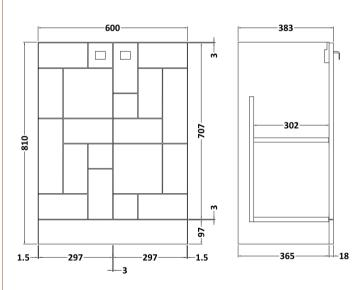


Packaging Details

Barcode: 5056211891994

Sales Code: MOF326A Description: 600 F/S 2-Door Unit

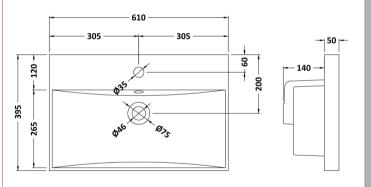




Product Dimensions			
Height (mm):		810	
Width (mm):		600	
Depth (mm):		383	
Nett Weight (kg):		24.7	
Packaging Dimensions			
Height (mm):		830	
Width (mm):		620	
Depth (mm):		405	
Gross Weight (kg):		25.2	
Packaging Data			
Box Colour:		Brown Cardboard Bo)X
Box Oty:		1	
Label Size:		100 x 50	
Label Colour:		White Label	
Label Oty:		2	
Outer Box Dimensions (If A	Appli	icable)	
Height (mm):	-1717-		
Width (mm):			
Depth (mm):			
Gross Weight (kg):			
Barcode:		5056211891833	
Product Details			
Country of Origin:		China	
Fitting Instruction:		No	
	FSC:	Yes C	CE: N/A
Colour:		Satin Blue	,
Construction Method:		Cam & Wood Dowel	
Construction Type:		Rigid	
Cabinet Finish:		MFC Painted Matt	
Fascia Finish:		Mdf Painted Matt	
Cabinet Thickness (mm):		18	
Fascia Thickness (mm):		18	
Drawer Included:		No	
Drawer Type:		Not Applicable	
No of Shelves:		1	
Hinge Type:		95 Degree Clip-On So	oft Close
Hinge Included:		Yes, Supplied	
Adjustable Legs:		No, Not Required	
Fixings Included:		Yes	
Handle Style:		Modern	
Handle Included:		Yes, Supplied	
Waste Shroud:		No	
Handle Type:		Drop	

Sales Code: NVM033 Description: 600 Thin Edged Basin 1Th





Product Dime	nsions			
Height (mm):	170			
Width (mm):	610			
Depth (mm):	395			
Nett Weight (kg)				
Packaging Dir				
Height (mm):	190			
Width (mm):	630			
Depth (mm):	415			
Gross Weight (kg				
Packaging Da	·			
Box Colour:		ardboard Box - Printed		
Box Oty:		1		
Label Size:	100 x 5			
Label Colour:	White Lal			
Label Oty:	2			
	nensions (If Applicable)			
Height (mm):	nensions (1111ppneusie)			
Width (mm):				
Depth (mm):				
Gross Weight (kg	z):			
Barcode:	5056211853428			
Product Detai	ls			
Country of Origin	n: China			
Fitting Instructio				
Certification:	CE: No WRAS: N	I/A WRAS No: N/A		
Product Material	: Vitreous (China		
Fixing Supplied:	No	No		
Tixing Supplied.				
Pans/Bidets:	Trap Style: Not Applicable	Includes Seat: Not Applicable		
Seats:	Seat Type: Not Applicable	Material: Not Applicable		
scats.	Function: Not Applicable	Hinge Type: Not Applicable		
	Hinge Material: Not Applicable Hinge I ype. Not Applicable			
	Timge material. Not Applicat	nc .		
Cisterns: Operating Type: Not Applicable Fittings: Not Applica				
Cisterns:	erns: Operating Type: Not Applicable Fittings: Not Applicable Lever Type: Not Applicable			
	Level Type. Not Applicable			
Basins:	Tap Hole: One Taphole	Chain Stay Hole: No		
	Template: Not Required	Waste Type Reg: Slotted		
	Overflow Inc: Yes	Overflow Cover: Yes		
	Inner Bowl Depth (mm): 125mm			