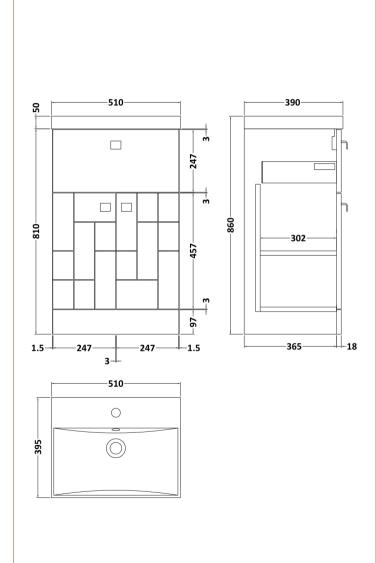
TECHNICAL DATA SHEET

ROXOR

Sales Code: BLO304D Description: 500 F/S 2-Door/Drawer Unit & Basin 3



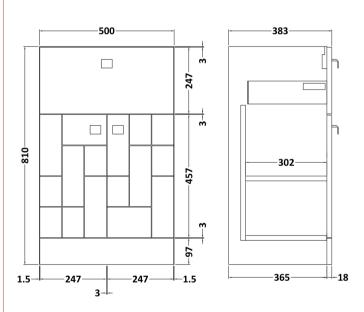


Packaging Details

Barcode: 5056211891932

Sales Code: MOF304A Description: 500 F/S 2-Door/Drawer Unit

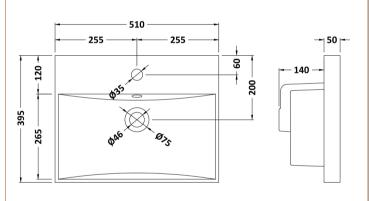




Height (mm):	810
Width (mm):	500
Depth (mm):	383
Nett Weight (kg):	22
Packaging Dimensions	
Height (mm):	830
Width (mm):	520
Depth (mm):	405
Gross Weight (kg):	22.5
Packaging Data	
Box Colour:	Brown Cardboard Box
Box Qty:	1
Label Size:	100 x 50
Label Colour:	White Label
Label Qty:	2
Outer Box Dimensions (I	f Applicable)
Height (mm):	
Width (mm):	
Depth (mm):	
Gross Weight (kg):	
Barcode:	5056211891772
Product Details	
Country of Origin:	China
Fitting Instruction:	No
Certification:	FSC: Yes CE: N/A
Colour:	Satin Blue
Construction Method:	Cam & Wood Dowel
Construction Type:	Rigid
Cabinet Finish:	MFC Painted Matt
Fascia Finish:	Mdf Painted Matt
Cabinet Thickness (mm):	18
Fascia Thickness (mm):	18
Drawer Included:	Yes
Drawer Type:	80mm High Metal S/C Inc Galler
No of Shelves:	1
Hinge Type:	95 Degree Clip-On Soft Close
Hinge Included:	Yes, Supplied
Adjustable Legs:	No, Not Required
Fixings Included:	Yes
Handle Style:	Modern
Handle Included:	Yes, Supplied
Waste Shroud:	No -
Handle Type:	Drop

Sales Code: NVM032 Description: 500 Thin Edged Basin 1Th





Product Dime	ncione
	170
Height (mm): Width (mm):	510
Depth (mm):	395
Nett Weight (kg)	
Packaging Dir	
Height (mm):	190
Width (mm):	530
Depth (mm):	415
Gross Weight (kg	
Packaging Dat	
Box Colour:	Brown Cardboard Box - Printed
Box Qty:	1
Label Size:	100 x 50
Label Colour:	White Label
Label Qty:	2
	nensions (If Applicable)
Height (mm):	
Width (mm):	
Depth (mm):	
Gross Weight (kg	
Barcode:	5056211853411
Product Detai	ls
Country of Origin	n: China
Fitting Instruction	n: No
Certification:	CE: No WRAS: N/A WRAS No: N/A
Product Material:	: Vitreous China
Fixing Supplied:	No
Pans/Bidets:	Trap Style: Not Applicable Includes Seat: Not Applicable
Seats:	Seat Type: Not Applicable Material: Not Applicable
	Function: Not Applicable Hinge Type: Not Applicable
	Hinge Material: Not Applicable
Cisterns:	Operating Type: Not Applicable Fittings: Not Applicable
Cisterns.	Lever Type: Not Applicable
	Level Type. Not/Applicable
Basins:	Tap Hole: One Taphole Chain Stay Hole: No
	Template: Not Required Waste Type Req: Slotted
	Overflow Inc: Yes Overflow Cover: Yes
	Inner Bowl Depth (mm): 125mm