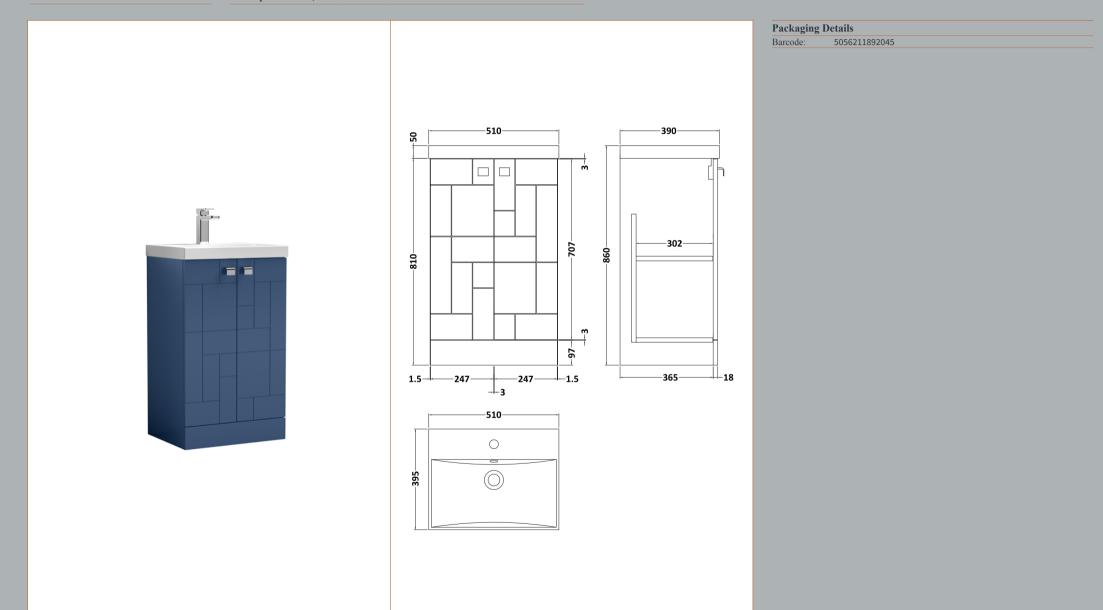
TECHNICAL DATA SHEET



Sales Code: BLO303D

Description: 500 F/S 2-Door Unit & Basin 3

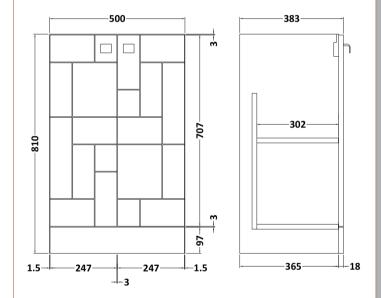


ROXOR

Sales Code: MOF324A

Description: 500 F/S 2-Door Unit





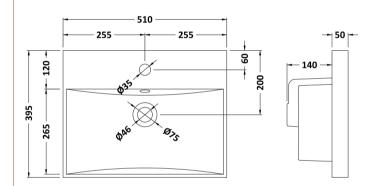
Product Dimensions			
Height (mm):		810	
Width (mm):		500	
Depth (mm):		383	
Nett Weight (kg):		20.5	
Packaging Dimensions			
Height (mm):		830	
Width (mm):		520	
Depth (mm):		405	
Gross Weight (kg):		21	
Packaging Data			
Box Colour:		Brown Cardboard Box	
Box Qty:		1	
Label Size:		100 x 50	
Label Colour:		White Label	
Label Qty:		2	
Outer Box Dimensions (I	f Appli	icable)	
Height (mm):			
Width (mm):			
Depth (mm):			
Gross Weight (kg):			
Barcode:		5056211891741	
Product Details			
Country of Origin:		China	
Fitting Instruction:		No	
Certification:	FSC:	Yes	CE: N/A
Colour:		Satin Blue	
Construction Method:		Cam & Wood Dowel	
Construction Type:		Rigid	
Cabinet Finish:		MFC Painted Matt	
Fascia Finish:		Mdf Painted Matt	
Cabinet Thickness (mm):		18	
Fascia Thickness (mm):		18	
Drawer Included:		No	
Drawer Type:		Not Applicable	
No of Shelves:		1	
Hinge Type:		95 Degree Clip-On Soft Close	
Hinge Included:		Yes, Supplied	
Adjustable Legs:		No, Not Required	
Fixings Included:		Yes	
Handle Style:		Modern	
Handle Included:		Yes, Supplied	
Waste Shroud:		No	
Handle Type:		Drop	

ROXOR

Sales Code: NVM032

Description: 500 Thin Edged Basin 1Th





Product Dime	nsions		
Height (mm):	170		
Width (mm):	510		
Depth (mm):	395		
Nett Weight (kg):	9.5		
Packaging Din	nensions		
Height (mm):	190		
Width (mm):	530		
Depth (mm):	415		
Gross Weight (kg): 10		
Packaging Dat	a		
Box Colour:	Brown	Cardboard Box - Printed	
Box Qty:	1		
Label Size:	100 X	50	
Label Colour:	White L	abel	
Label Qty:	2	2	
Outer Box Din	nensions (If Applicable)		
Height (mm):			
Width (mm):			
Depth (mm):			
Gross Weight (kg):		
Barcode:	505621	1853411	
Product Detail	s		
Country of Origir	n: China		
Fitting Instruction	n: No		
Certification:	CE: No WRAS:	N/A WRAS No: N/A	
Product Material:	Vitreou	s China	
Fixing Supplied:	No		
Pans/Bidets:	Trap Style: Not Applicable	Includes Seat: Not Applicable	
Seats:	Seat Type: Not Applicable	Material: Not Applicable	
	Function: Not Applicable	Hinge Type: Not Applicable	
	Hinge Material: Not Applic	able	
Cisterns:	Operating Type: Not Appli	cable Fittings: Not Applicable	
	Lever Type: Not Applicabl	e	
Basins:	Tap Hole: One Taphole	Chain Stay Hole: No	
	Template: Not Required	Waste Type Req: Slotted	
	Overflow Inc: Yes	Overflow Cover: Yes	
	01011010 110. 105	Overnow Cover. Tes	