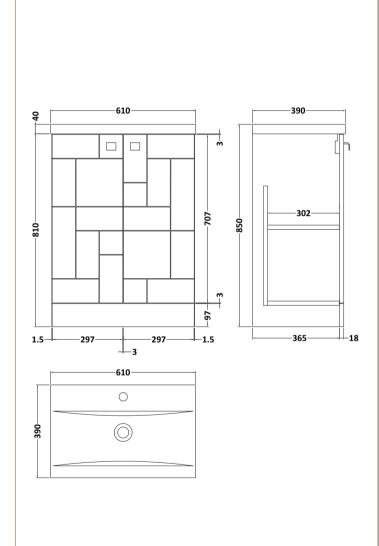
TECHNICAL DATA SHEET

ROXOR

Sales Code: BLO206A Description: 600 F/S 2-Door Unit & Basin 1



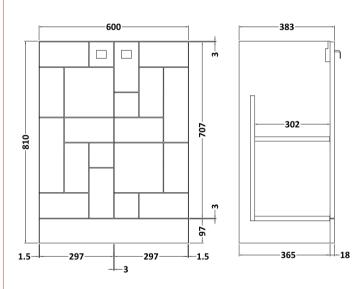


kagin	

Barcode: 5056211890997

Sales Code: MOF226A Description: 600 F/S 2-Door Unit

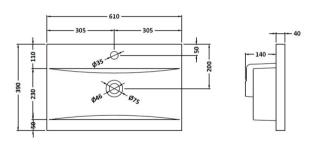




Product Dimensions				
Height (mm):		810		
Width (mm):		600		
Depth (mm):		383		
Nett Weight (kg):		24.7		
Packaging Dimensions				
Height (mm):		830		
Width (mm):		620		
Depth (mm):		405		
Gross Weight (kg):		25.2		
Packaging Data				
Box Colour:		Brown Cardboard B	Sox	
Box Qty:		1		
Label Size:		100 x 50		
Label Colour:		White Label		
Label Qty:		2		
Outer Box Dimensions (If Ap	pli	icable)		
Height (mm):				
Width (mm):				
Depth (mm):				
Gross Weight (kg):				
Barcode:		5056211891826		
Product Details				
Country of Origin:		China		
Fitting Instruction:		No		
Certification: FS	SC:	Yes	CE: N/A	
Colour:		Satin Grey		
Construction Method:		Cam & Wood Dowel		
Construction Type:		Rigid		
Cabinet Finish:		MFC Painted Matt		
Fascia Finish:		Mdf Painted Matt		
Cabinet Thickness (mm):		18		
Fascia Thickness (mm):		18		
Drawer Included:		No		
Drawer Type:		Not Applicable		
No of Shelves:		1		
Hinge Type:		95 Degree Clip-On S	oft Close	
Hinge Included:		Yes, Supplied		
Adjustable Legs:		No, Not Required		
Fixings Included:		Yes		
Handle Style:		Modern		
Handle Included:		Yes, Supplied		
Waste Shroud:		No		
Handle Type:		Drop		

Sales Code: NVM013 Description: 600 Mid-Edged Basin 1 Th





Product Dime	ısions		
Height (mm):		180	
Width (mm):		610	
Depth (mm):		390	
Nett Weight (kg):		11	
Packaging Din	nensions		
Height (mm):		200	
Width (mm):		410	
Depth (mm):		630	
Gross Weight (kg):	11	
Packaging Dat	a		
Box Colour:		Brown Car	dboard Box - Printed
Box Qty:		1	
Label Size:		100 x 50	
Label Colour:	White Label		
Label Qty:		2	
Outer Box Din	nensions (If Ap	plicable)	
Height (mm):	•		
Width (mm):			
Depth (mm):			
Gross Weight (kg):		
Barcode:		505536904	3415
Product Detail	s		
Country of Origin	1:	China	
Fitting Instruction	1:	No	
Certification:	CE: No	WRAS: N/A	A WRAS No: N/A
Product Material:		Vitreous Ch	nina
Fixing Supplied:		No	
Pans/Bidets:	Trap Style: Not	Annlicable	Includes Seat: Not Applicabl
1 ans/ Diaces.	Trap Style. Not	rippiicabic	merades seat. Not Applicable
Seats:	Seat Type: Not.	Annlicable	Material: Not Applicable
		Applicable	Hinge Type: Not Applicable
	Hinge Material:		
	Timge Material.	NOT Applicable	=
Cisterns:	Operating Type:	Not Applicable	le Fittings: Not Applicable
Cisterns.	Lever Type: No		Tittings. Not Applicable
	Level Type. No	гирисавіе	
Basins:	Tap Hole: One	Taphole	Chain Stay Hole: No
	Template: Not F		Waste Type Reg: Slotted
	Overflow Inc: Ye		Overflow Cover: Yes
	Inner Bowl Dept		