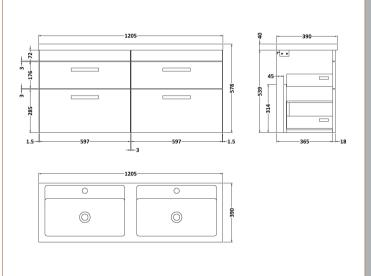
TECHNICAL DATA SHEET

ROXOR

Sales Code: ATH078C Description: 1200 Wh 4-Drawer Vanity & Double Basin



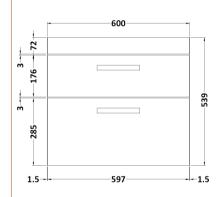


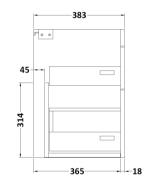
Packaging Details

Barcode: 5056211815426

Sales Code: MOC393 Description: 600 Wall Hung 2-Drawer Basin Unit







Handle Type:

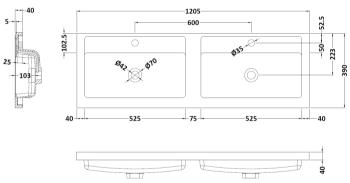
Product Dimensions			
Height (mm):		538	
Width (mm):		600	
Depth (mm):		383	
Nett Weight (kg):		20.5	
Packaging Dimensions			
Height (mm):		560	
Width (mm):		620	
Depth (mm):		405	
Gross Weight (kg):		21	
Packaging Data			
Box Colour:		Brown Cardboard Box	ζ
Box Qty:		1	
Label Size:		100 x 50	
Label Colour:		White Label	
Label Qty:		2	
Outer Box Dimensions (If A	Appl	icable)	
Height (mm):			
Width (mm):			
Depth (mm):			
Gross Weight (kg):			
Barcode:		5055275870006	
Product Details			
Country of Origin:		China	
Fitting Instruction:		No	
Certification:	FSC:	Yes Cl	E: N/A
Colour:		Gloss Grey	
Construction Method:		Cam & Wood Dowel	
Construction Type:		Rigid	
Cabinet Finish:		MFC Painted Gloss	
Fascia Finish:		Mdf Painted Gloss	
Cabinet Thickness (mm):		16	
Fascia Thickness (mm):		18	
Drawer Included:		Yes	
Drawer Type:		80mm High Metal Sof	tclose
No of Shelves:		0	
Hinge Type:		Not Applicable	
Hinge Included:		Not Applicable	
Adjustable Legs:		No, Not Required	
Fixings Included:		Yes	
Handle Style:		Contemporary	
Handle Included:		Yes, Supplied	
Waste Shroud:		Yes	

Strap

ROXOR

Sales Code: PMB424 Description: Double Polymarble Basin 1205 X 390





Product Dimens	ions
Height (mm):	390
Width (mm):	1205
Depth (mm):	157
Nett Weight (kg):	18.12
Packaging Dime	ensions
Height (mm):	100
Width (mm):	1205
Depth (mm):	400
Gross Weight (kg):	18.12
Packaging Data	
Box Colour:	Brown Cardboard Box - Printed
Box Qty:	1
Label Size:	100 x 50
Label Colour:	White Label
Label Qty:	2
Outer Box Dime	ensions (If Applicable)
Height (mm):	
Width (mm):	
Depth (mm):	
Gross Weight (kg):	
Barcode:	5056211815136
Product Details	
Country of Origin:	China
Fitting Instruction:	No
Certification:	CE: No WRAS: N/A WRAS No: N/A
Product Material:	Polymarble
Fixing Supplied:	No
Pans/Bidets:	Frap Style: Not Applicable Includes Seat: Not Applicable
Seats: S	eat Type: Not Applicable Material: Not Applicable
	unction: Not Applicable Hinge Type: Not Applicable
	linge Material: Not Applicable
Cisterns:	Operating Type: Not Applicable Fittings: Not Applicable
	ever Type: Not Applicable
1	ever Type. Not Applicable
Basins: T	ap Hole: Two Tapholes Chain Stay Hole: No
T	emplate: Not Required Waste Type Req: Slotted
C	Overflow Inc: Yes Overflow Cover: Yes
Iı	nner Bowl Depth (mm):