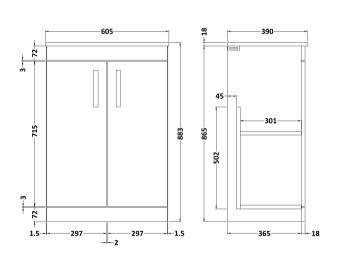
## TECHNICAL DATA SHEET

## ROXOR

Sales Code: ATH028W Description: 600 Fs 2-Door Vanity & Worktop



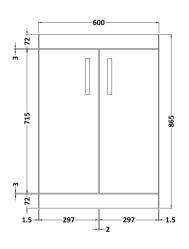


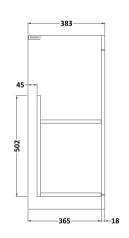
## **Packaging Details**

Barcode: 5056211801542

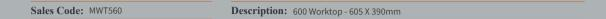
Sales Code: MOC503 **Description:** 600 Floor Standing 2-Door Basin Unit

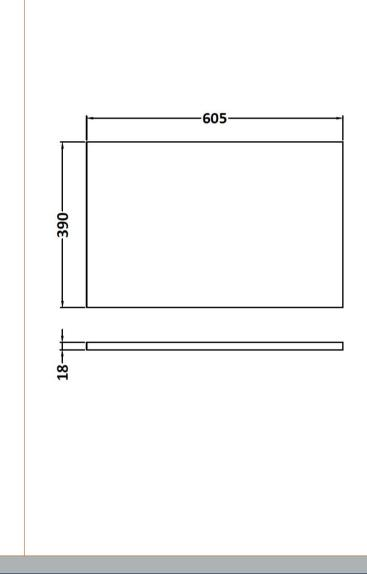






Product Dimensions			
Height (mm):		865	
Width (mm):		600	
Depth (mm):		383	
Nett Weight (kg):		23.5	
Packaging Dimensions			
Height (mm):		405	
Width (mm):		620	
Depth (mm):		885	
Gross Weight (kg):		23.5	
Packaging Data			
Box Colour:		Brown Cardboard E	Вох
Box Qty:		1	
Label Size:		100 x 50	
Label Colour:		White Label	
Label Qty:		2	
Outer Box Dimensions (If A	Appl	icable)	
Height (mm):	**		
Width (mm):			
Depth (mm):			
Gross Weight (kg):			
Barcode:		5055275880449	
Product Details			
Country of Origin:		United Kingdom	
Fitting Instruction:		No	
Certification:	FSC:	Yes	CE: N/A
Colour:		Stone Grey	
Construction Method:		Cam & Wood Dowel	
Construction Type:		Rigid	
Cabinet Finish:		MFC Smooth Matt	
Fascia Finish:		MFC Smooth Matt	
Cabinet Thickness (mm):		18	
Fascia Thickness (mm):		18	
Drawer Included:		No	
Drawer Type:		Not Applicable	
No of Shelves:		1	
Hinge Type:		95 Degree Clip-On S	Soft Close
Hinge Included:		Yes, Supplied	
Adjustable Legs:		No, Not Required	
Fixings Included:		Yes	
Handle Style:		Contemporary	
Handle Included:		Yes, Supplied	
Waste Shroud:		No	
Handle Type:		D-Shape	





<b>Product Dimensions</b>			
Height (mm):		18	
Width (mm):		605	
Depth (mm):		390	
Nett Weight (kg):		2.4	
Packaging Dimensions			
Height (mm):		25	
Width (mm):		625	
Depth (mm):		410	
Gross Weight (kg):		2.5	
Packaging Data			
Box Colour:		Brown Cardboard Box	
Box Qty:		1	
Label Size:		50 x 100	
Label Colour:		White Label	
Label Oty:		1	
Outer Box Dimensions (I	f Appl	icable)	
Height (mm):			
Width (mm):			
Depth (mm):			
Gross Weight (kg):			
Barcode:		5055275897850	
Product Details			
Country of Origin:		United Kingdom	
Fitting Instruction:		No	
Certification:	FSC:	Yes CE:	
Colour:		Stone Grey	
Construction Method:		Not Applicable	
Construction Type:		Not Applicable	
Cabinet Finish:		Not Applicable	
Fascia Finish:		MFC Smooth Matt	
Cabinet Thickness (mm):			
Fascia Thickness (mm):		18	
Drawer Included:		Not Applicable	
Drawer Type:		Not Applicable	
No of Shelves:		Not Applicable	
Hinge Type:		Not Applicable	
Hinge Included:		Not Applicable	
Adjustable Legs:		Not Applicable	
Fixings Included:		Yes	
Handle Style:		Not Applicable	
Handle Included:		Not Applicable	
Waste Shroud:		Not Applicable	
Handle Type:		Not Applicable	