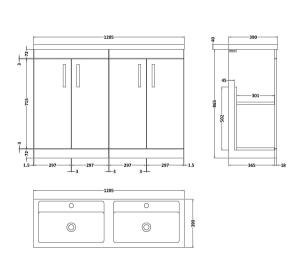
## TECHNICAL DATA SHEET

## ROXOR

Sales Code: ATH027C Description: 1200 Fs 4-Door Vanity & Double Basin



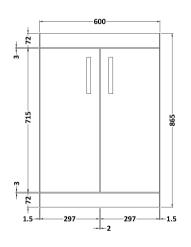


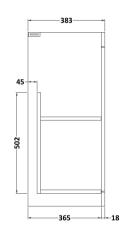
## **Packaging Details**

Barcode: 5056211815198

Sales Code: MOE103 **Description:** 600 Floor Standing 2-Door Basin Unit





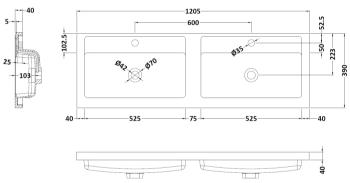


<b>Product Dimensions</b>	
Height (mm):	865
Width (mm):	600
Depth (mm):	383
Nett Weight (kg):	21
Packaging Dimensions	
Height (mm):	405
Width (mm):	620
Depth (mm):	885
Gross Weight (kg):	21.5
Packaging Data	
Box Colour:	Brown Cardboard Box - Printed
Box Qty:	0
Label Size:	0 x 0
Label Colour:	White Label
Label Qty:	2
Outer Box Dimensions (If App	plicable)
Height (mm):	
Width (mm):	
Depth (mm):	
Gross Weight (kg):	
Barcode:	5055275880623
Product Details	
Country of Origin:	China
Fitting Instruction:	No
Certification: FSG	C: Yes
Colour:	Gloss White
Construction Method:	Cam & Wood Dowel
Construction Type:	Rigid
Cabinet Finish:	MFC Painted Gloss
Fascia Finish:	Mdf Painted Gloss
Cabinet Thickness (mm):	16
Fascia Thickness (mm):	18
Drawer Included:	No
Drawer Type:	Not Applicable
No of Shelves:	1
Hinge Type:	95 Degree Clip-On Soft Close
Hinge Included:	Yes, Supplied
Adjustable Legs:	No, Not Required
Fixings Included:	Yes
Handle Style:	Contemporary
Handle Included:	Yes, Supplied
Waste Shroud:	No
Handle Type:	D-Shape

## ROXOR

Sales Code: PMB424 Description: Double Polymarble Basin 1205 X 390





<b>Product Dimens</b>	ions	
Height (mm):	390	
Width (mm):	1205	
Depth (mm):	157	
Nett Weight (kg):	18.12	
Packaging Dime	ensions	
Height (mm):	100	
Width (mm):	1205	
Depth (mm):	400	
Gross Weight (kg):	18.12	
Packaging Data		
Box Colour:	Brown Cardboard Box - Printed	
Box Qty:	1	
Label Size:	100 x 50	
Label Colour:	White Label	
Label Qty:	2	
Outer Box Dime	ensions (If Applicable)	
Height (mm):		
Width (mm):		
Depth (mm):		
Gross Weight (kg):		
Barcode:	5056211815136	
<b>Product Details</b>		
Country of Origin:	China	
Fitting Instruction:	No	
Certification:	CE: No WRAS: N/A WRAS No: N/A	
Product Material:	Polymarble	
Fixing Supplied:	No	
Pans/Bidets:	Frap Style: Not Applicable Includes Seat: Not Applicable	
Seats: S	eat Type: Not Applicable Material: Not Applicable	
	unction: Not Applicable Hinge Type: Not Applicable	
	linge Material: Not Applicable	
Cisterns:	Operating Type: Not Applicable Fittings: Not Applicable	
	Lever Type: Not Applicable  Lever Type: Not Applicable	
1	ever Type. Not Applicable	
Basins: T	ap Hole: Two Tapholes Chain Stay Hole: No	
Т	emplate: Not Required Waste Type Req: Slotted	
C	Overflow Inc: Yes Overflow Cover: Yes	
Iı	nner Bowl Depth (mm):	