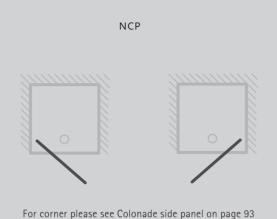
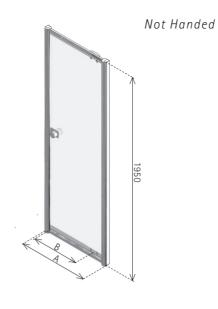
90 COLONADE PIVOT RECESS



P





DIMENSIONS (MM)

MODEL	А	В	PRICE (EX. VAT)
NCP7000 (PIVOT)	665-705	450	£744.00
NCP7600 (PIVOT)	725-765	510	£758.00
NCP8000 (PIVOT)	765-805	550	£765.00
NCP9000 (PIVOT)	865-905	650	£815.00
NCP1000 (PIVOT)	965-1005	750	£840.00

For corner please see Colonade side panel on page 93

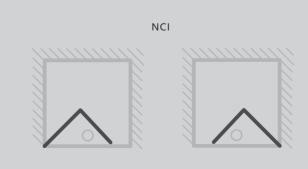
DIMENSIONS (MM) 405 405 465 465 615 615 805 NSS1700DT (DOOR+TRAY) 1665-1705 900 850 805

MODEL	А	В	С	
NSS1050D (DOOR)	1010-1040	-	-	4
NSS1050DT (DOOR+TRAY)	1010-1040	796	525	4
NSS1200D (DOOR)	1165-1205	-	-	4
NSS1200DT (DOOR+TRAY)	1165-1205	796	600	4
NSS1500D (DOOR)	1465-1505	-	-	
NSS1500DT (DOOR+TRAY)	1465-1505	900	748	(
NSS1700D (DOOR)	1665-1705	-	-	1

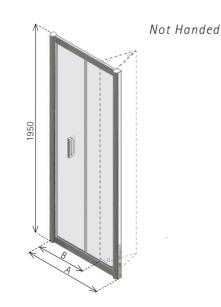
For corner please see Colonade side panel on page 93

COLONADE INFOLD RECESS





For corner please see Colonade side panel on page 93

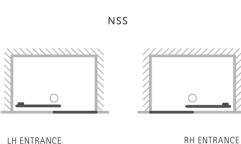


DIMENSIONS (MM)			PRICES	
-	-		_	_
MODEL	A	В	PRICE (EX. VAT)	PRICE (INC. VAT)
NCI7000 (INFOLD)	665-705	475	£827.00	£992.40
NCI7600 (INFOLD)	725-765	535	£840.00	£1,008.00
NCI8000 (INFOLD)	765-805	575	£848.00	£1,017.60
NCI9000 (INFOLD)	865-905	675	£869.00	£1,042.80

For corner please see Colonade side panel on page 93







For corner please see Colonade side panel on page 93

PRICE (INC. VAT)

£892.80

PRICES

- £909.60
- £918.00
- £978.00 £1.008.00

- Not Handed
- Door can pivot from wall or side panel side
- Matki Glass Guard Easy Clean protection included
- 8mm Safety Glass
- High-lustre anodised Aluminium frame with Chrome finish
- NCP Doors are suitable for Corner or Recess. When fitting with a Side Panel deduct 20mm from adjustments dimensions (A)
- Patented pre-assembled FLS Front Loading System for easy installation with concealed screws and fittings (patent no. GB 228 9302B)
- Choice of handles: round Chrome handle or straight Chrome handle
- Aluminium drip channel minimises water outside shower when opening door
- Positive spring roller catch door closure
- Suitable for steam
- Recommended tray model Fineline 60 see page 121

PRICES
PRICE (EX. VAT

E	PRICE (EX. VAT)	PRICE (INC. VAT
-	£970.00	£1,164.00
1050	£1,250.00	£1500.00
-	£1,108.00	£1,329.60
1200	£1,392.00	£1,670.40
-	£1,219.00	£1,462.80
1495	£1,580.00	£1,896.00
-	£1,303.00	£1,563.60
1700	£1,709.00	£2,050.80

• LH/RH Entrance, p	please	specify
---------------------	--------	---------

- Matki Glass Guard Easy Clean protection included
- 8mm Safety Glass
- High-lustre anodised Aluminium frame with Chrome finish
- NSS Doors are suitable for Corner or Recess. When fitting with a Side Panel deduct 20mm from adjustments dimensions (A)
- Patented pre-assembled FLS Front Loading System for easy installation with concealed screws and fittings (patent no. GB 228 9302B)
- Fineline 60 shower tray (page 121) included in the DT price. DT available with Continental 40 (page 103) shower tray on request at no extra cost

• Not H	landed
---------	--------

- Doors can be installed to open from wall or side panel side
- Matki Glass Guard Easy Clean protection included
- 6mm Safety Glass
- High-lustre anodised Aluminium frame with Chrome finish
- NCI Doors are suitable for Corner or Recess. When fitting with a Side Panel deduct 20mm from adjustments dimensions (A)
- Patented pre-assembled FLS Front Loading System for easy installation with concealed screws and fittings (patent no. GB 228 9302B)
- Super smooth gliding action
- Recommended tray model Fineline 60 see page 121