Broadway Washing Trough, 120cm

ILLUSTRATED

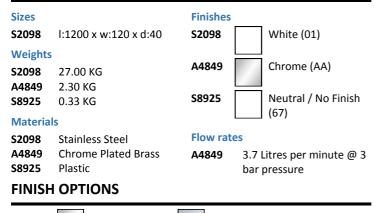
S2098	Broadway washing trough 120cm long, undrilled for panel mounted taps or may be drilled at the pre-marked drilling points, complete with Chromium plated wastes
A4849	Sensorflow 21 compact tubular panel mounted 230mm projection spout, anti splash or anti vandal laminar flow outlet, integral sensor, copper tube inlets, mains
S8925	Trap 1½" plastic resealing bottle with 75mm seal, multi-purpose outlet

OPTIONS

A4850	Sensorflow 21 compact tubular panel mounted 230mm projection spout, anti splash or anti vandal laminar flow outlet, integral sensor, copper tube inlets, link
S8920	Trap 1¼" plastic resealing bottle, 75mm seal, multi-purpose outlet

A5900 TMV Thermostatic mixing valve 15mm

ILLUSTRATED PRODUCT DETAILS



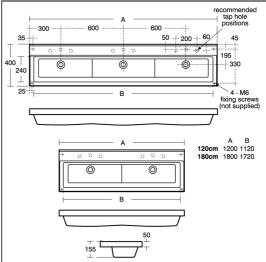


Special Notes


Washing trough fits to framing or cabinet using M6 screws (not supplied)

(GN) Ultra Steel





ACCREDITATIONS







Ideal Standard (UK) Ltd. makes every effort to ensure that the information provided on its website is accurate. However, we cannot guarantee this, and accept no liability for any information or advice given via its website.