# Oleas M2 mechanical dual flushplate

## **ILLUSTRATED**

R0121 Oleas M2 mechanical dual flushplate Ideal Standard -

chrome

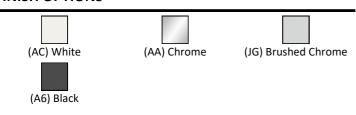
### **OPTIONS**

R0140	ProSys 820mm height, mechanical wall hung WC frame, 150 depth, front or top actuation
R0153	ProSys 1150mm height, mechanical wall hung WC frame, 120 depth, front actuation
R0101	ProSys freestanding half frame for wall hung WC pans (no cistern)
R0142	ProSys 150 depth wc cistern, mechanical front or top actuation
R0317	ProSys 120 depth WC cistern, mechanical, front actuation

# **ILLUSTRATED PRODUCT DETAILS**



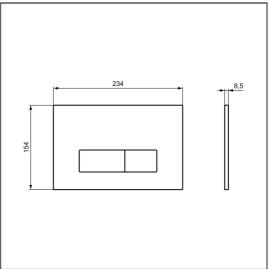
#### **FINISH OPTIONS**




### **Special Notes**

For use with ProSys mechanical actuation WC frames and cisterns.







### **FEATURES**



