## TECHNICAL DATA SHEET

## ROXOR

Sales Code: Cma009 Description: Luna Flush To Wall Wc And Seat

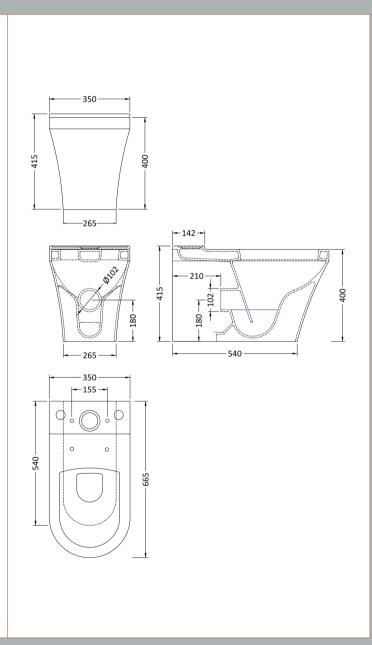
-370--420--265--747--

**Packaging Details** 

Barcode: 5055275895696

Sales Code: NCU600 Description: Back To Wall Close Couple Pan

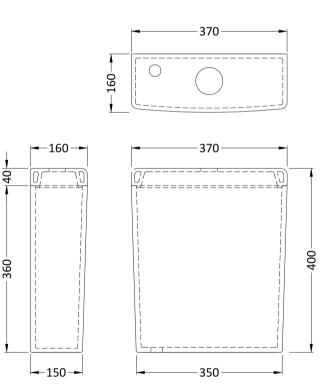




Product Dime	nsions		
Height (mm):		415	
Width (mm):		350	
Depth (mm):		665	
Nett Weight (kg):		24	
Packaging Din	nensions		
Height (mm):		430	
Width (mm):		370	
Depth (mm):		710	
Gross Weight (kg	g):	24	
Packaging Dat	ta		
Box Colour:		Brown Card	lboard Box - Printed
Box Qty:		1	
Label Size:		100 x 50	
Label Colour:		White Labe	l
Label Qty:		2	
Outer Box Din	nensions (If Appli	icable)	
Height (mm):			
Width (mm):			
Depth (mm):			
Gross Weight (kg	g):		
Barcode:		5055369030	0873
Product Detail	ls		
Country of Origin	1:	Turkey	
Fitting Instruction	1:	No	
Certification:	CE: Yes	WRAS: N/A	WRAS No: N/A
Product Material:		Vitreous Ch	ina
Fixing Supplied:		Yes	
9 · · · · · · · ·			
Pans/Bidets:	Trap Style: P Trap		Includes Seat: No
rans/bluets:	Trap Style. P Trap		Includes Seat: No
0 4	Cook Towns D. Cl		Mr. I Mathematical
Seats:	Seat Type: D-Shap		Material: Not Applicable
	Function: Not Applicable Hinge Type: Top Fix		
	Hinge Material: No	t Applicable	
Cisterns:	Operating Type: No	ot Applicable	e Fittings: Not Applicable
	Lever Type: Not Ap	oplicable	
Basins:	Tap Hole: Not App		Chain Stay Hole: Not Applicable
	Template: Not App	licable	Waste Type Req: Not Applicable
	Overflow Inc: Not A	Applicable	Overflow Cover: Not Applicable
	Inner Bowl Depth (1	nm): N/A	

Sales Code: NCU601 Description: Btw Close Couple Cistern

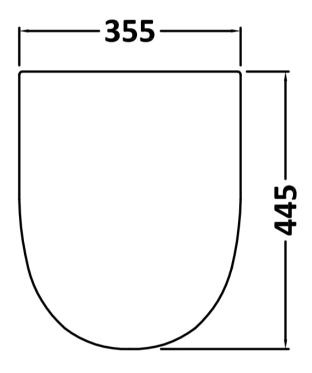




Product Dime	nsions			
Height (mm):	400			
Width (mm):	370			
Depth (mm):	160			
Nett Weight (kg)	12.5			
Packaging Dir	nensions			
Height (mm):	480			
Width (mm):	385			
Depth (mm):	185			
Gross Weight (kg	g): 12.5			
Packaging Dat	ta			
Box Colour:	Brown Cardboard Box - Printed			
Box Qty:	1			
Label Size:	100 x 50			
Label Colour:	White Label			
Label Qty:	2			
<b>Outer Box Dir</b>	nensions (If Applicable)			
Height (mm):				
Width (mm):				
Depth (mm):				
Gross Weight (kg	3):			
Barcode:	5055369030880			
<b>Product Detai</b>	ls			
Country of Origin	n: Turkey			
Fitting Instruction	n: No			
Certification:	CE: Yes WRAS: N/A WRAS No: N/A			
Product Material:				
Fixing Supplied: No				
Pans/Bidets:	Trap Style: Not Applicable Includes Seat: Not Applicable			
Seats:	Seat Type: Not Applicable Material: Not Applicable			
- Settes:	Function: Not Applicable Hinge Type: Not Applicable			
	Hinge Material: Not Applicable			
	The state of the s			
Cisterns:	Operating Type: Push Button Fittings: Loose 6/3L			
Cisterns.	Lever Type: Plastic Chrome Platec			
	Ever Type. Trastic enformer face:			
Basins:	Tap Hole: Not Applicable Chain Stay Hole: Not Applicable			
	Template: Not Applicable Waste Type Req: Not Applicable			
	Overflow Inc: Not Applicable Overflow Cover: Not Applicable			
	Inner Bowl Depth (mm): N/A			

Sales Code: NCU699 Description: Soft Close Seat





<b>Product Dimensions</b>	
Length (mm):	445
Width (mm):	355
Height (mm):	45
Nett Weight (kg):	2
<b>Packaging Dimensions</b>	
Length (mm):	500
Width (mm):	365
Height (mm):	50
Gross Weight (kg):	2.4
Packaging Data	
Box Colour:	White Cardboard Box - Printed
Box Qty:	1
Label Size:	100 x 50
Label Colour:	Not Applicable
Label Qty:	1
Outer Box Dimensions (If A	pplicable)
Length (mm):	400
Width (mm):	470
Height (mm):	475
Gross Weight (kg):	
Barcode:	5055369030934
<b>Product Details</b>	
Country of Origin:	Turkey
Fitting Instruction:	No
CE Certification:	Not Applicable
Product Material:	Polypropylene
Seat Type:	D Shape
Seat Function:	Soft Close
Hinge Centres (Min):	150
Hinge Centres (Max):	186
Hinge Material:	Polypropylene
Colour/Finish:	White
Fixing Method:	Top Fix