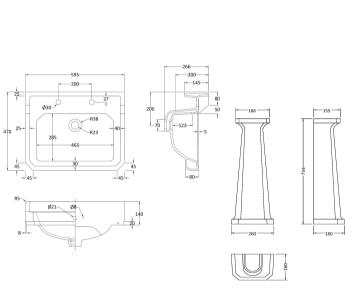
## TECHNICAL DATA SHEET

## ROXOR

Sales Code: Ccr026 Description: 600mm 2Th Basin & Comfort Height Ped



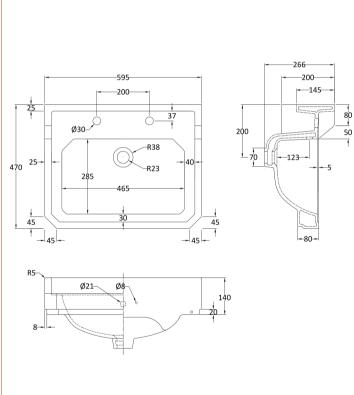


## **Packaging Details**

Barcode: 5056211818540


Sales Code: NCS882 Description: 595mm Basin 2Th

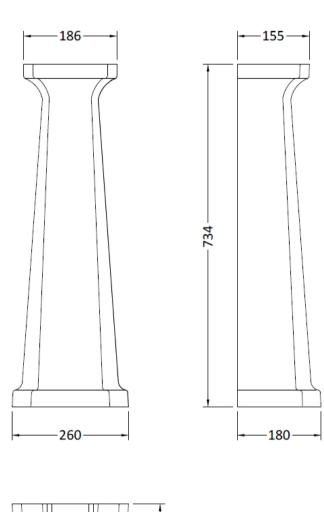




Product Dime	nsions
Height (mm):	266
Width (mm):	595
Depth (mm):	470
Nett Weight (kg):	
Packaging Din	
Height (mm):	287
Width (mm):	615
Depth (mm):	490
Gross Weight (kg	
Packaging Dat	
Box Colour:	Brown Cardboard Box - Printed
Box Colour. Box Oty:	1
Label Size:	100 x 50
Label Colour:	Not Applicable
Label Qty:	0
	mensions (If Applicable)
Height (mm):	nensions (11 repprendic)
Width (mm):	
Depth (mm):	
Gross Weight (kg	z):
Barcode:	5055369038671
Product Detail	ls
Country of Origin	
Fitting Instruction	
Certification:	CE: N/A WRAS: N/A WRAS No: N/A
Product Material:	
Fixing Supplied:	No
Tixing Supplied.	110
Pans/Bidets:	Trap Style: Not Applicable Includes Seat: Not Applicable
Seats:	Seat Type: Not Applicable Material: Not Applicable
	Function: Not Applicable Hinge Type: Not Applicable
	Hinge Material: Not Applicable
Cisterns:	Operating Type: Not Applicable Fittings: Not Applicable
	Lever Type: Not Applicable
Basins:	Tap Hole: Two Tapholes Chain Stay Hole: Yes
	Template: Not Required Waste Type Req: Slotted With Plu
	Overflow Inc: Yes Overflow Cover: Not Applicable
	Inner Bowl Depth (mm): 112mm

Sales Code: NCS853 Description: Comfort Height Full Pedestal





180

Product Dime	nsions
Height (mm):	734
Width (mm):	260
Depth (mm):	180
Nett Weight (kg):	: 11.5
Packaging Din	nensions
Height (mm):	140
Width (mm):	285
Depth (mm):	715
Gross Weight (kg	x): 12
Packaging Dat	a
Box Colour:	
Box Qty:	
Label Size:	X
Label Colour:	
Label Qty:	
Outer Box Din	nensions (If Applicable)
Height (mm):	
Width (mm):	
Depth (mm):	
Gross Weight (kg	t):
Barcode:	5055275895559
Product Detail	ls
Country of Origin	n: China
Fitting Instruction	n: No
Certification:	CE: WRAS: N/A WRAS No: N/A
Product Material:	Vitreous China
Fixing Supplied:	No
Pans/Bidets:	Trap Style: Not Applicable Includes Seat: Not Applicable
Seats:	Seat Type: Not Applicable Material: Not Applicable
	Function: Not Applicable Hinge Type: Not Applicable
	Hinge Material: Not Applicable
Cisterns:	Operating Type: Not Applicable Fittings: Not Applicable
	Lever Type: Not Applicable
Basins:	Tap Hole: Not Applicable Chain Stay Hole: Not Applicable
	Template: Not Applicable Waste Type Req: Not Applicable
	Overflow Inc: Not Applicable Overflow Cover: Not Applicable
	Inner Bowl Depth (mm): N/A