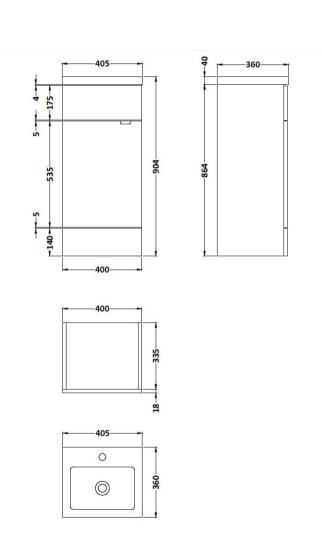
TECHNICAL DATA SHEET

ROXOR

Sales Code: CBI623

Description: 400mm Fd Vanity Unit & Basin





Packaging Details

Barcode: 5055275888094

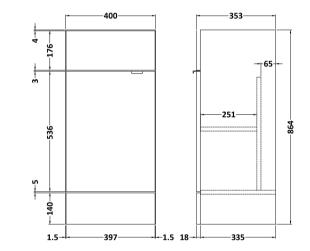
TECHNICAL DATA SHEET

ROXOR

Sales Code: OFF604

Description: 400 Vanity Unit (355mm Deep)





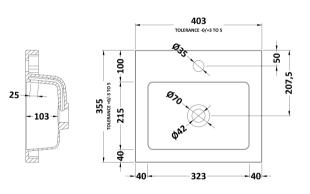
Product Dimensions	
Height (mm):	864
Width (mm):	400
Depth (mm):	355
Nett Weight (kg):	15.5
Packaging Dimensions	
Height (mm):	375
Width (mm):	425
Depth (mm):	875
Gross Weight (kg):	16
Packaging Data	
Box Colour:	Brown Cardboard Box
Box Qty:	1
Label Size:	100 x 50
Label Colour:	White Label
Label Qty:	2
Outer Box Dimensions (If Applicable)
Height (mm):	
Width (mm):	
Depth (mm):	
Gross Weight (kg):	
Barcode:	5055275817322
Product Details	
Country of Origin:	United Kingdom
Fitting Instruction:	Yes
Certification:	FSC: Yes CE: N/A
Colour:	Hacienda Black
Construction Method:	Cam & Wood Dowel
Construction Type:	Rigid
Cabinet Finish:	MFC Textured Woodgrain
Fascia Finish:	MFC Textured Woodgrain
Cabinet Thickness (mm):	18
Fascia Thickness (mm):	18
Drawer Included:	No
Drawer Type:	Not Applicable
No of Shelves:	1
Hinge Type:	95 Degree Clip-On Soft Close
Hinge Included:	Yes
Adjustable Legs:	No
Fixings Included:	Yes
Handle Style:	Contemporary
Handle Included:	Yes
Waste Shroud:	No
Handle Type:	Wrapover

ROXOR

Sales Code: PMB311

Description: 400 Rear Tap Basin 1Th







Product Dime	nsions	
Height (mm):	355	
Width (mm):	403	
Depth (mm):	135	
Nett Weight (kg):	6.01	
Packaging Din	nensions	
Height (mm):	550	
Width (mm):	450	
Depth (mm):	420	
Gross Weight (kg): 6.01	
Packaging Dat	a	
Box Colour:	Brown Cardboard Box - Printed	
Box Qty:	1	
Label Size:	100 x 50	
Label Colour:	White Label	
Label Qty:	2	
Outer Box Din	nensions (If Applicable)	
Height (mm):		
Width (mm):		
Depth (mm):		
Gross Weight (kg):	
Barcode:	5055369071968	
Product Detai	s	
Country of Origin	n: China	
Fitting Instruction	n: No	
Certification:	CE: Yes WRAS: N/A WRAS No: N/A	
Product Material:	Polymarble	
Fixing Supplied:	No	
Pans/Bidets:	Trap Style: Not Applicable Includes Seat: Not Applicable	
Seats:	Seat Type: Not Applicable Material: Not Applicable	
	Function: Not Applicable Hinge Type: Not Applicable	
	Hinge Material: Not Applicable	
Cisterns:	Operating Type: Not Applicable Fittings: Not Applicable	
Cisterns.	Lever Type: Not Applicable	
Basins:	Tap Hole: One Taphole Chain Stay Hole: No	
	Template: Not Required Waste Type Req: Slotted	
	Overflow Inc: Yes Overflow Cover: Yes	
	Inner Bowl Depth (mm): 103mm	