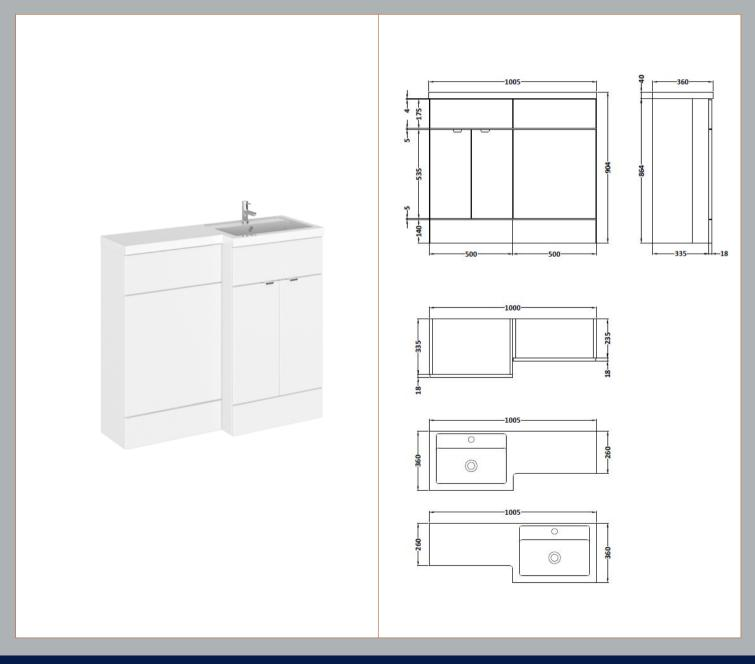
## TECHNICAL DATA SHEET

## ROXOR

Sales Code: CBI127 Description: 1000mm Combination - Fd - Rh

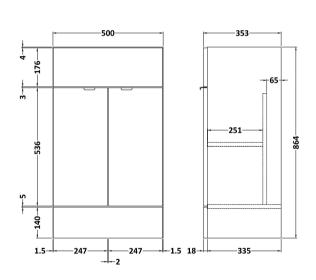


## **Packaging Details**

Barcode: 5055275887295

Sales Code: OFF106 Description: 500 Vanity Unit (355mm Deep)

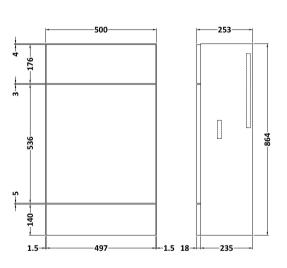




Product Dimensions	
Height (mm):	864
Width (mm):	500
Depth (mm):	355
Nett Weight (kg):	18
Packaging Dimensions	
Height (mm):	375
Width (mm):	520
Depth (mm):	900
Gross Weight (kg):	18.5
Packaging Data	
Box Colour:	Brown Cardboard Box
Box Qty:	1
Label Size:	100 x 50
Label Colour:	Not Applicable
Label Qty:	0
Outer Box Dimensions (If A	Applicable)
Height (mm):	
Width (mm):	
Depth (mm):	
Gross Weight (kg):	
Barcode:	5055275817346
Product Details	
Country of Origin:	United Kingdom
Fitting Instruction:	Yes
Certification:	FSC: Yes CE: N/A
Colour:	Gloss White
Construction Method:	Cam & Wood Dowel
Construction Type:	Rigid
Cabinet Finish:	MFC Painted Gloss
Fascia Finish:	Mdf Painted Gloss
Cabinet Thickness (mm):	16
Fascia Thickness (mm):	18
Drawer Included:	No
Drawer Type:	Not Applicable
No of Shelves:	1
Hinge Type:	95 Degree Clip-On Soft Close
Hinge Included:	Yes
Adjustable Legs:	No
Fixings Included:	Yes
Handle Style:	Contemporary
Handle Included:	Yes
Waste Shroud: Handle Type:	No


Sales Code: OFF145 Description: 500 Wc Unit (255mm Deep)

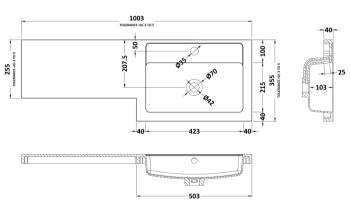




Product Dimensions	
Height (mm):	864
Width (mm):	500
Depth (mm):	255
Nett Weight (kg):	11.5
Packaging Dimensions	
Height (mm):	290
Width (mm):	525
Depth (mm):	875
Gross Weight (kg):	12
Packaging Data	
Box Colour:	Brown Cardboard Box
Box Qty:	1
Label Size:	100 x 50
Label Colour:	Not Applicable
Label Qty:	0
Outer Box Dimensions (	If Applicable)
Height (mm):	
Width (mm):	
Depth (mm):	
Gross Weight (kg):	
Barcode:	5055275816752
Product Details	
Country of Origin:	United Kingdom
Fitting Instruction:	Yes
Certification:	FSC: Yes CE: N/A
Colour:	Gloss White
Construction Method:	Cam & Wood Dowel
Construction Type:	Rigid
Cabinet Finish:	MFC Painted Gloss
Fascia Finish:	Mdf Painted Gloss
Cabinet Thickness (mm):	16
Fascia Thickness (mm):	18
Drawer Included:	No
Drawer Type:	Not Applicable
No of Shelves:	0
Hinge Type:	Not Applicable
Hinge Included:	No
Adjustable Legs:	No
Fixings Included:	Yes
Handle Style:	Not Applicable
Handle Included:	No
Waste Shroud:	No
Handle Type:	Not Applicable

Sales Code: PMB412R Description: 1000 L Shaped Basin Rh





<b>Product Dime</b>	ensions
Height (mm):	135
Width (mm):	1003
Depth (mm):	355
Nett Weight (kg)	): 15
Packaging Di	mensions
Height (mm):	190
Width (mm):	420
Depth (mm):	1060
Gross Weight (kg	g): 15
Packaging Da	ta
Box Colour:	Brown Cardboard Box
Box Qty:	1
Label Size:	100 x 50
Label Colour:	White Label
Label Qty:	2
Outer Box Di	mensions (If Applicable)
Height (mm):	
Width (mm):	
Depth (mm):	
Gross Weight (kg	g):
Barcode:	5055275828915
Product Detai	ils
Country of Origi	n: China
Fitting Instructio	n: No
Certification:	CE: No WRAS: N/A WRAS No: N/A
Product Material	: Polymarble
Fixing Supplied:	No
Pans/Bidets:	Trap Style: Not Applicable Includes Seat: No
Seats:	Seat Type: Not Applicable Material: Not Applicable
	Function: Not Included Hinge Type: Not Relevan
	Hinge Material: Not Applicable
Cisterns:	Operating Type: Not Applicable Fittings: None Include
	Lever Type: Not Applicable
Basins:	Tap Hole: One Taphole Chain Stay Hole: No
Dasins.	Template: Not Required Waste Type Reg: Slotted
	waste Type Req: Stotted

Overflow Cover: Yes

Overflow Inc: Yes

Inner Bowl Depth (mm): 103mm