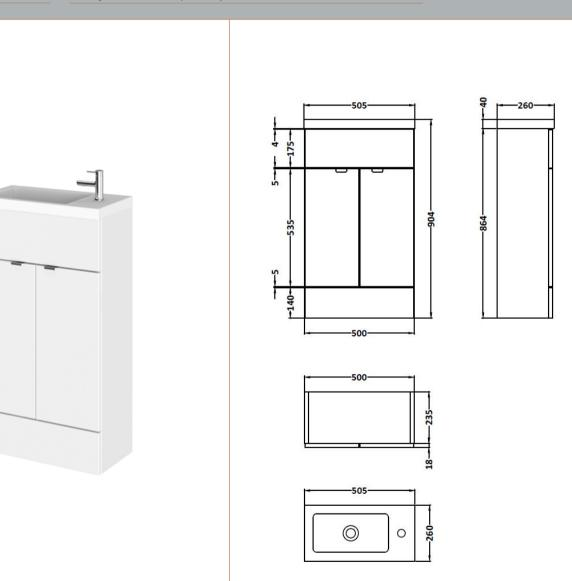
TECHNICAL DATA SHEET



Sales Code: CBI122

Description: 500mm Compact Vanity Unit & Basin



Packaging Details
Barcode: 5055275887240

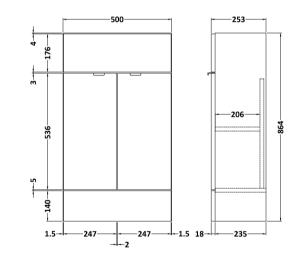
TECHNICAL DATA SHEET

ROXOR

Sales Code: OFF105

Description: 500 Vanity Unit (255mm Deep)





	864	
	500	
	255	
	15	
	290	
	525	
	875	
	15.5	
	Brown Cardboard Box	
	1	
	100 x 50	
	Not Applicable	
	0	
If Appl	icable)	
	5055275817179	
	United Kingdom	
	Yes	
FSC:	Yes	CE: N/A
	Gloss White	
	Cam & Wood Dowel	
	Rigid	
	MFC Painted Gloss	
	Mdf Painted Gloss	
	16	
	18	
	No	
	Not Applicable	
	1	
	95 Degree Clip-On S	oft Close
	No	
	Yes	
	Contemporary	
	No Wrapover	
		255 15 290 525 875 15.5 Brown Cardboard B 1 100 x 50 Not Applicable 0 If Applicable) 5055275817179 United Kingdom Yes FSC: Yes Gloss White Cam & Wood Dowel Rigid MFC Painted Gloss Mdf Painted Gloss 16 18 No Not Applicable 1 95 Degree Clip-On S Yes No Not Applicable 1 95 Degree Clip-On S Yes No

TECHNICAL DATA SHEET

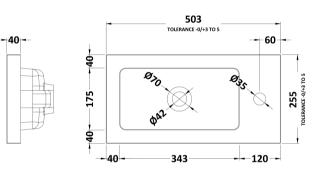
ROXOR

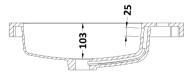
CERAMICS

Sales Code: PMB302

Description: 500 Side Tap Basin 1Th (502.5X255x40)







Product Dime	isions		
Height (mm):	255		
Width (mm):	503		
Depth (mm):	135		
Nett Weight (kg):	8		
Packaging Din	nensions		
Height (mm):	305		
Width (mm):	205		
Depth (mm):	555		
Gross Weight (kg): 8		
Packaging Dat	a		
Box Colour:	Brown Cardboard Box - Printed		
Box Qty:	1		
Label Size:	100 x 50		
Label Colour:	White Label		
Label Qty:	2		
Outer Box Din	nensions (If Applicable)		
Height (mm):			
Width (mm):			
Depth (mm):			
Gross Weight (kg):		
Barcode:	5055369063031		
Product Detail	S		
Country of Origin	u: China		
Fitting Instruction	n: No		
Certification:	CE: Yes WRAS: N/A WRAS No: N/A		
Product Material:	Polymarble		
Fixing Supplied:	No		
Pans/Bidets:	Trap Style: Not Applicable Includes Seat: Not Applicable		
S 4	Cost Type: Mat Applicable Metails Net Applicable		
Seats:	Seat Type: Not Applicable Material: Not Applicable		
	Function: Not Applicable Hinge Type: Not Applicable		
	Hinge Material: Not Applicable		
Cisterns:	Operating Type: Not Applicable Fittings: Not Applicable		
Cisterns.	Lever Type: Not Applicable		
Basins:	Tap Hole: One Taphole Chain Stay Hole: No		
	Template: Not Required Waste Type Reg: Slotted		
	Overflow Inc: Yes Overflow Cover: Yes		
	Inner Bowl Depth (mm): 103mm		