
TECHNICAL DATA SHEET





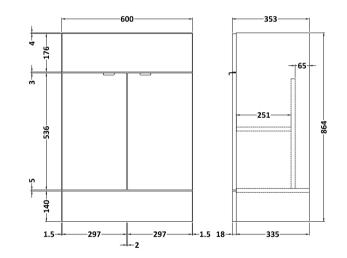
TECHNICAL DATA SHEET

ROXOR

Sales Code: OFF108

Description: 600 Vanity Unit (355mm Deep)





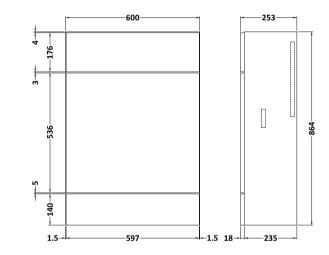
| | 864 | |
|----------|------------------------------|---|
| | 600 | |
| | 355 | |
| | 20.5 | |
| | | |
| | 375 | |
| | 620 | |
| | 900 | |
| | 21 | |
| | | |
| | Brown Cardboard Box | |
| | 1 | |
| | 100 x 50 | |
| | Not Applicable | |
| | 0 | |
| lf Appli | icable) | |
| | | |
| | | |
| | | |
| | | |
| | 5055275817391 | |
| | | |
| | United Kingdom | |
| | Yes | |
| FSC: | Yes | CE: N/A |
| | Gloss White | |
| | Cam & Wood Dowel | |
| | Rigid | |
| | MFC Painted Gloss | |
| | Mdf Painted Gloss | |
| | 16 | |
| | 18 | |
| | No | |
| | Not Applicable | |
| | 1 | |
| | 95 Degree Clip-On Soft Close | |
| | Yes | |
| | No | |
| | Yes | |
| | Contemporary | |
| | Yes | |
| | No Wrapover | |
| | | 600 355 20.5 20.5 375 620 900 21 Brown Cardboard B 1 100 x 50 Not Applicable 0 If Applicable) If Applicable) 5055275817391 United Kingdom Yes FSC: Yes Gloss White Cam & Wood Dowel Rigid MFC Painted Gloss Mdf Painted Gloss 16 18 No Not Applicable 1 95 Degree Clip-On S Yes No Yes No Yes Contemporary |

ROXOR

Sales Code: OFF147







| Product Dimensions | | | | |
|-------------------------|----------|---------------------|---------|--|
| Height (mm): | | 864 | | |
| Width (mm): | | 600 | | |
| Depth (mm): | | 255 | | |
| Nett Weight (kg): | | 14 | | |
| Packaging Dimensions | | | | |
| Height (mm): | | 290 | | |
| Width (mm): | | 625 | | |
| Depth (mm): | | 875 | | |
| Gross Weight (kg): | | 14.5 | | |
| Packaging Data | | | | |
| Box Colour: | | Brown Cardboard Box | | |
| Box Qty: | | 1 | | |
| Label Size: | | 100 x 50 | | |
| Label Colour: | | Not Applicable | | |
| Label Qty: | | 0 | | |
| Outer Box Dimensions (| If Appli | icable) | | |
| Height (mm): | | | | |
| Width (mm): | | | | |
| Depth (mm): | | | | |
| Gross Weight (kg): | | | | |
| Barcode: | | 5055275816837 | | |
| Product Details | | | | |
| Country of Origin: | | United Kingdom | | |
| Fitting Instruction: | | Yes | | |
| Certification: | FSC: | Yes | CE: N/A | |
| Colour: | | Gloss White | | |
| Construction Method: | | Cam & Wood Dow | vel | |
| Construction Type: | | Rigid | | |
| Cabinet Finish: | | MFC Painted Gloss | | |
| Fascia Finish: | | Mdf Painted Gloss | | |
| Cabinet Thickness (mm): | | 16 | | |
| Fascia Thickness (mm): | | 18 | | |
| Drawer Included: | | No | | |
| Drawer Type: | | Not Applicable | | |
| No of Shelves: | | 0 | | |
| Hinge Type: | | Not Applicable | | |
| Hinge Included: | | No | | |
| Adjustable Legs: | | No | | |
| Fixings Included: | | Yes | | |
| Handle Style: | | Not Applicable | | |
| Handle Included: | | No | | |
| Waste Shroud: | | No | | |
| Handle Type: | | Not Applicable | | |

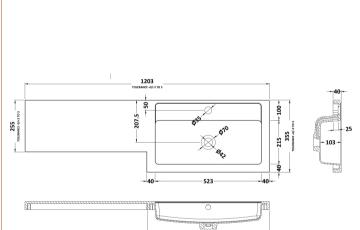
TECHNICAL DATA SHEET

ROXOR

Sales Code: PMB414R

Description: 1200 L Shaped Polymarble Basin Rh





-603-

| Height (mm): | 135 | | |
|----------------------|---|---------------------------------|--|
| Width (mm): | 1203 | | |
| Depth (mm): | 355 | | |
| Nett Weight (kg) | : 17 | | |
| Packaging Dir | nensions | | |
| Height (mm): | | | |
| Width (mm): | 420 | 420 | |
| Depth (mm): | 1260 | | |
| Gross Weight (kg | g): 17 | | |
| Packaging Da | ta | | |
| Box Colour: | Brown | n Cardboard Box - Printed | |
| Box Qty: | 1 | | |
| Label Size: | 100 | 100 x 50 | |
| Label Colour: | White | White Label | |
| Label Qty: | 2 | | |
| Outer Box Dir | nensions (If Applicable |) | |
| Height (mm): | | | |
| Width (mm): | | | |
| Depth (mm): | | | |
| Gross Weight (kg | | | |
| Barcode: | | 75812488 | |
| Product Detai | ls | | |
| Country of Origin | | | |
| Fitting Instruction | | | |
| Certification: | CE: No WRAS | , , , | |
| Product Material | : Polym | arble | |
| Fixing Supplied: | No | | |
| Pans/Bidets: | Trap Style: Not Applicabl | e Includes Seat: Not Applicable | |
| Cantas | Cost Tyme: Nat Applicabl | a Matarial, Net Applicable | |
| Seats: | Seat Type: Not Applicabl Function: Not Applicabl | | |
| | Function: Not Applicable Hinge Type: Not Applicable Hinge Material: Not Applicable | | |
| | Tillige Material. NOt Appli | Cable | |
| Cisterns: | Operating Type: Not Applicable Fittings: Not Applicable | | |
| | Lever Type: Not Applicat | | |
| | | | |
| Basins: | Tap Hole: One Taphole | Chain Stay Hole: No | |
| | Template: Not Required | Waste Type Req: Slotted | |
| | Overflow Inc: Yes | Overflow Cover: Yes | |
| | Inner Bowl Depth (mm): | 0.2 | |