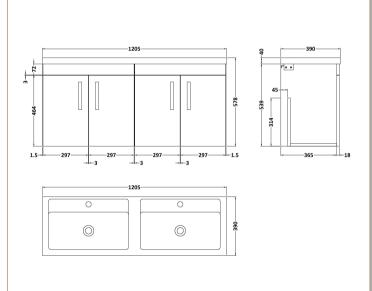
TECHNICAL DATA SHEET

ROXOR

Sales Code: ATH089C Description: 1200 Wh 4-Door Vanity & Double Basin



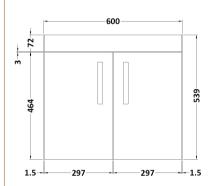


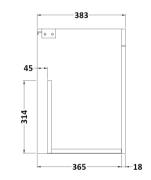
Packaging Details

Barcode: 5056211816553

Sales Code: MOC153 **Description:** 600 Wall Hung 2-Door Basin Unit





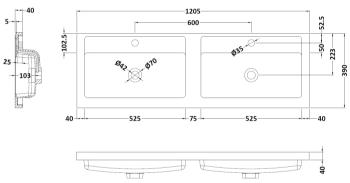


Product Dimensions	
Height (mm):	540
Width (mm):	600
Depth (mm):	383
Nett Weight (kg):	12.5
Packaging Dimensions	
Height (mm):	405
Width (mm):	620
Depth (mm):	560
Gross Weight (kg):	13
Packaging Data	
Box Colour:	Brown Cardboard Box
Box Qty:	1
Label Size:	100 x 50
Label Colour:	White Label
Label Qty:	2
Outer Box Dimensions (If Appl	icable)
Height (mm):	, , , , , , , , , , , , , , , , , , ,
Width (mm):	
Depth (mm):	
Gross Weight (kg):	
Barcode:	5056211816256
Product Details	
Country of Origin:	United Kingdom
Fitting Instruction:	No
Certification: FSC:	Yes CE: N/A
Colour:	Driftwood
Construction Method:	Cam & Wood Dowel
Construction Type:	Rigid
Cabinet Finish:	MFC Textured Woodgrain
Fascia Finish:	MFC Textured Woodgrain
Cabinet Thickness (mm):	18
Fascia Thickness (mm):	18
Drawer Included:	No
Drawer Type:	Not Applicable
No of Shelves:	0
Hinge Type:	95 Degree Clip-On Soft Close
Hinge Included:	Yes, Supplied
Adjustable Legs:	No, Not Required
Fixings Included:	Yes
Handle Style:	Contemporary
Handle Included:	Yes, Supplied
Waste Shroud:	No
Handle Type:	D-Shape

ROXOR

Sales Code: PMB424 Description: Double Polymarble Basin 1205 X 390





Product Dimens	sions
Height (mm):	390
Width (mm):	1205
Depth (mm):	157
Nett Weight (kg):	18.12
Packaging Dime	ensions
Height (mm):	100
Width (mm):	1205
Depth (mm):	400
Gross Weight (kg):	18.12
Packaging Data	
Box Colour:	Brown Cardboard Box - Printed
Box Qty:	1
Label Size:	100 x 50
Label Colour:	White Label
Label Qty:	2
Outer Box Dime	ensions (If Applicable)
Height (mm):	
Width (mm):	
Depth (mm):	
Gross Weight (kg):	
Barcode:	5056211815136
Product Details	
Country of Origin:	China
Fitting Instruction:	No
Certification:	CE: No WRAS: N/A WRAS No: N/A
Product Material:	Polymarble
Fixing Supplied:	No
Pans/Bidets:	Frap Style: Not Applicable Includes Seat: Not Applicable
Seats: S	eat Type: Not Applicable Material: Not Applicable
	Cunction: Not Applicable Hinge Type: Not Applicable
	linge Material: Not Applicable
Cisterns:	Operating Type: Not Applicable Fittings: Not Applicable
	Lever Type: Not Applicable
1	ever Type. Not Applicable
Basins:	Cap Hole: Two Tapholes Chain Stay Hole: No
Т	emplate: Not Required Waste Type Req: Slotted
C	Overflow Inc: Yes Overflow Cover: Yes
I	nner Bowl Depth (mm):