TECHNICAL DATA SHEET

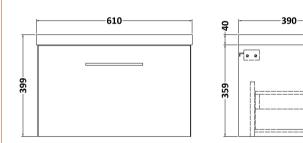


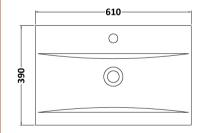


Description: 600 Wh 1-Drawer Vanity & Basin 1







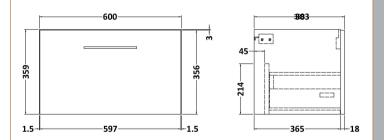


TECHNICAL DATA SHEET

ROXOR

Sales Code: NVF2522





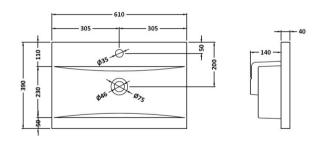
Product Dimensions	
Height (mm):	359
Width (mm):	600
Depth (mm):	383
Nett Weight (kg):	13
Packaging Dimensions	
Height (mm):	391
Width (mm):	632
Depth (mm):	391
Gross Weight (kg):	13.5
Packaging Data	
Box Colour:	Brown Cardboard Box
Box Qty:	1
Label Size:	100 x 50
Label Colour:	White Label
Label Qty:	2
Outer Box Dimensions (If A	applicable)
Height (mm):	
Width (mm):	
Depth (mm):	
Gross Weight (kg):	
Barcode:	5056462660813
Product Details	
Country of Origin:	United Kingdom
Fitting Instruction:	No
CE Certification:	N/A
FSC Certified Materials:	Yes
Colour:	Grey Vicenza Oak
Construction Method:	Cam & Wood Dowel
Construction Type:	Rigid
Cabinet Finish:	MFC Textured Woodgrain
Fascia Finish:	MFC Textured Woodgrain
Cabinet Thickness (mm):	18
Fascia Thickness (mm):	18
Drawer Included:	Yes
Drawer Type:	80mm High Metal S/C Inc Galler
No of Shelves:	0
Hinge Type:	Not Applicable
Hinge Included:	Not Applicable
Adjustable Legs:	No, Not Required
Fixings Included:	Yes
Handle Style:	Contemporary
Waste Shroud:	Yes
Handle Included:	Yes, Supplied
Handle Type:	D-Shape

ROXOR

Sales Code: NVM013

Description: 600 Mid-Edged Basin 1 Th

0	
•	
•	



Product Dimer	isions	
Height (mm):	180	
Width (mm):	610	
Depth (mm):	390	
Nett Weight (kg):	11	
Packaging Din	nensions	
Height (mm):	200	
Width (mm):	410	
Depth (mm):	630	
Gross Weight (kg): 11	
Packaging Dat	a	
Box Colour:	Brown Cardboard E	Box - Printed
Box Qty:	1	
Label Size:	100 x 50	
Label Colour:	White Label	
Label Qty:	2	
Outer Box Din	nensions (If Applicable)	
Height (mm):		
Width (mm):		
Depth (mm):		
Gross Weight (kg):	
Barcode:	5055369043415	
Product Detail	S	
Country of Origin	n: China	
Fitting Instructior	n: No	
Certification:	CE: No WRAS: N/A WI	RAS No: N/A
Product Material:	Vitreous China	
Fixing Supplied:	No	
Pans/Bidets:	Trap Style: Not Applicable Inclue	des Seat: Not Applicable
Seats:	Seat Type: Not Applicable Mater	rial: Not Applicable
	Function: Not Applicable Hinge	e Type: Not Applicable
	Hinge Material: Not Applicable	
Cisterns:		ings: Not Applicable
	Lever Type: Not Applicable	
		Stay Hole: No
	· · · · · · · · · · · · · · · · · · ·	Type Req: Slotted
	Overflow Inc: Yes Overflo	ow Cover: Yes
	Inner Bowl Depth (mm): 125mm	