
## TECHNICAL DATA SHEET

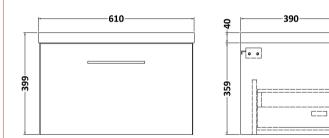


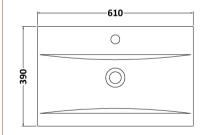


**Description:** 600 Wh 1-Drawer Vanity & Basin 1









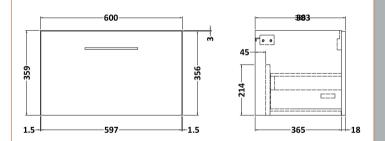
## TECHNICAL DATA SHEET

ROXOR

Sales Code: NVF1722

**Description:** 600 Single Drawer Unit (365 Deep)





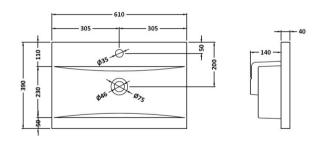
| Product Dimensions         |                                |
|----------------------------|--------------------------------|
| Height (mm):               | 359                            |
| Width (mm):                | 600                            |
| Depth (mm):                | 383                            |
| Nett Weight (kg):          | 13                             |
| Packaging Dimensions       |                                |
| Height (mm):               | 391                            |
| Width (mm):                | 632                            |
| Depth (mm):                | 391                            |
| Gross Weight (kg):         | 13.5                           |
| Packaging Data             |                                |
| Box Colour:                | Brown Cardboard Box            |
| Box Qty:                   | 1                              |
| Label Size:                | 100 x 50                       |
| Label Colour:              | White Label                    |
| Label Qty:                 | 2                              |
| Outer Box Dimensions (If A | Applicable)                    |
| Height (mm):               |                                |
| Width (mm):                |                                |
| Depth (mm):                |                                |
| Gross Weight (kg):         |                                |
| Barcode:                   | 5056462660844                  |
| Product Details            |                                |
| Country of Origin:         | United Kingdom                 |
| Fitting Instruction:       | No                             |
| CE Certification:          | N/A                            |
| FSC Certified Materials:   | Yes                            |
| Colour:                    | Electric Blue                  |
| Construction Method:       | Cam & Wood Dowel               |
| Construction Type:         | Rigid                          |
| Cabinet Finish:            | MFC Smooth Matt                |
| Fascia Finish:             | MFC Smooth Matt                |
| Cabinet Thickness (mm):    | 18                             |
| Fascia Thickness (mm):     | 18                             |
| Drawer Included:           | Yes                            |
| Drawer Type:               | 80mm High Metal S/C Inc Galler |
| No of Shelves:             | 0                              |
| Hinge Type:                | Not Applicable                 |
| Hinge Included:            | Not Applicable                 |
| Adjustable Legs:           | No, Not Required               |
| Fixings Included:          | Yes                            |
| Handle Style:              | Contemporary                   |
| Waste Shroud:              | Yes                            |
| Handle Included:           | Yes, Supplied                  |
| Handle Type:               | D-Shape                        |

ROXOR

Sales Code: NVM013

**Description:** 600 Mid-Edged Basin 1 Th

| 0 |  |
|---|--|
| • |  |
| • |  |
|   |  |



| Product Dimer         | isions                                |                          |
|-----------------------|---------------------------------------|--------------------------|
| Height (mm):          | 180                                   |                          |
| Width (mm):           | 610                                   |                          |
| Depth (mm):           | 390                                   |                          |
| Nett Weight (kg):     | 11                                    |                          |
| Packaging Din         | nensions                              |                          |
| Height (mm):          | 200                                   |                          |
| Width (mm):           | 410                                   |                          |
| Depth (mm):           | 630                                   |                          |
| Gross Weight (kg      | ): 11                                 |                          |
| Packaging Dat         | a                                     |                          |
| Box Colour:           | Brown Cardboard E                     | Box - Printed            |
| Box Qty:              | 1                                     |                          |
| Label Size:           | 100 x 50                              |                          |
| Label Colour:         | White Label                           |                          |
| Label Qty:            | 2                                     |                          |
| <b>Outer Box Din</b>  | nensions (If Applicable)              |                          |
| Height (mm):          |                                       |                          |
| Width (mm):           |                                       |                          |
| Depth (mm):           |                                       |                          |
| Gross Weight (kg      | ):                                    |                          |
| Barcode:              | 5055369043415                         |                          |
| <b>Product Detail</b> | S                                     |                          |
| Country of Origin     | n: China                              |                          |
| Fitting Instructior   | n: No                                 |                          |
| Certification:        | CE: No WRAS: N/A WI                   | RAS No: N/A              |
| Product Material:     | Vitreous China                        |                          |
| Fixing Supplied:      | No                                    |                          |
| Pans/Bidets:          | Trap Style: Not Applicable Inclue     | des Seat: Not Applicable |
| Seats:                | Seat Type: Not Applicable Mater       | rial: Not Applicable     |
|                       | Function: Not Applicable Hinge        | e Type: Not Applicable   |
|                       | Hinge Material: Not Applicable        |                          |
| Cisterns:             |                                       | ings: Not Applicable     |
|                       | Lever Type: Not Applicable            |                          |
|                       |                                       | Stay Hole: No            |
|                       | · · · · · · · · · · · · · · · · · · · | Type Req: Slotted        |
|                       | Overflow Inc: Yes Overflo             | ow Cover: Yes            |
|                       | Inner Bowl Depth (mm): 125mm          |                          |