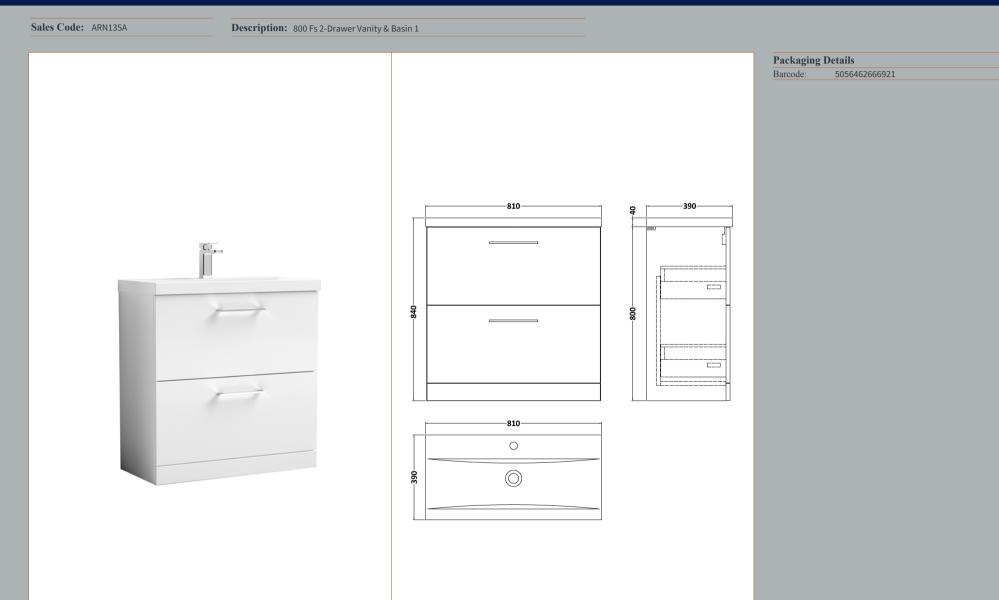
TECHNICAL DATA SHEET





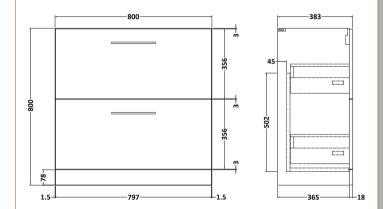
TECHNICAL DATA SHEET

ROXOR

Sales Code: NVF135

Description: 800 Fs 2-Drawer Unit (365 Deep)





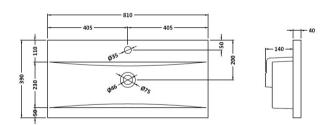
Product Dimensions	000		
Height (mm):	800		
Width (mm):	800		
Depth (mm):	383		
Nett Weight (kg):	31.5		
Packaging Dimensions			
Height (mm):	835		
Width (mm):	832		
Depth (mm):	391		
Gross Weight (kg):	32		
Packaging Data			
Box Colour:	Brown Cardboard Box - Printed		
Box Qty:	0		
Label Size:	0 x 0		
Label Colour:	Not Applicable		
Label Oty:	0		
Outer Box Dimensions (If A	applicable)		
Height (mm):	-F.F		
Width (mm):			
Depth (mm):			
Gross Weight (kg):			
Barcode:	5056462660714		
Product Details			
Country of Origin:	China		
Fitting Instruction:	No		
CE Certification:	N/A		
FSC Certified Materials:	Yes		
Colour:	Gloss White		
Construction Method:	Cam & Wood Dowel		
Construction Type:	Rigid		
Cabinet Finish:	MFC Painted Gloss		
Fascia Finish:	Mdf Painted Gloss		
Cabinet Thickness (mm):	16		
Fascia Thickness (mm):	18		
Drawer Included:	Yes		
Drawer Type:	80mm High Metal S/C Inc Galler		
No of Shelves:	0		
Hinge Type:	Not Applicable		
Hinge Included:	Not Applicable		
Adjustable Legs:	No, Not Required		
Fixings Included:	Yes		
Handle Style:	Contemporary		
Waste Shroud:	Yes		
Handle Included:	Yes, Supplied		
Handle Type:	D-Shape		

ROXOR

Sales Code: NVM015

Description: 800 Mid Edged Basin 1 Th

	•	-
	0	
	0	



Product Dime	nsions			
Height (mm):	180			
Width (mm):	810			
Depth (mm):	390			
Nett Weight (kg):	15			
Packaging Din	nensions			
Height (mm):	210			
Width (mm):	410			
Depth (mm):	830			
Gross Weight (kg): 15			
Packaging Dat	a			
Box Colour:	Brown Care	dboard Box		
Box Qty:	1			
Label Size:	100 x 50			
Label Colour:	White Labe	el		
Label Qty:	2			
Outer Box Din	nensions (If Applicable)			
Height (mm):				
Width (mm):				
Depth (mm):				
Gross Weight (kg):			
Barcode:	5055369043	3422		
Product Detail	ls			
Country of Origin	1: China			
Fitting Instruction	n: No			
Certification:	CE: No WRAS: N/A	A WRAS No: N/A		
Product Material:	Vitreous Ch	iina		
Fixing Supplied:	No			
Pans/Bidets:	Trap Style: Not Applicable	Includes Seat: Not Applicable		
Seats:	Seat Type: Not Applicable	Material: Not Applicable		
	Function: Not Included Hinge Type: Not Releva			
	Hinge Material: Not Applicable			
Cisterns:	Operating Type: Not Applicable Fittings: None Included			
015001115.	Lever Type: Not Applicable			
	Lever Type. Not Applicable			
Basins:	Tap Hole: One Taphole	Chain Stay Hole: No		
	Template: Not Required	Waste Type Req: Slotted		
	Overflow Inc: Not Applicable	Overflow Cover: Yes		
	Inner Bowl Depth (mm): 125m			