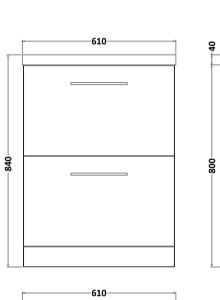
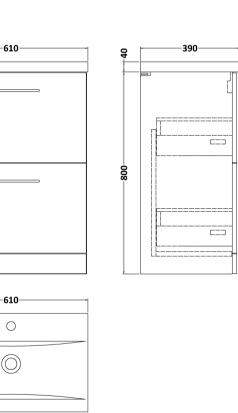
Sales Code: ARN1333A **Description:** 600 Fs 2-Drawer Vanity & Basin 1



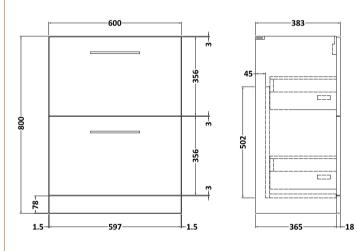




Packaging Details

Barcode: 5056462666747 Sales Code: NVF1333 Description: 600 Fs 2-Drawer Unit (365 Deep)





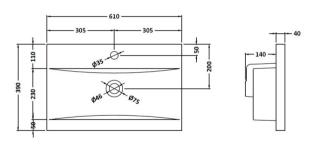
| Product Dimensions | | | |
|--------------------------|--------------------------------|--|--|
| Height (mm): | 800 | | |
| Width (mm): | 600 | | |
| Depth (mm): | 383 | | |
| Nett Weight (kg): | 26 | | |
| Packaging Dimensions | | | |
| Height (mm): | 835 | | |
| Width (mm): | 632 | | |
| Depth (mm): | 391 | | |
| Gross Weight (kg): | 26.5 | | |
| Packaging Data | | | |
| Box Colour: | Brown Cardboard Box - Printed | | |
| Box Qty: | 0 | | |
| Label Size: | 0 x 0 | | |
| Label Colour: | Not Applicable | | |
| Label Qty: | 0 | | |
| Outer Box Dimensions (If | Applicable) | | |
| Height (mm): | | | |
| Width (mm): | | | |
| Depth (mm): | | | |
| Gross Weight (kg): | | | |
| Barcode: | 5056462660653 | | |
| Product Details | | | |
| Country of Origin: | China | | |
| Fitting Instruction: | No | | |
| CE Certification: | N/A | | |
| FSC Certified Materials: | Yes | | |
| Colour: | Gloss Mid Grey | | |
| Construction Method: | Cam & Wood Dowel | | |
| Construction Type: | Rigid | | |
| Cabinet Finish: | MFC Painted Gloss | | |
| Fascia Finish: | Mdf Painted Gloss | | |
| Cabinet Thickness (mm): | 16 | | |
| Fascia Thickness (mm): | 18 | | |
| Drawer Included: | Yes | | |
| Drawer Type: | 80mm High Metal S/C Inc Galler | | |
| No of Shelves: | 0 | | |
| Hinge Type: | Not Applicable | | |
| Hinge Included: | Not Applicable | | |
| Adjustable Legs: | No, Not Required | | |
| Fixings Included: | Yes | | |
| Handle Style: | Contemporary | | |
| Waste Shroud: | Yes | | |
| Handle Included: | Yes, Supplied | | |

D-Shape

Handle Type:

Sales Code: NVM013 Description: 600 Mid-Edged Basin 1 Th





| Product Dime | ısions | | |
|---------------------|---|----------------|------------------------------|
| Height (mm): | | 180 | |
| Width (mm): | | 610 | |
| Depth (mm): | | 390 | |
| Nett Weight (kg): | | 11 | |
| Packaging Din | nensions | | |
| Height (mm): | | 200 | |
| Width (mm): | | 410 | |
| Depth (mm): | | 630 | |
| Gross Weight (kg |): | 11 | |
| Packaging Dat | a | | |
| Box Colour: | | Brown Car | dboard Box - Printed |
| Box Qty: | | 1 | |
| Label Size: | | 100 x 50 | |
| Label Colour: | | White Labe | el |
| Label Qty: | | 2 | |
| Outer Box Din | nensions (If Ap | plicable) | |
| Height (mm): | • | | |
| Width (mm): | | | |
| Depth (mm): | | | |
| Gross Weight (kg |): | | |
| Barcode: | | 505536904 | 3415 |
| Product Detail | s | | |
| Country of Origin | 1: | China | |
| Fitting Instruction | 1: | No | |
| Certification: | CE: No | WRAS: N/A | A WRAS No: N/A |
| Product Material: | | Vitreous Ch | nina |
| Fixing Supplied: | | No | |
| | | | |
| Pans/Bidets: | Trap Style: Not | Applicable | Includes Seat: Not Applicabl |
| I tills/ Diaces. | Trup Style: Not | , ippricable | merades seat. Not Applicable |
| Seats: | Seat Type: Not | Annlicable | Material: Not Applicable |
| | | Applicable | Hinge Type: Not Applicable |
| | Hinge Material: | | |
| | | TTOTAPPHEADIG | |
| Cisterns: | Operating Type: | Not Applicable | le Fittings: Not Applicable |
| Cisteriis. | Operating Type: Not Applicable Fittings: Not Applicable Lever Type: Not Applicable | | |
| | Level Type: NO | т Аррисавие | |
| Basins: | Tap Hole: One | Taphole | Chain Stay Hole: No |
| | Template: Not F | | Waste Type Req: Slotted |
| | Overflow Inc: Ye | | Overflow Cover: Yes |
| | Inner Bowl Dept | | |