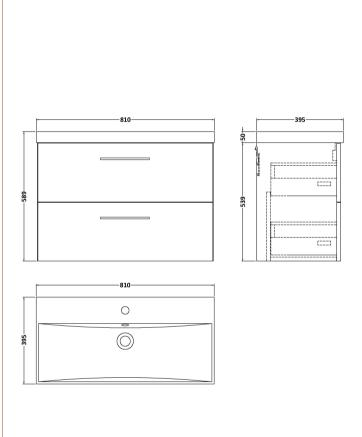
## TECHNICAL DATA SHEET

## ROXOR

Sales Code: ARN1326D Description: 800 Wh 2-Drawer Vanity & Basin 3



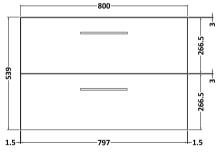


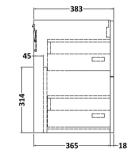
	ıg De	

Barcode: 5056462669106

Sales Code: NVF1326 Description: 800 Wh 2-Drawer Unit (365 Deep)







Handle Included:

Handle Type:

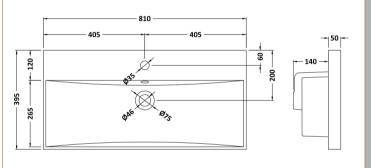
Product Dimensions	
Height (mm):	539
Width (mm):	800
Depth (mm):	383
Nett Weight (kg):	33.5
Packaging Dimensions	
Height (mm):	560
Width (mm):	820
Depth (mm):	405
Gross Weight (kg):	34
Packaging Data	
Box Colour:	Brown Cardboard Box - Printed
Box Qty:	0
Label Size:	0 x 0
Label Colour:	Not Applicable
Label Qty:	0
Outer Box Dimensions (If A	Applicable)
Height (mm):	
Width (mm):	
Depth (mm):	
Gross Weight (kg):	
Barcode:	5056462658087
Product Details	
Country of Origin:	China
Fitting Instruction:	No
CE Certification:	N/A
FSC Certified Materials:	Yes
Colour:	Gloss Mid Grey
Construction Method:	Cam & Wood Dowel
Construction Type:	Rigid
Cabinet Finish:	MFC Painted Gloss
Fascia Finish:	Mdf Painted Gloss
Cabinet Thickness (mm):	16
Fascia Thickness (mm):	16
Drawer Included:	Yes
Drawer Type:	80mm High Metal S/C Inc Galler
No of Shelves:	0
Hinge Type:	Not Applicable
Hinge Included:	Not Applicable
Adjustable Legs:	No, Not Required
Fixings Included:	Yes
Handle Style:	Contemporary
Waste Shroud:	Yes

Yes, Supplied

D-Shape

Sales Code: NVM035 Description: 800 Thin Edged Basin 1Th





D I (D'	•
<b>Product Dime</b>	
Height (mm):	170
Width (mm):	810
Depth (mm):	395
Nett Weight (kg)	
Packaging Dir	
Height (mm):	190
Width (mm):	830
Depth (mm):	415
Gross Weight (kg	
Packaging Da	
Box Colour:	Brown Cardboard Box
Box Qty:	1
Label Size:	100 x 50
Label Colour:	White Label
Label Qty:	2
Outer Box Dir	mensions (If Applicable)
Height (mm):	
Width (mm):	
Depth (mm):	
Gross Weight (kg	
Barcode:	5056211853435
<b>Product Detai</b>	ls
Country of Origin	n: China
Fitting Instructio	n: No
Certification:	CE: No WRAS: N/A WRAS No: N/A
Product Material	: Vitreous China
Fixing Supplied:	No
Pans/Bidets:	Trap Style: Not Applicable Includes Seat: Not Applicable
Seats:	Seat Type: Not Applicable Material: Not Applicable
Scats.	Function: Not Included Hinge Type: Not Relevant
	Hinge Material: Not Applicable
	Timge material. Not Applicable
G* /	O C T Mathematically P'C N   1   1   1
Cisterns:	Operating Type: Not Applicable Fittings: None Included
	Lever Type: Not Applicable
Basins:	Tap Hole: One Taphole Chain Stay Hole: No
	Template: Not Required Waste Type Req: Slotted
	Overflow Inc: Not Applicable Overflow Cover: Yes
	Inner Bowl Depth (mm): 125mm