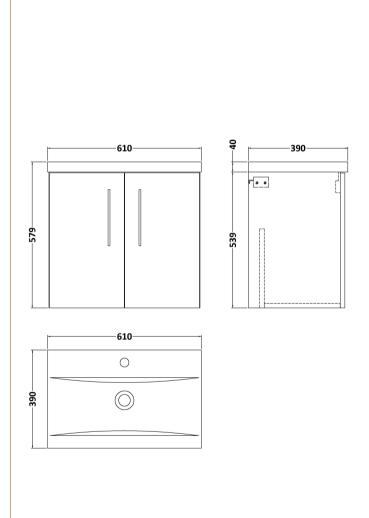
TECHNICAL DATA SHEET

ROXOR

Sales Code: ARN1323A Description: 600 Wh 2-Door Vanity & Basin 1



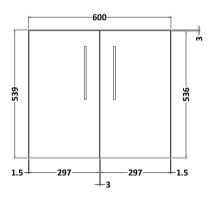


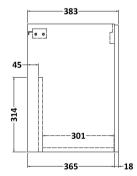
Packaging Details

Barcode: 5056462667829

Sales Code: NVF1323 Description: 600 Wh 2-Door Unit (365 Deep)







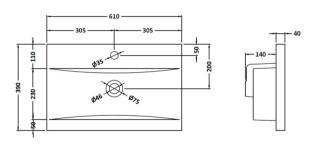
Handle Type:

539 600 383 14.2 560 620 405 14.7 Brown Cardboard Box - Printed 0 0 x 0 Not Applicable 0	
383 14.2 560 620 405 14.7 Brown Cardboard Box - Printed 0 0 x 0 Not Applicable	
14.2 560 620 405 14.7 Brown Cardboard Box - Printed 0 0 x 0 Not Applicable	
560 620 405 14.7 Brown Cardboard Box - Printed 0 0 x 0 Not Applicable	
620 405 14.7 Brown Cardboard Box - Printed 0 0 x 0 Not Applicable	
620 405 14.7 Brown Cardboard Box - Printed 0 0 x 0 Not Applicable	
405 14.7 Brown Cardboard Box - Printed 0 0 x 0 Not Applicable	
Brown Cardboard Box - Printed 0 0 x 0 Not Applicable	
Brown Cardboard Box - Printed 0 0 x 0 Not Applicable	
0 0 x 0 Not Applicable	
0 0 x 0 Not Applicable	
0 x 0 Not Applicable	
Not Applicable	
0	
Applicable)	
Tr ····································	
5056462658032	
China	
No	
N/A	
Yes	
Gloss Mid Grey	
Cam & Wood Dowel	
Rigid	
MFC Painted Gloss	
Mdf Painted Gloss	
16	
16	
No	
Not Applicable	
0	
95 Degree Soft Close	
Yes, Supplied	
No, Not Required	
Yes	
Contemporary	
No	
Yes, Supplied	

D-Shape

Sales Code: NVM013 Description: 600 Mid-Edged Basin 1 Th





Product Dime	ısions		
Height (mm):		180	
Width (mm):		610	
Depth (mm):		390	
Nett Weight (kg):		11	
Packaging Din	nensions		
Height (mm):		200	
Width (mm):		410	
Depth (mm):		630	
Gross Weight (kg):	11	
Packaging Dat	a		
Box Colour:		Brown Car	dboard Box - Printed
Box Qty:		1	
Label Size:		100 x 50	
Label Colour:		White Labe	el
Label Qty:		2	
Outer Box Din	nensions (If Ap	plicable)	
Height (mm):	•		
Width (mm):			
Depth (mm):			
Gross Weight (kg):		
Barcode:		505536904	3415
Product Detail	s		
Country of Origin	1:	China	
Fitting Instruction	1:	No	
Certification:	CE: No	WRAS: N/A	A WRAS No: N/A
Product Material:		Vitreous Ch	nina
Fixing Supplied:		No	
Pans/Bidets:	Trap Style: Not	Applicable	Includes Seat: Not Applicabl
I tills/ Diaces.	Trup Style: Not	, ippricable	merades seat. Not Applicable
Seats:	Seat Type: Not	Annlicable	Material: Not Applicable
		Applicable	Hinge Type: Not Applicable
	Hinge Material:		
		TTOTAPPHEADIG	
Cisterns:	Operating Type:	Not Applicable	le Fittings: Not Applicable
Cisteriis.	Operating Type: Not Applicable Fittings: Not Applicable Lever Type: Not Applicable		
	Level Type: NO	т Аррисавие	
Basins:	Tap Hole: One	Taphole	Chain Stay Hole: No
	Template: Not F		Waste Type Req: Slotted
	Overflow Inc: Ye		Overflow Cover: Yes
	Inner Bowl Dept		