






Geberit installation frame for shower surfaces Setaplano, over 100 cm, for 6 feet









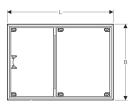












Application purposes

- For installation of Geberit shower surfaces Setaplano inside builings
- For floor constructions up to top edge of the finished floor 6– 25 cm
- For installation before or after introduction of the screed

Characteristics

- Premounted sound insulation insert
- Premounted retainer for foot fastener

- Premounted retainer for trap holder
- · Height-adjustable from the top

Technical data

Material Steel powder-coated

Scope of delivery

• 2 prefabricated shuttering panels

To order additionally

• Shower surface Setaplano

Art. no.	В	Н	L
154.464.00.1	80 cm	3 cm	120 cm
154.466.00.1	80 cm	3 cm	140 cm
154.473.00.1	90 cm	3 cm	120 cm
154.475.00.1	90 cm	3 cm	140 cm
154.482.00.1	100 cm	3 cm	120 cm
154.484.00.1	100 cm	3 cm	140 cm

Accessories

• Foot extension set for Geberit installation frame for shower surface Setaplano





- For these installation frames order an installation set with 6 feet
- The installation manuals for the Geberit shower surface Setaplano and the Geberit installation frame for shower surfaces Setaplano are enclosed with the respective shower drains.
- To achieve depth of 6cm the cross-floor installation set must be used to reach a trap below floor level

Created with Geberit online product catalogue - 21/06/2018