Hand Crank Hose Reels | Series C

Light Industrial Hand Crank Hose Reels

Reelcraft's Series C hose reels are designed for lighter-duty applications that require longer lengths of hose. The Series C incorporates a balanced brass swivel, brass inlet, lighter weight components and forwardthinking design. Reels in this family benefit from a tough, corrosionresistant powder coat paint. All reels feature a drag break to prevent de-spooling when reel is not in use.

Series CU Air/Water - 3/8", 1/2" I.D.

Series CU features our most rigid base design in this series and supports the reel on either side.

Series CT Air/Water/Pressure Wash - 3/8", 1/2" I.D.

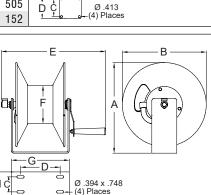
The Series CT frame features a tubular design. The inlet is fed through the center of the tube frame, protecting the inlet hose and creating a cleaner look over all.

Series CM Pressure Wash - 3/8" I.D. Series CM reels offer the greatest amount of flexibility in this series by featuring a modular mounting platform. Reelcraft can configure custom mounts upon request or the customer may

choose to supply their own.



Dimensions - Series CU												
	1		2		3		4					
	in	mm	in	mm	in	mm	in	mm				
A	11 ¹ /2	292	11 ¹ /2	292	14 ³ /8	365	14 ³ /8	365				
B	10 ¹ / ₂	267	10 ¹ /2	267	13 ¹ /4	337	13 ¹ /4	337				
C	2	51	2	51	2 ³ /8	60	2 ³ /8	60				
D	6 ⁵ /8	168	11 ¹ /8	283	6 ¹ /4	159	10 ¹ /4	260				
Ε	16 ³ /4	425	21 ¹ /8	537	16 ³ /4	425	207/8	530				
F	4	102	4	102	6	152	6	152				
G	9 ³ /8	238	13 ⁷ /8	352	9 ¹ / ₄	235	13 ¹ /4	337				
H	33/8	86	3 ³ /8	86	4	102	4	102				



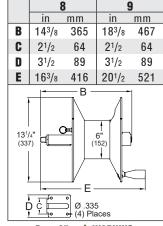
CT6100HN

CU6050LN

В

20

Model w/o hose	Shipping Weight		Hose I.D.		Hose O.D.		Hose Length		Pressure		NPT(F) Reel Outlet	NPT(F) Reel Inlet	Size Index
W/U IIUSC	lbs	kg	in	mm	in	mm	ft	m	psi	bar	in	in	#
Low Pressure Air/Water Reels Maximum temperature 150 °F (65 °C)													
CU6050LN 🕮 🔶	12	5	3/8	10	.600	15	50	15	300	21	3/8	3/8	1
CU6100LN 🕮	16	7	3/8	10	.600	15	100	30	300	21	3/8	3/8	2
CU8050LN 🛺	13	6	1/2	13	.750	19	50	15	300	21	1/2	1/2	3
CU8100LN 🛺 🕽	20	9	1/2	13	.750	19	100	30	300	21	1/2	1/2	4
CT6050LN 🛺	13	6	3/8	10	.600	15	50	15	300	21	1/2	1/2	5
CT6100LN 🛺	17	7.5	3/8	10	.600	15	100	30	300	21	1/2	1/2	6
CT8050LN 🛺	13	6	1/2	13	.750	19	50	15	300	21	1/2	1/2	5
CT8100LN 🛺 🕽	17	7.5	1/2	13	.750	19	100	30	300	21	1/2	1/2	6
High Pressure W	Maximum temperature 210 °F (99 °C)												
CT6050HN 🕮	13	6	3/8	10	.730	19	50	15	5000	345	3/8	1/2	5
CT6100HN 🕮	17	7.5	3/8	10	.730	19	100	30	5000	345	3/8	1/2	6
CTJ6200HN 💵	28	13	3/8	10	.730	19	200	61	5000	345	3/8	1/2	7
CM6050HN 💵	14	6.5	3/8	10	.730	19	50	15	5000	345	3/8	1/2 (M)	8
CM6100HN 🕮	18	8	3/8	10	.730	19	100	30	5000	345	3/8	1/2 (M)	9
Reels are supplied without hose.													



Dimensions - Series CM

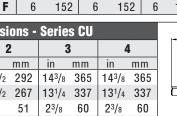
Prop 65: 🛕 WARNING: Cancer and Reproductive Harm www.P65Warnings.ca.gov.

Models listed with an icon can ship same day upon request when the order is received by 1:00 PM Eastern Time for quantities of 10 or fewer. Indiana Warehouse 🕦 California Warehouse 🛛 🔶 Canadian Warehouse

🕦 Indiana & California Warehouses

Customer Service: 1.855.634.9109

All Other Calls: 1.800.444.3134



Dimensions - Series CT

in

15⁵/8

13¹/4

3¹/₂

4¹/₄

19¹/₂

5

mm

397

337

89

108

394

in

15⁵/8

13¹/4

3¹/₂

4¹/₄

15¹/₂

A

B

C

D

Е

6

mm

397

337

89

108

495

7

mm

406

127

152

in

19⁷/8 505

16

5

6

197/8 505