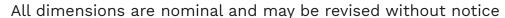
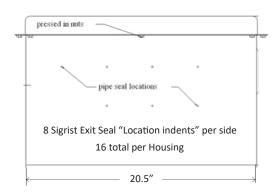
# **Submittal**

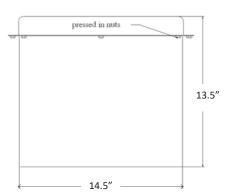




# Model AL-201412 & ALTC-M18 Medium Pipe Chase Housing & 18" Curb







### Pipe Chase Housing & Curb

Shown above with 4 Sigrist Exit Seals™ installed (Sigrist Exit Seals™ available in sizes 1/4″ to 15/8″ OD)

Max. number of Sigrist Exit Seals™ is 16. (8 Sigrist Exit Seal per front and back)

Model #	Description	Length	Width	Height
AL-201412	Housing	20.5"	14.5"	13.5"
ALTC-M18	Curb	18.5"	12.5"	18"

**Note:** Overall height of the Pipe Chase Housing mounted on top of the Sigrist Curb is 28.5" tall - There is a 3" skirt/overlap from the Pipe Chase Housing down over the top of the curb.

\*\*\* Dimensions are nominal and may be revised without notice

# **Specifications - Pipe Chase Housing**

.080 aluminum (Body and lid)

UV protected powder coating - Housing only

Full thermal break interior with gaskets and insulation

Stainless steel fasteners

Housing has Exit Seal locater/starter dimples

### **Specifications - Curb**

.080 aluminum - non finished exterior

Full thermal break interior (Insulation pad)

## Specifications - Sigrist Exit Seal™

Injection molded ABS - Schedule-80 performance

Color: White

Sizes: 11 pathway sizes (.25" through 1 5/8" OD line sizes)

