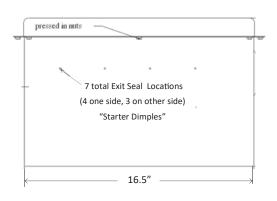
Submittal

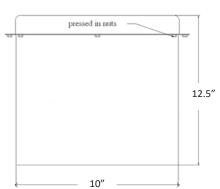




Model AL-161010 & AL-158 Small Pipe Chase Housing & 14" Curb







Pipe Chase Housing & Curb

Shown above with 4 Sigrist Exit Seals™ installed (Sigrist Exit Seals™ available in sizes 1/4" to 15/8" OD)

Max. number of Sigrist Exit Seals[™] is 7 (4 on one side and 3 on the other)

Model #	Description	Length	Width	Height
AL-161010	Housing	16.5"	10"	12.5"
AL-158C	Curb	14.5"	8"	14"

Note: Overall height of the Pipe Chase Housing mounted on top of the Sigrist Curb is 23.5" tall - There is a 3" skirt/overlap from the Pipe Chase Housing down over the top of the curb.

Specifications - Pipe Chase Housing

.080 aluminum (Body and lid)

UV protected powder coating

Full thermal break interior with gaskets and insulation

Stainless steel fasteners

Housing has Exit Seal locater/starter dimples

Specifications - Curb

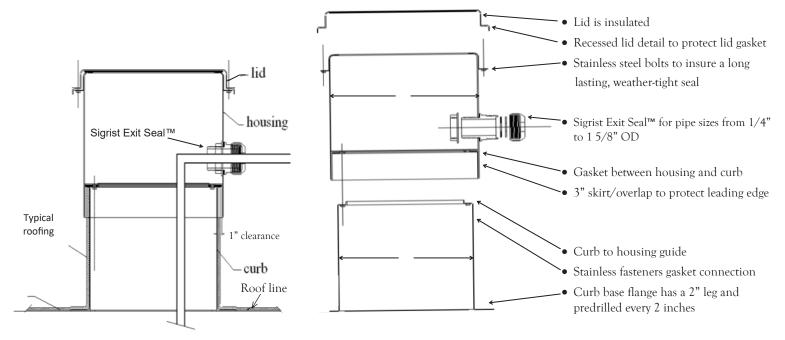
.080 aluminum - non finished exterior
Full thermal break interior (Insulation pad)

Specifications - Sigrist Exit Seal™

Injection molded ABS - Schedule-80 performance

Color: White

Sizes: 11 pathway sizes (.25" through 1 5/8" OD line sizes)





^{***} Dimensions are nominal and may be revised without notice