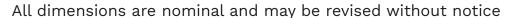
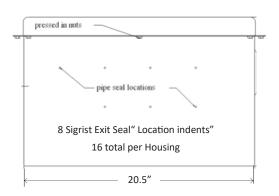
Submittal

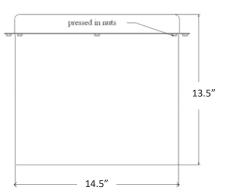




Model AL-201412 & AL-1014 Medium Pipe Chase Housing & 14" Curb







Pipe Chase Housing & Curb

Shown above with 4 Sigrist Exit Seals™ installed (Sigrist Exit Seals™ available in sizes 1/4″ to 15/8″ OD)

Max. number of Sigrist Exit Seals™ is 16. (8 Sigrist Exit Seal per front and back)

| Model # | Description | Length | Width | Height |
|-----------|-------------|--------|-------|--------|
| AL-201412 | Housing | 20.5" | 14.5" | 13.5" |
| AL-1014 | Curb | 18.5" | 12.5" | 14" |

Note: Overall height of the Pipe Chase Housing mounted on top of the Sigrist Curb is 24.5" tall - There is a 3" skirt/overlap from the Pipe Chase Housing down over the top of the curb.

Specifications - Pipe Chase Housing

.080 aluminum (Body and lid)

UV protected powder coating - Housing only

Full thermal break interior with gaskets and insulation

Stainless steel fasteners

Housing has Exit Seal locater/starter dimples

Specifications - Curb

.080 aluminum - non finished exterior

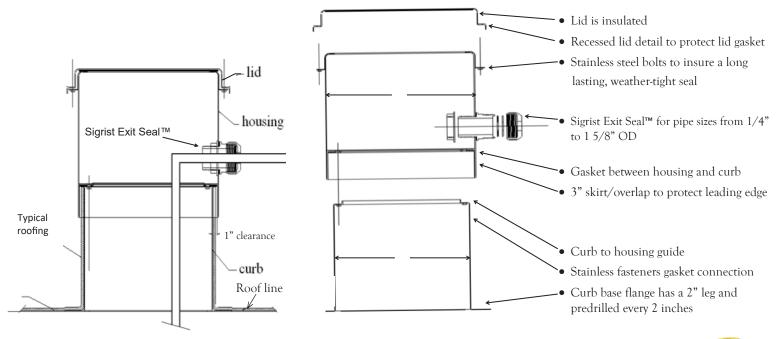
Full thermal break interior (Insulation pad)

Specifications - Sigrist Exit Seal™

Injection molded ABS - Schedule-80 performance

Color: White

Sizes: 11 pathway sizes (.25" through 15/8" OD line sizes)





^{***} Dimensions are nominal and may be revised without notice