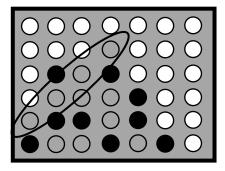


4 in a row horizontally

4 in a row vertically



4 in a row diagonally

To start another game clear the board of coins by sliding out the bottom bar and let the coins drop out. Be sure to slide the bottom bar back in to place before starting another game.

USE AND CARE:

YardGames.com Giant 4 sets are made with finished wood. For best use, keep sets stored indoors in a dry area.


Adult supervision is required for children playing this game.

For more information or to order replacement parts, visit www.yardgames.com



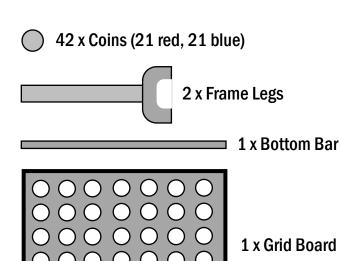


Instructions



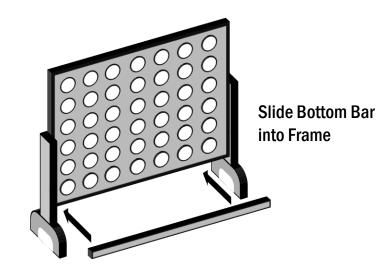


SET INCLUDES:



GAME SETUP:





HOW TO PLAY:

Each player/team splits up the coins. One player gets all blue coins, the other player gets all red coins.

The player with the closest birthday to today's date determines which player plays first. The player starting the first game will play second in the next game.

Players alternate turns dropping a coin into any slot on the top of the grid.

Play alternates until one player gets four coins of their color in a row. The four in a row can be horizontal, vertical, or diagonal. See examples on the next page.

WINNING THE GAME:

Be the first player to get four coins in a row and you win!

