

PG-12V75 FR 12 Volt 80 AH @ 20-hr. rate 75 AH @ 10-hr. rate

Rechargeable Sealed Lead Acid Battery
Designed for Cyclic, Standby, and Solar Applications

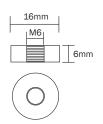




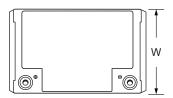


Terminals (mm)

• T6: Threaded insert w. 6 mm stud fastener



Physical Dimensions: in (mm)







L: 13.70 (348) W: 6.57 (167) H: 7.00 (178) HT: 6.73 (171)

Tolerances are +/- 0.04 in. (+/- 1mm) and +/- 0.08 in. (+/- 2mm) for height dimensions. All data subject to change without notice.

Features

- Long Service Life Thick plate design and efficient gas recombination yield a service life expectancy of up to 10 years in standby mode.
- Low Internal Resistance Superb high-rate discharge characteristics ensure reliable performance in UPS and Telecom applications.
- Maintenance-Free, Non-Spillable Proven VRLA technology guarantees safe operation without maintenance and 'nonrestricted article' status for transportation.
- Handles Integral carrying handles.
- Low Self-Discharge Lead-calcium alloy grids and use of high purity lead account for superior shelf-life characteristics permitting storage for extended periods of time.
- Designed-In Reliability Cutting-edge manufacturing and process control combined with meticulous quality assurance procedures guarantee consistent and dependable

Performance Specifications

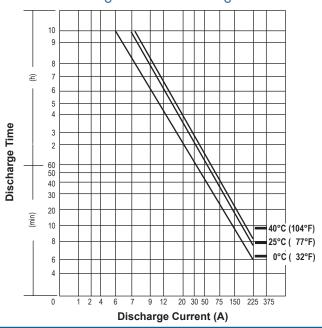
Nomino	ıl Voltage	12 volts (6 cells)
Nomino	ıl Capacity	
20-hr.	(4.00A to 10.80 volts)	80.0 AH
10-hr.	(7.5A to 10.80 volts)	75.0 AH
8-hr.	(9A to 10.50 volts)	72.0 AH
5-hr.	(12.90A to 10.50 volts)	64.5 AH
3-hr.	(19.50A to 10.50 volts).	58.5 AH
1-hr.	(45.0A to 9.60 volts)	45.0 AH
Approx	imate Weight	51.0 lbs. (23.1 kg)
Energy	Density (10-hr. rate)	1.43 W-h/in3 (87.17 W-h/l)
Specific	Energy (10-hr. rate)	17.65 W-h/lb (38.91 W-h/kg)
Internal	Resistance (approx.)	6.5 milliohms
Max Sh	ort-Duration Discharge	e Current (10 Sec.) 450 amps
Shelf Lif	fe (% of nominal capacity	at 68°F (20°C))
1 Mor	nth	97%
3 Mor	nths	91%
6 Mor	nths	83%
Operati	ng Temperature Range	e
Charg	e	4°F (-20°C) to 122°F (50°C)
Discho	arge	40°F (-40°C) to 140°F (60°C)
Case	ABS P	lastic (UL94 V-O flame retardant)

Power-Sonic ChargersPSC-1210000A-C



Constant Current & Power Discharge Ratings															
MODEL	FINAL VOLTAGE	AMPS/WATTS PER CELL @ 25° C													
		5 MIN		10 MIN		15 MIN		20 MIN		30 MIN		45 MIN		60 MIN	
		Α	W	Α	W	Α	W	Α	W	Α	W	Α	W	Α	W
PG-12V75 FR	1.80	145	458	124	326	108	262	95	212	<i>7</i> 8	160	56	121	45	98
	1.75	166	470	135	335	118	268	105	218	83	165	61	125	46	100
	1.67	190	514	155	357	135.5	274	114	230	87.5	1 <i>7</i> 2	60.5	129	45	104
	1.60	235	528	174	366	140	285	115	236	86.3	1 <i>7</i> 8	60	132	44.5	106

Discharge Time vs. Discharge Current



Charging

Cycle Applications: Limit initial current to 20.0A. Charge until battery voltage (under charge) reaches 14.4 to 14.7 volts at 68°F (20°C). Hold at 14.4 to 14.7 volts until current drops to under 750mA. Battery is fully charged under these conditions, and charger should be disconnected or switched to "float" voltage.

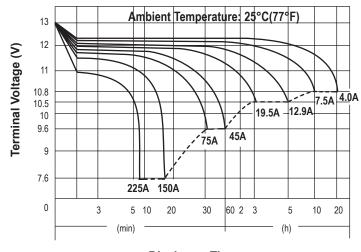
"Float" or "Stand-By" Service: Hold battery across constant voltage source of 13.5 to 13.8 volts continuously. When held at this voltage, the battery will seek its own current level and maintain itself in a fully charged condition.

Note: Due to the self-discharge characteristics of this type of battery, it is imperative that they be charged within 6 months of storage, otherwise permanent loss of capacity might occur as a result of sulfation.

Chargers

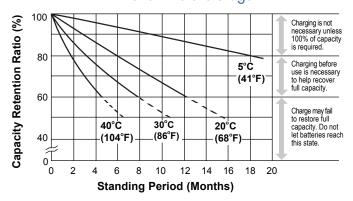
Power-Sonic offers a wide range of chargers suitable for batteries up to 100AH. Please refer to the Charger Selection Guide in our specification sheets for "C-Series Switch Mode Chargers" and "Transformer Type A and F Series". Please contact our Technical department for advice if you have difficulty in locating suitable models.

Discharge Characteristics



Discharge Time

Shelf Life & Storage



Further Information

Please refer to our website www.power-sonic.com for a complete range of useful downloads, such as product catalogs, material safety data sheets (MSDS), ISO certification, etc..

Contact Information www.power-sonic.com DOMESTIC SALES CUSTOMER SERVICE TECHNICAL SUPPORT INTERNATIONAL SALES

Tel: +1-619-661-2020 Tel: +1-619-661-3650 Tel: +1-619-661-3648 Tel: +1-619-661-3650 Tel: +1-619-661-3648 Tel: +1-619-661-368 Tel: +1-619-661-368 Tel: +1-619-661-368 Tel: +1-619-661-368 Tel: +1-619-661-368 Tel: +1-619-61

TECHNICAL SUPPORT Tel: +1-619-661-2020 Fax: +1-619-661-3648 support@power-sonic.com INTERNATIONAL SALES
Tel: +1-650-364-5001
Fax: +1-650-366-3662
international-sales@power-sonic.com

CORPORATE OFFICE • 7550 Panasonic Way • San Diego, CA 92154 • USA • Tel: +1-619-661-2020 • Fax: +1-619-661-3650