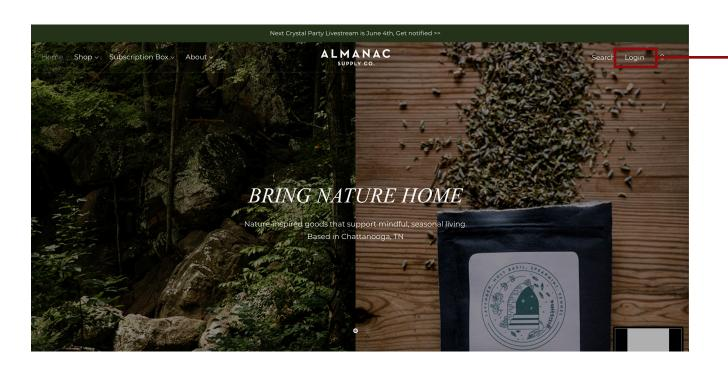
HOW TO UPDATE, EDIT, AND/OR CANCEL YOUR SUBSCRIPTION

ALMANAC SUPPLY CO.

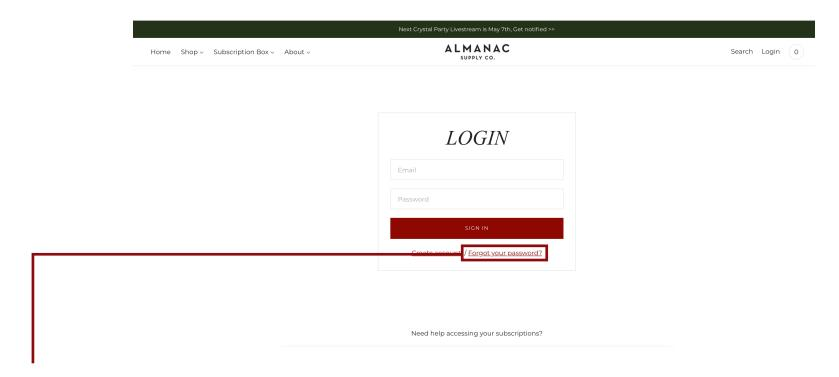
How to manage subscriptions in your account:

Visit our site at almanacsupplyco.com



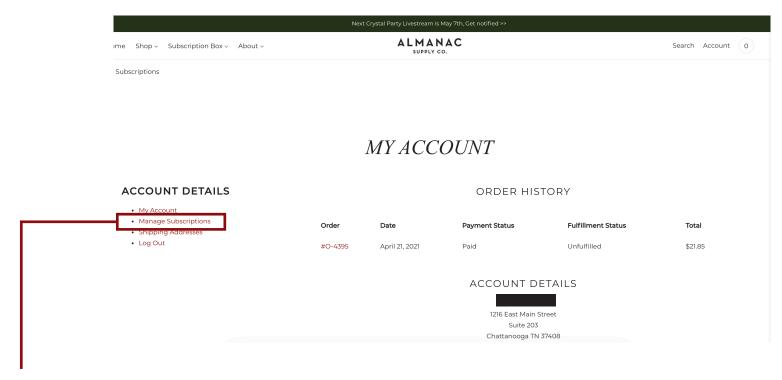
Click here to access the account login screen.

Enter your email + password, then click the red sign in button



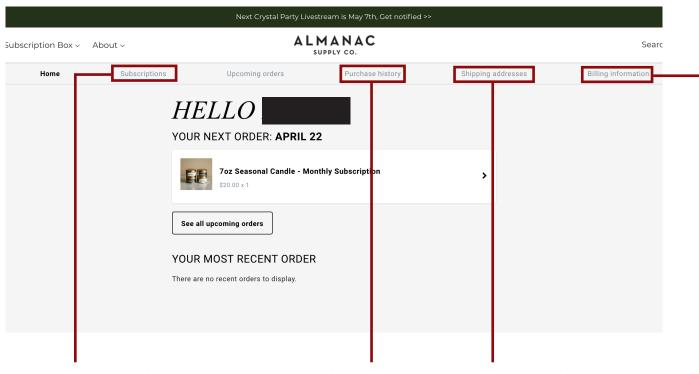
Click here if you forgot your password + need to reset it.

Select manage subscriptions from the left hand menu



Click here to access your subscription(s).

Select your upcoming order(s) to view details or edit your order(s).



You can also cancel your subscription, view your subscription history, update your shipping address, and update your billing information.

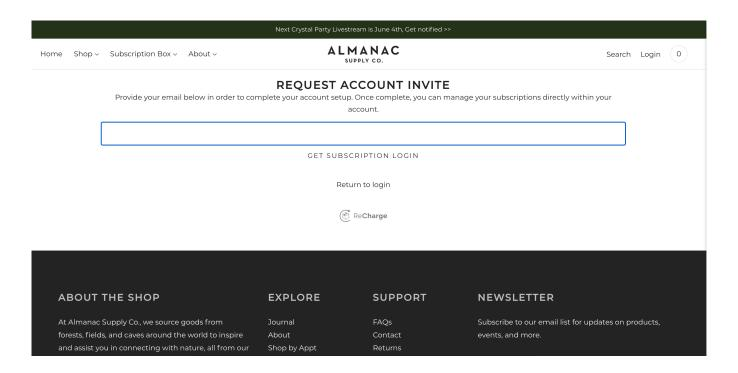
How to manage your subscription if you don't have an account:

Visit our site at almanacsupplyco.com and select login to access the log in

Home Shop v Subscription Box v About v	ALMANAC SUPPLY CO.	Search Login
	LOGIN	
	Email	
	Password SIGN IN	
	Create account / Forgot your password?	
	Need help accessing your subscriptions?	

Click here to set up your account + link your subscription(s).

Enter the email associated with your subscription and click get subscription login.



Check your email and follow the instructions to create your account.