LUNCH SET

ONLY \$9.99

49" Outdoor Signage - 49XS2E 55" Outdoor Signage - 55XS2E

Outstanding Visiblity with Quiet Operation

XS series

Easily installed in store windows, LG's XS series of window facing digital signage captivates customers with its vivid image quality and quiet operation. The XS series helps businesses enhance their brand image while enriching the customers' shopping experience.



Outstanding Visiblity with Quiet Operation XS series

Outstanding Visibility



High Brightness

With a great brightness of 2,500 cd/m², XS series clearly delivers contents and attracts public attention, which is the ultimate display for outdoor visibility.





Visible with Polarized Sunglasses

QWP* technology enables clear visibility even when the viewer is wearing polarized sunglasses.



* Quarter Wave Plate

•••KniTec

(866) 469-7111 toll free

sales@knitec.com

www.knitec.com

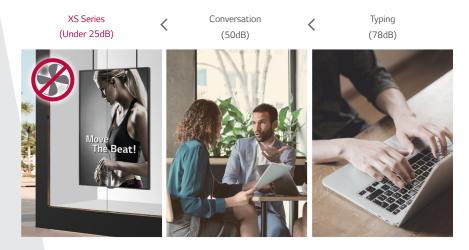
Outstanding Visiblity with Quiet Operation XS series

Quiet Operation



Fan-less Design

By eliminating the need for a cooling fan, we have made the XS series an ideal choice for the in-window environment. Its operating noise level is under 25dB, which is quieter than that of typical daily conversation.



Space Efficiency



Slim Design

Thanks to its thin depth, the XS series takes up minimal space, which leads to space efficiency in an in-window environment.



Outstanding Visiblity with Quiet Operation XS series

User Convenience



High-Performance with webOS

The Quad Core SoC* technology can execute several tasks at the same time without a separate media player. In addition, webOS 3.0 platform enhances user convenience with intuitive UI and simple app develoment tools.



Smart Brightness Control

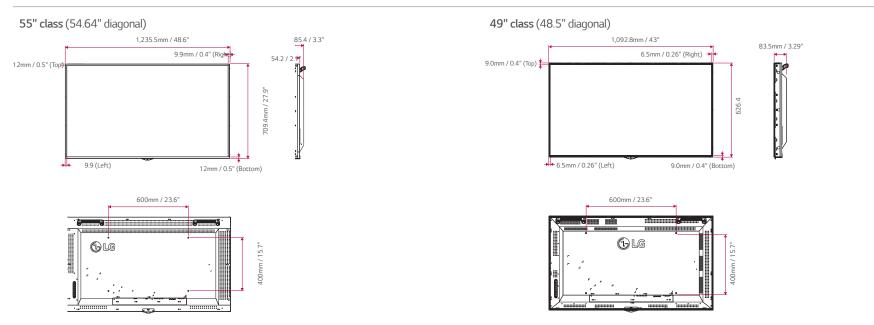
The auto brightness sensor and preset time scheduler save power consumption by adjusting the brightness.





Dark

Dimensios



Connectivity

55"/49"

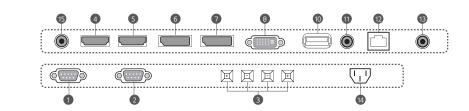
 Π RS 232C IN
 G DP IN
 Π AUDIO IN (PC)

 P RS 232C OUT
 P DP OUT
 D LAN

 S SPEAKER OUT (8 Ω)
 B DVI-D IN
 B PIXEL SENSOR

 HDMI IN 1
 S SD CARD
 A C IN

 HDMI IN 2
 IU USB IN
 IS IR & LIGHT SENSOR



55VC2E

10VC2E

-				-			. •			
<u> </u>	n	0	~	ifi	~	<u>- 1</u>		n	n	~
2	U	С	L			α.		U	L L	2
_	-	_	-		_		_	_		_

specific	acions		55XS2E	49XS2E			
	Screen Size		55" class (54.64" diagonal)	49" class (48.5" diagonal)			
	Panel Technology		IPS, M+ (WRGB)	IPS, M+ (WRGB)			
PANEL	Aspect Ratio		16:9	16:9			
	Native Resolution		1,920 × 1,080 (FHD)	1,920 × 1,080 (FHD)			
	Brightness		2,500 cd/m ² (Typ.), 2,250 cd/m ² (Min.)	2,500 cd/m ² (Typ.), 2,250 cd/m ² (Min.)			
	Contrast Ratio		1,000:1	1,000:1			
	Viewing Angle (H x V)		178 x 178	178 x 178			
	Surface Treatment		AGLR (Haze 3%), QWP	AGLR (Haze 3%), QWP			
	Lifetime		50,000 Hrs	50,000 Hrs			
	Operation Hours		24 Hrs	24 Hrs			
	Orientation		Landscape & Portrait	Landscape & Portrait			
CONNECTIVITY	Input		HDMI(2), DP, DVI-D, Audio, USB	HDMI(2), DP, DVI-D, Audio, USB			
	Output		DP, Externel Speaker (L/R)	DP, Externel Speaker (L/R)			
	External Control		RS232C In/out, RJ45 In, IR Receiver In, Pixel Sensor In	RS232C In/out, RJ45 In, IR Receiver In, Pixel Sensor In			
DUVCICAL	Bezel Color		Black	Black			
	Bezel Width		12.0 mm (T/B), 9.9 mm (L/R)	9 mm (T/B), 6.5 mm (L/R)			
	Monitor Dimensior	n (W x H x D)	1,235.5 x 709.4 x 85.4 mm	1,092.8 x 626.4 x 83.5 mm			
	Weight (Head)		26.7 kg (TBD)	21.2 kg (TBD)			
STEELINGARDIN	Carton Dimensions	s (W x H x D)	1,344 x 215 x 820 mm	1,194 x 175 x 760 mm			
	Packed Weight		31.9 kg (TBD)	25.7 kg (TBD)			
	VESA [™] Standard Mount Interface		600 x 400 mm	600 x 400 mm			
SPECIAL FEATURES			Temperature Sensor, Auto Brightness Sensor, Energy Saving, Smart Energy Saving, Tile Mode (Up to 15x15), Natural Mode@Til	le Mode, Source Selection, Brightness/Contrast/Backlight, DPM Select, File Play with USB, Internal Memory, Wi-Fi Dongle Ready			
ENVIRONMENTAL CONDITIONS	Operation Temperature		0°C to 45°C	0°C to 45°C			
	Operation Humidity		10% to 80%	10% to 80%			
POWER	Power Type		Built-In Power	Built-In Power			
	Power Supply		100-240 V-, 50/60 Hz	100-240V~, 50/60Hz			
	Power Ty	p. / Max.	240 W / 250 W (TBD)	190 W / 225 W (TBD)			
	Consumption Sn	nart Energy Saving	140 W (TBD)	85 W			
STANDARD (CERTIFICATION)	Safety		UL / cUL / CB / TUV	UL / cUL / CB / TUV			
	EMC		FCC Class "A" / CE / KC	FCC Class "A" / CE / KC			
	ErP / Energy Star		No / No	No / No			
SOFTWARE COMPATIBILITY	Content Management Software		SuperSign CMS	SuperSign CMS			
	Control and Monitoring Software		SuperSign Link	SuperSign Link			
	Basic		Remote Controller (2 Batteries Included), Power Cord, HDMI Cable, Manual (ESG/EIG), IR Receiver (w/ Ambient Light Sensor)	Remote Controller(2 Batteries Included), Power Cord, HDMI Cable, Manual (ESG/EIG), IR Receiver (w/ Ambient Light Sensor)			
ACCESSORIES	Optional		Landscape Wall Mount (WM-L640V), Portrait Wall Mount (WM-P640V), Pixel Sensor (KT-SPO), Wi-Fi Dongle (AN-WF500)	Landscape Wall Mount (WM-L640V), Portrait Wall Mount (WM-P640V), Pixel Sensor (KT-SP0), Wi-Fi Dongle (AN-WF500)			
WARRANTY	Basic		3 Year Parts & Labor	3 Year Parts & Labor			

ttp://www.lg.com/us/business/commercial-display

Shttp://www.twitter.com/LGCommDisplays

f http://www.facebook.com/LGcommercialdisplays

in http://www.linkedin.com/company/lg-commercial-displays-usa

http://www.youtube.com/lgcommercialdisplayusa

LG may make changes to specifications and product descriptions without notice.

Copyright © 2018 LG Electronics Inc. All rights reserved. "LG Life's Good" is a registered trademark of LG Corp. The names of products and brands mentioned here may be the trademarks of their respective owners. SPEC_XS Series_031844_PR

