



Wolf Creek

Model: FBWCKB



Congratulations on selecting a Playcraft Wolf Creek foosball table. Please contact us via email at support@playcraft.com should you require any assistance

Please carefully read all safety instructions and directions before proceeding

- 1) Your table is designed for use indoors in a climate controlled environment only. Damage can occur if the table is exposed to water, dampness, high humidity, freezing temperatures, etc.
- 2) The foosball table is heavy. Two or more people are required for assembly.
- 3) Only use the table for its intended purpose.
- 4) Damaged or worn parts may be dangerous for users and the integrity of the table. Replace worn or damaged components immediately and do not use the table until any issues have been resolved. For best results, use only spare parts supplied by Playcraft.
- 5) Unauthorized repairs or altering the table's design or functions may be dangerous and will void the warranty.
- 6) Check all screws, bolts, etc. on a regular basis to ensure that they are in good working condition and have not loosened over time.

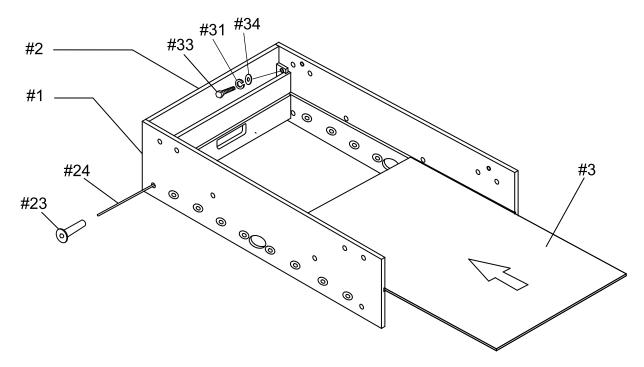


Parts List

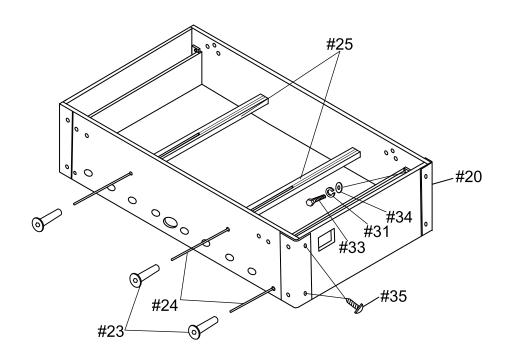
#1	#2	#3	#4	#5
			/:://	
Long-side Panel 2PCS	Short-end Panel 2PCS	Playfield 1PC	Legs Base 2PCS	Legs 2PCS
#6	#7	#8	#9	#10
	The state of the s			
Leg Panels 1PC	Slide Scorers 2PC	1097mm Goalie Rods 2PCS	1271mm 2-Player Rods 2PCS	1142mm 3-Player Rods 2PCS
#11	#12	#13	#14	#15
				Omina
1028mm 5-Player Rods 2PCS	Lubricant 1PC	Player 26PCS	8#Nuts 26PCS	8#1-1/4"Bolts 26PCS
#16	#17	#18	#19	#20
	\Diamond	0		
Plastic Washers 16PCS	Rod End Caps 8PCS	Bumpers 16PCS	Tools 1SET	Decorative Corner Protector 4PCS
#21	#22	#23	#24	#25
			Steel Cross	
M10*70mmBolts 8PCS	F4*3/4" Screws 8PCS	M8*22Bolts 8PCS	Support Rod 4PCS	Cross Support 2PCS
#26	#27	#28	#29	#30
	0	G	(X) Damin	EDIMIN
M10 Nuts 8PCS	M10 Washers 8PCS	M10 Spring Washers 8PCS	M8*20mmBolts 16PCS	M16*100mmBolts 2PCS
#31	#32	#33	#34 🕜	#36
			5/16"Black Washers 24PC	Leg Levelers 4PCS
			#35	#37
5/16"Spring Washers 8PCS	Soccer Balls 4PCS	5/16"*1-3/8"Bolts 8PCS	Screws 16PC	Rod Handles 8PCS



STEP 1

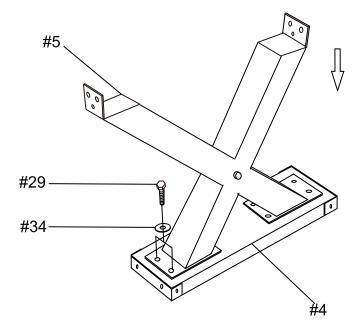


STEP 2

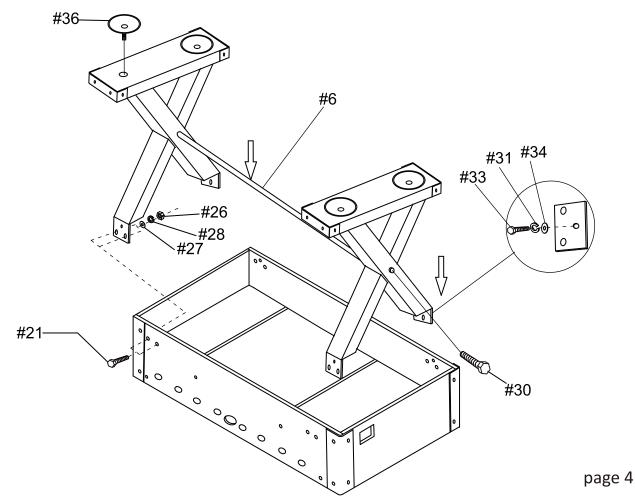


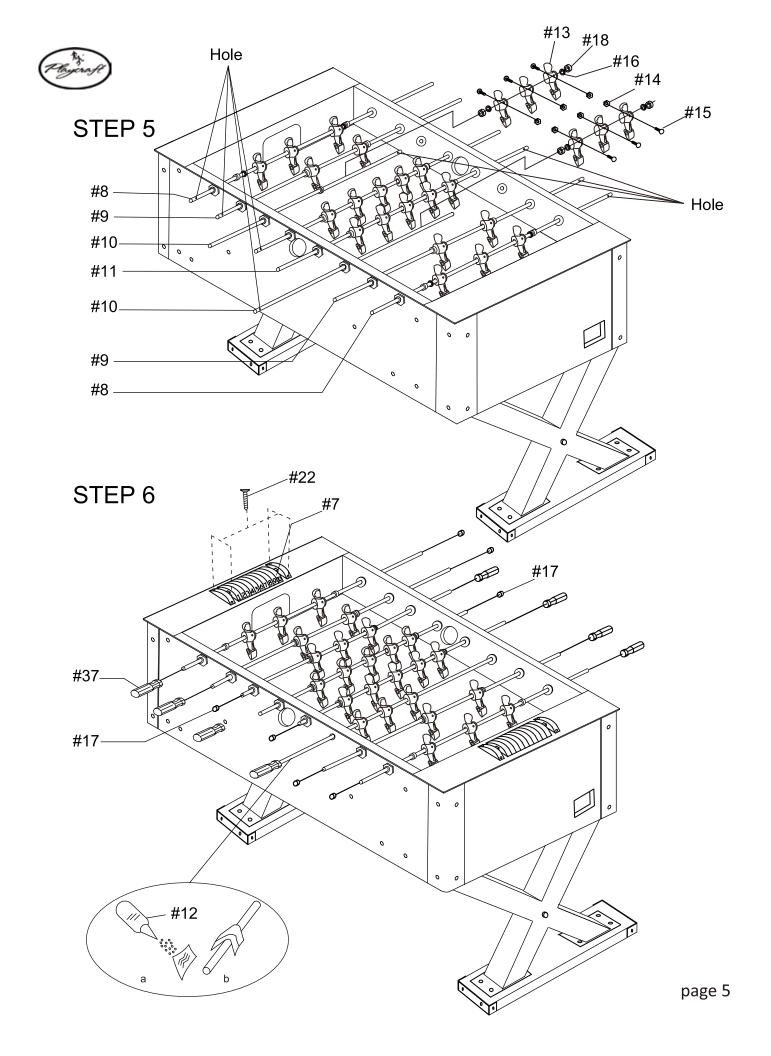


STEP 3



STEP 4







Basic Foosball Rules

Flip A Coin - A coin flip decides who serves the foosball to start the foosball game. After the first goal is scored, the rule is that the team who was last scored on gets to serve the next ball. This rule keeps the game fair for both opponents. The foosball must be touched by a man before the ball goes into a goal for a legal goal to occur.

No Spinning - A spin is a rule for when the rod completes a 360 degree rotation without touching the ball. This is deemed an illegal move in the rules of foosball.

No Jarring - Jarring is a rule for when a player slams his or her rods against the wall of the foosball table in an attempt to distract or jar the foosball loose from the other player's possession. The rule is that there is no jarring allowed at any point during a game. This is not the same as when a player on the opposite team moves his or her foosball rods back and forth in an attempt to play defense. The key this rule is when a player hits the wall of the table with enough force to jar the ball or distract the opponent. That is why this is a subjective rule that may be called more strict by certain foosball players.

Dead Balls - If a foosball stops in the middle of two opposing team rods, the ball must be picked up and reserved. The serve goes back to the team that was last scored on. If a dead ball occurs on the defensive side of the table behind the defensive 2 bar, the defensive player must move the ball back into playing position. This rule is in place so players don't cause a dead ball on purpose in order to force a reserve.

Out of Play - If a ball comes off the table area or hits a top rail and comes back into the table area, the ball is ruled out of play and must be reserved by the team that was last scored on.

5 Bar Passing - These 5 bar passing rules are a little complex if you have never played tournament foosball. These passing rules do not apply to the other foosball rods, just the 5 bar. You are required to pass the ball within a 10 second time period from your 5 bar rod to the 3 bar rod directly after a serve. After the initial serve, you then are allowed 15 seconds to pass from the 5 bar. A ball cannot be completely stopped on the 5 bar and passed forward to the 3 bar, it must be moving and touch 2 men on the 5 bar before being advanced. Additionally, the ball can only touch the wall a total of 2 times in a row (before touching a man again on the 5 bar) before being advanced. However, it can touch the ball a 3rd time if it is part of the pass.



Customer Service

For questions on assembly or for missing or damaged parts, please contact us via email at support@playcraft.com. Please visit our website at www.playcraft.com to see more industry leading Playcraft and Playcraft Sport game tables.

Thank you for choosing Playcraft!

Global Merchants, Inc. 12 Lunar Drive Woodbridge, CT 06525