

Cooper Creek

Model: PTCOORVR08 - Cooper Creek 8' River Stone





Congratulations on selecting a Cooper Creek slate pool table - part of the Fairfield Collection by Playcraft. Please contact us ia email at support@playcraft.com should you require any assistance.

Please carefully read all safety instructions and directions before proceeding

- Your table is designed for use indoors in a climate controled environment only. Damage can occur if the table is exposed to water, dampness, high humidity, freezing temperatures, etc.
- 2) Professional assembly is strongly recommended. This assembly manual is intended to guide an experienced slate pool table installer with the assembly process of this specific cabinet. It does not guide on setting the slate or attaching the billiard cloth for which the process is the same regardless of the cabinet type.
- 3) The pool table cabinet and slate are extremely heavy. Two or more people are required for assembly.
- 4) The table must be assembled in the final location where the table will be played. Attempting to move the table once assembled could result in damage to the table or serious injury.
- 5) Only use the table for its intended purpose.
- 6) Damaged or worn parts may be dangerous for users and the integrity of the table. Replace worn or damaged components immediately and do not use the table until any issues have been resolved. For best results, use only spare parts supplied by Playcraft.
- 7) Unauthorized repairs or alterating the table's design or functions may be dangerous and will void the warranty.
- 8) Check all screws, bolts, etc. on a regular basis to ensure that they are in good working condition and have not loosened over time.
- 9) Over time, pool tables may require releveling. This is considered normal maintenance as required with owning a slate pool table



Parts List - cabinet *images not to scale

NO.	IMAGE	DESCRIPTION	SPECIFICATION	QTY	UNIT
H1		SHORT FRAME	680*300*80	2	PCS
		ASSEMBLY POSITION	CABINET		
<u> </u>		TABLE LEG	723*200*200	4	PCS
H2		ASSEMBLY	CABINET		105
НЗ		LONG FRAME	1830*300*80	1	PCS
		ASSEMBLY POSITION	CABINET		
		SHORT FRAME	1830*300*80 1 PCS		
H4		ASSEMBLY POSITION	CABINET		
		DRAWER	1720*980*190	1	PCS
H5		ASSEMBLY			
		POSITION		ABINET	
H6	J	SHORT BEAM	960*100*40	2	PCS
		ASSEMBLY	F	RAME	
		POSITION			2.00
H7	~~~~~~~~~~~~~~~~~~~~~~~~~~~~~~~~~~~~~~~	LONG BEAM	784*80*40	1	PCS
	-	ASSEMBLY POSITION	F	RAME	
		LONG BEAM	643*80*40	2	PCS
H8		ASSEMBLY			1.65
	ſ	POSITION	F	RAME	
H9		SLATE CONNECTOR BLOCK	220*70*32	4	PCS
		ASSEMBLY	FRAME		
		LONG			
H10		WOODEN CONNECTOR	800*55*32	2	PCS
		ASSEMBLY	FRAME		
H11		SIDE SLATE ASSEMBLY	805*1295*40	1	
		POSITION	SLATE PLAYFIELD)
		MIDDLE SLATE	805*1295*40	1	PCS
H12		ASSEMBLY	SLATE PLAYFIELD		
	÷	POSITION SIDE SLATE	805*1295*40	1	
H13		ASSEMBLY			
		POSITION	SLATE PLAYFIELD		
		CLOTH		1	
H14		ASSEMBLY			
		POSITION			
H15		#1、#4 RAIL	1064*146*143	2	PCS
		ASSEMBLY POSITION	TOP RAIL		
H16		#2、#5 RAIL	1026*146*143	2	PCS
		ASSEMBLY			
		POSITION	TOP RAIL		
H17		#3、#6 RAIL	1026*146*143	2	PCS
	ê	ASSEMBLY	TOP RAIL		
		POSITION			

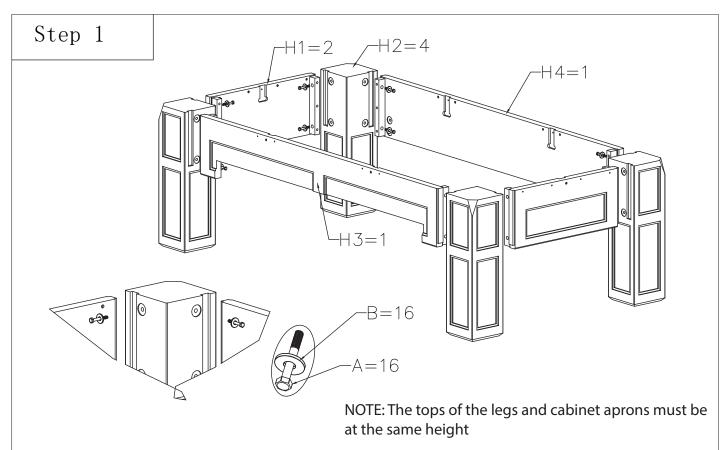


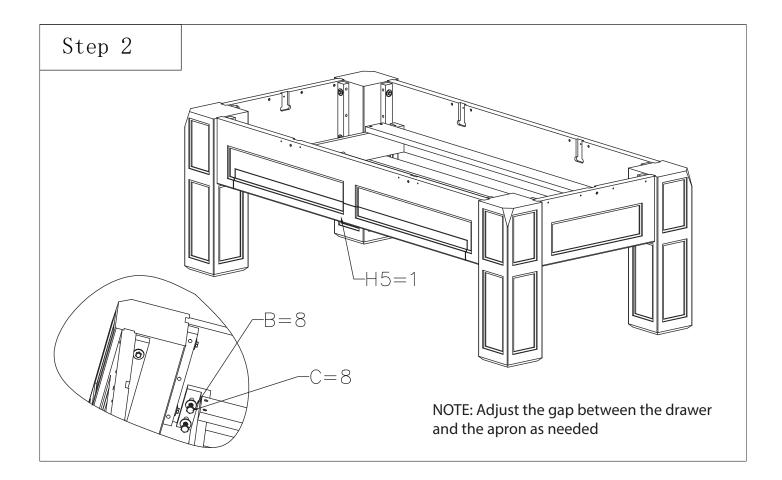


Parts List - hardware *images not to scale

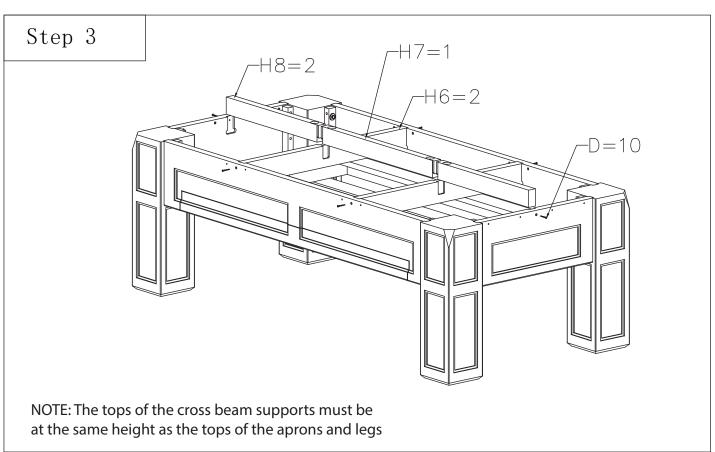
	IMAGE	DESCRIPTION	SPECIFICATION	QTY	UNIT
A		HEXAGON BOLT	ø10*65	16	PCS
		FOR CON	ASSEMBLY POSITION		
В	10	FLAT WASHER	M10*30*2	24	PCS
		16PCS FOR CONNE	ASSEMBLY POSITION		
С		HEXAGON BOLT	ø10*45	8	PCS
			ASSEMBLY POSITION		
D	Communities	FLAT HEAD SCREW	4.2*60	26	PCS
		10 PCS TO FIX THE E CONNECTOER	ASSEMBLY POSITION		
E	CEO CEO	SLATE LEVELLER	ø10*105	4	PCS
			ASSEMBLY POSITION		
F	Commission and the second	FLAT HEAD SCREW	6*60	12	PCS
		USED TO F	ASSEMBLY POSITION		
G		SIDE POCKET		4	PCS
					ASSEMBLY POSITION
		MIDDLE POCKET		2	PCS
Н					ASSEMBLY POSITION
		HEXAGON BOLT	ø8*35	12	PCS
I		USED TO	ASSEMBLY POSITION		
	10	FLAT WASHER	M8	12	PCS
J		USED TO	ASSEMBLY POSITION		
		HEXAGON BOLT	ø10*60	18	PCS
К		USED TC	ASSEMBLY POSITION		
L		DOME WASHER	M10*30*5	18	PCS
		USED TO FIX THE TOP RAILS AND SLATE			ASSEMBLY POSITION
М	Saman and a second	FLAT HEAD SCREW	4.2*16	24	PCS
		USED TO FI	ASSEMBLY POSITION		

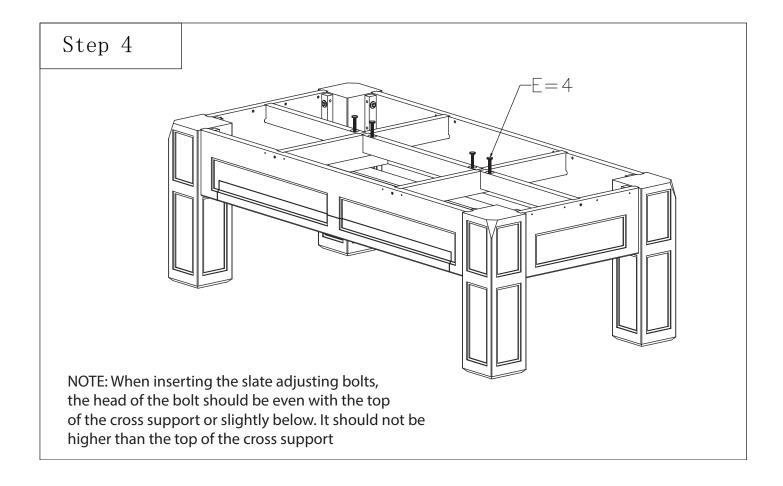




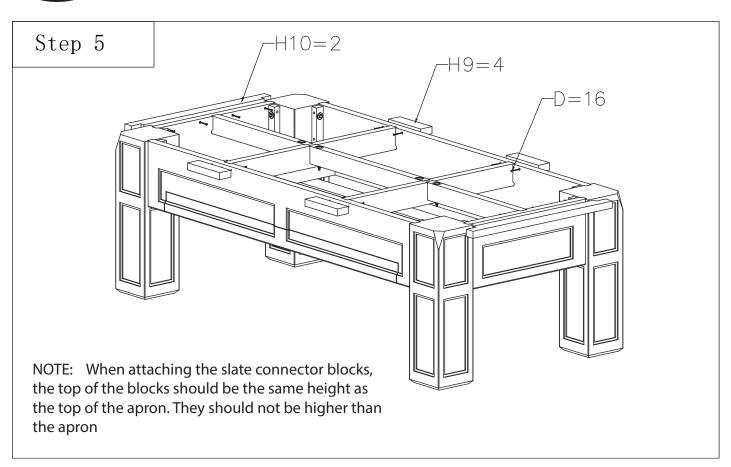


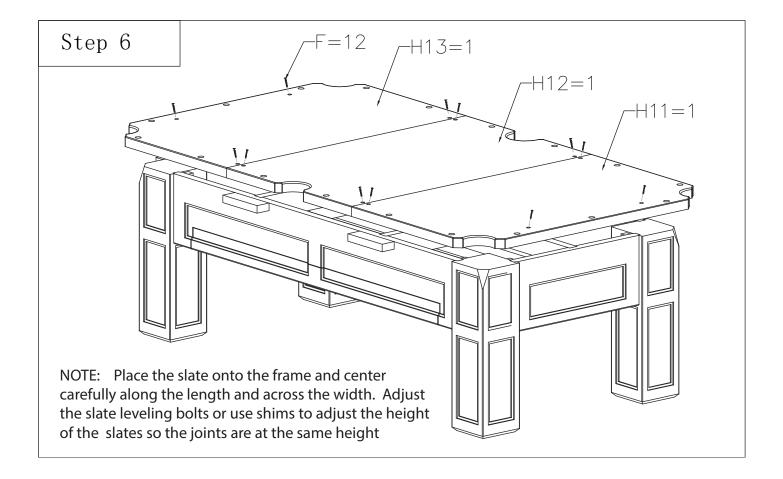




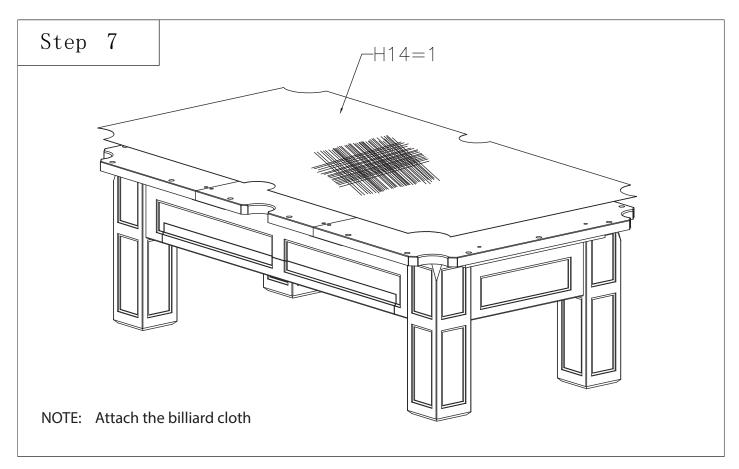


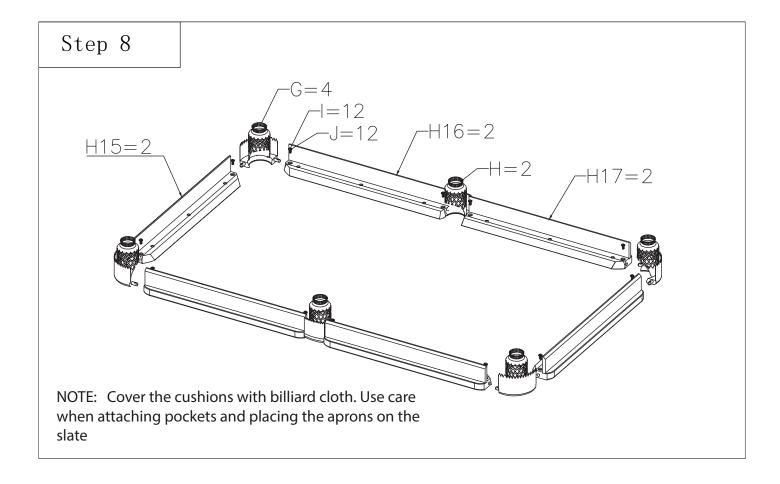




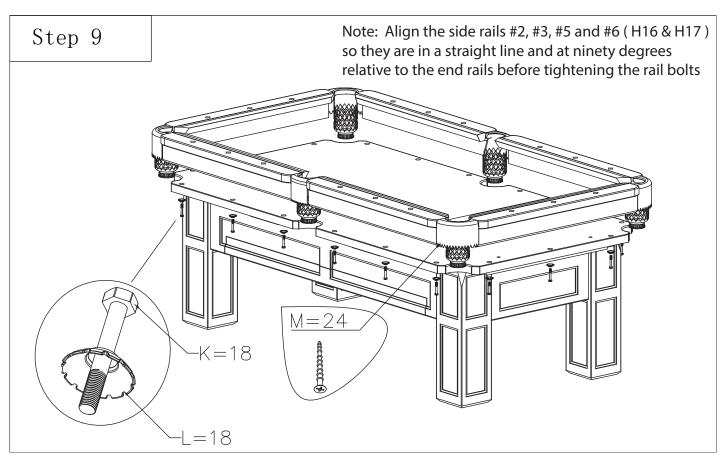


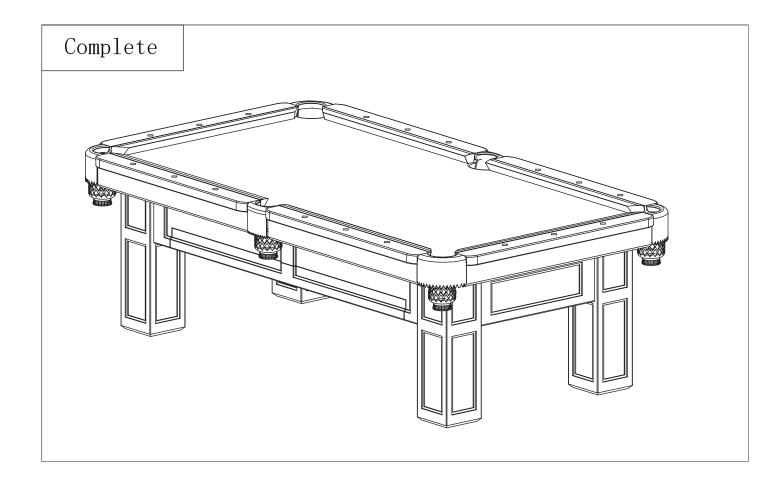












hield

Customer Service

For questions on assembly or for missing or damaged parts, please contact us via email at support@playcraft.com. Please visit our website at www.playcraft.com to see more industry leading Playcraft and Playcraft Sport game tables.

Thank you for choosing Playcraft!

Global Merchants, Inc. 12 Lunar Drive Woodbridge, CT 06525