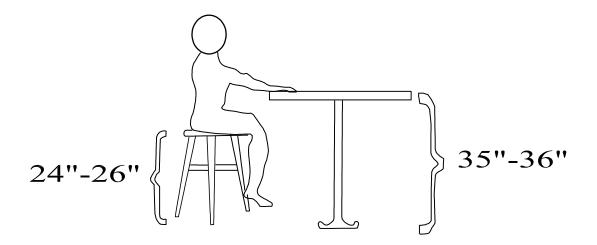
AHB

HOME FURNITURE COLLECTIONS ASSEMBLY INSTRUCTIONS ROMANO DUAL HEIGHT STOOL

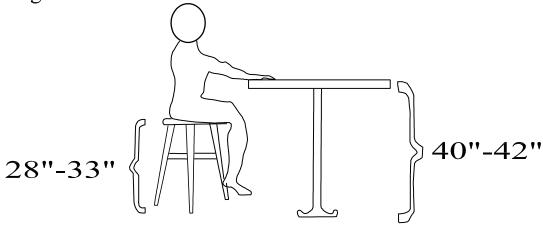
What Height is right for your table surface?

Counter Height:



Counter Height Tables are typically around 35"-36" high. Therefore, the counter stools that match these tables are usually in the 24"-26" range. Counter Height furniture is typically used in casual dining setups, pub sets, and home kitchen islands.

Bar Height:



Bar Height Tables are typically around 40"-42" in height. Correspondingly, the bar stools are in the 28"-33" range. Bar height furniture is most commonly used with home bars but can also be found in some pub sets, tiered islands, and counter set ups.

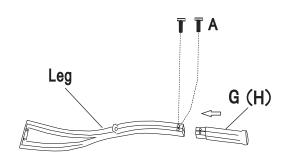
— Е S Т. 1987 —

AHB

HOME FURNITURE COLLECTIONS ASSEMBLY INSTRUCTIONS ROMANO DUAL HEIGHT STOOL

LOOSELY ATTACH SCREW UNTIL FRAME IS ASSEMBLED THEN TIGHTEN WHEN COMPLETE

STEP1

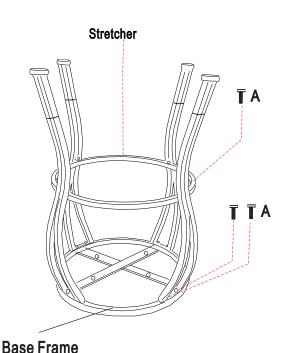


See Page 1 to determine the correct height you wish to assemble your stool. Insert four short feet (G) for counter height or long feet (H) for bar height in to the legs and secure by using short allen bolt (A) as shown

STEP2 Stretcher T A Base Frame

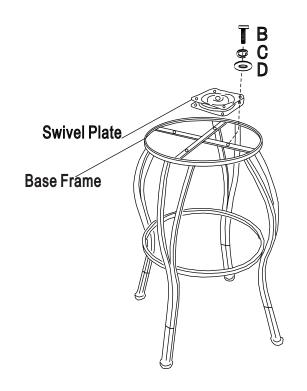
Attach three legs to base frame and stretcher by using short allen bolt (A) as shown

STEP3



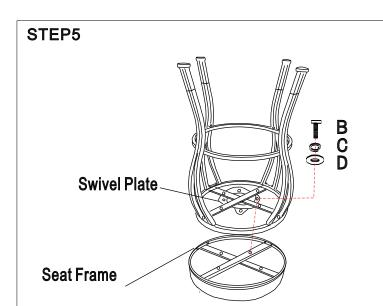
Attach the fourth leg to base frame and stretcher by using short allen bolt (A) as shown

STEP4



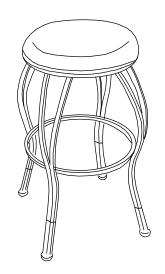
Attach swivel plate (G) to base frame by using long allen bolt (B), spring washer (C) and flat washer (D) as shown

Page2



Attach swivel plate (G) to seat frame by using long allen bolt (B), spring washer (C) and flat washer (D) as shown

STEP6



Verify all bolts are tight, then turn the stool up right and the assembly is complete

A	В	С	D	Е	F	G	Н
Short Allen Bolt 1/4"*10mm 20 PCS	Long Allen Bolt 1/4"*15mm 8 PCS	Spring Washer 1/4" 8 PCS	Flat Washer 1/4" 8 PCS	Allen Wrench 4mm 1 PC	Swivel Plate 6" 1 PC	Short Feet 4 PCS	Long Feet 4 PCS