

Original Instructions
Warning! Read instructions before using the machine



#### Edgar Edmondson Pty Ltd

Head Office Delivery and Shipping Address PO Box 198 18 Garden St

Marrickville Marrickville NSW 1475 NSW 2204 AUSTRALIA AUSTRALIA Office Number: 1800 BUY MOP Fax Number: +61 (0)2 9519 9223 E-Mail: orders@edmondson.net.au

ABN: 27 000 450 144



# Kit AS-1

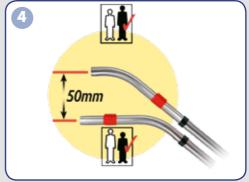


# Assembly













# Using your machine



# Cleaning the machine







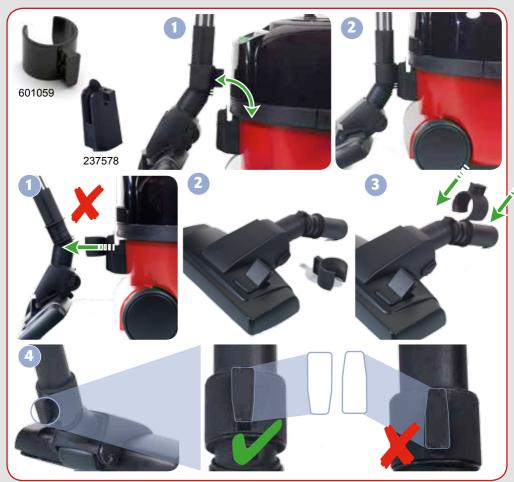
# Fitting the face



# Removing the face




# Wand docking





### About your machine

















Clothing



Protection





NOTE: A risk assessment should be conducted to determine which PPE should be worn.

#### **Safety Critical Components**

Mains leads:

HO5-V2V2-F 10 x 2 x 0.75 mm<sup>2</sup>

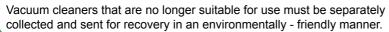
### WEEE Legislation

(Waste, Electrical and Electronic Equipment)

Vacuum cleaner, accessories and packaging should be sorted for environmentally friendly recycling.

(Only for EU Countries)

Do not dispose of vacuum cleaner into household waste! According to the European Directive 2002 / 96 / EC on waste electrical and electronic equipment and its incorporation into national law.





Failure to rectify the problem or in the event of a breakdown contact your Numatic dealer or the Numatic Technical helpline +44 (0)1460 269268

#### Daily

Keep the machine clean, including hoses and tubes.

Ensure the bag and filter are fitted.

Regularly examine the power cord.

Check dust bag frequently.

Check filters are clean.

#### Weekly - as daily and:-

Check for any worn or damaged parts and replace immediately.

Do not steam clean or pressure wash.

### Information for dry use vacuum cleaners



#### Ensure you read the instruction manual before using the machine.

Operators shall be adequately instructed on the use of these machines, as with all electrical equipment, care and attention must be exercised at all times during use, you must also make certain that routine and preventative maintenance is carried out periodically to ensure safe operation.

Failure to carry out maintenance as necessary, including the replacement of parts to the correct standard could render this equipment unsafe and the manufacturer can accept no responsibility in this respect.

This machine is for DRY USE only

You must disconnect the machine from the mains by removing the plug from the supply socket BEFORE cleaning or maintenance and when replacing parts or converting the machine to another function

This appliance is intended to be assembled, cleaned and maintained by an adult.

This machine is not suitable for the collection of biological hazards, hazardous or explosive dusts. Contact your local distributor if you require a machine capable of performing these tasks.

This machine is not a toy; children shall not play with this machine.

The machine must not to be used by persons with reduced physical, sensory or mental capabilities, or lack of experience or knowledge, unless they have been given supervision or instruction.

You must not allow the supply cord to come into contact with rotating brushes (if fitted).

Only use the socket outlet on the machine for purposes specified in the instructions (where fitted).



This machine must not be stored outside, or used in wet environments, or to collect wet materials.

The vacuum cleaner should be stored in a dry place and is for indoor use only. You must ensure that the filtration system fitted to the machine is suitable for the material being collected.

**NOTES** This product complies with the requirements of IEC 60335-2-69 2012.

The primary use for this machine is commercial, for example in hotels, schools,

hospitals, factories, shops and offices.

If the vacuum cleaner stops working, remove the plug from the wall before investigating where the fault lies.

If the vacuum cleaner has a blockage, switch off, remove the plug from the socket outlet, and inspect the floor tool, wands and hose for debris. If the floor tool, wands and hose are clear, replace the dust bag and clean the filter.

The vacuum cleaner should be inspected after use for damage.

The power light will illuminate, when your machine is connected to a suitable power supply (where fitted).

Keep your machine clean.Keep filters clean.

- Use filter bags, they will enhance performance and help keep machine clean.
- Use a Numatic original filter bag under fine dust conditions.
- Keep hoses and tubes clear.
- Replace any worn or damaged parts immediately.

• Regularly examine the power cord. If damage is found such as cracking or ageing the power cord must be replaced by a competent person using the correct Numatic original part.

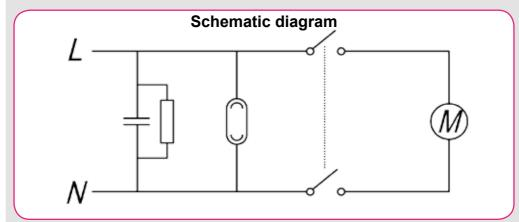
- · Change dust bag frequently.
- Keep diffuser filter (where fitted) clean.
- Only use the brushes provided with the machine. The use of other brushes may impair safety.



- Unreel the cable with one pull or pull on the cable to unplug the machine from the power supply.
- Use to suck up hot ashes or lighted cigarette ends.
- Use steam cleaners, pressure washers or immerse in water to clean the machine.
- Attempt machine maintenance or cleaning unless the power supply plug has been removed from the supply outlet.
  - Use in a wet environment or to collect wet materials.
  - Store your machine in wet conditions.

### Data

Drum Size	Cleaning Range	Weight (Ready to work)	Sound Pressure
9 L	26.8 m	8.1 kg	64 dB (A) Uncertainty 0.5 dB
Protection Class		Size	
Class II		360 x 340 x 370 mm	



### Replacement parts

TriTex Filter			
604165	Henry and Hetty TriTex Filter		
HepaFlo Dust Bags			
604015	NVM 1CH (Pack of 10)		



### EU DECLARATION OF CONFORMITY

We hereby declare under our sole responsibility that the following equipment fulfils all the relevant provisions of the following EU Directives:

Machinery Directive 2006/42/EC

EMC Directive 2014/30/EU

RoHS Directive 2011/65/EU

Energy labelling of vacuum cleaners EU/665/2013 - 2010/30/EU

Eco design requirements for vacuum cleaners EU/666/2013 - 2009/125/EC

**Machine Description:** 

Vacuum Cleaner

Type: HVR, HET, HHR, HVX, HDK, HDX, HDH, HRP, HEP, VNR, NNR,

NRV, EVR series

Manufactured by:

**Numatic International Limited** 

Relevant standards upon which conformity is declared include:

IEC 60335-1

EN 60335-1:2012

IEC 60335-2.2

IEC 60335-2.69

EN 60335-2.69:2012

EN 55014-1:2006

EN 55014-2:1997 +A1:2001 (Cat II)

EN 61000-3-2:2006

EN 61000-3-3:1995 +A1+A2

EN 62233:2008

A technical construction file for this equipment is retained at the manufacturer's address under the authorisation of the following signatory:

Name:Allyn Boyes

Position: Technical Manager

Signed:

Bry.

Date: 20/04/2016

Numatic International Limited, Chard, Somerset.

TA20 2GB

www.numatic.co.uk

GB



Numatic International Limited warrant to the original purchaser that its products are free of defects in both material and workmanship for the period shown below:

 Homecare and Procare Vacuum cleaners
 2 Years

 Rotary Floor Machines
 1 Year

 Twintec Auto Scrubber Dryer
 1 Year / 1500 hours

 Vario Ride-On Scrubber Dryer
 1 Year / 1500 hours

 Mopping, Compacts, Versaclean and Versacare Products
 1 Year

Individual Accessories and Spare Parts....

Note: This warranty expressly excludes consumable parts such as carbon brushes, floor brushes, mops, batteries etc, that are considered replaceable from time to time during the normal working life of the machine.

... 6 Months

Our goods come with guarantees that cannot be excluded under the Australian Consumer Law. You are entitled to a replacement or refund for a major failure and for compensation for any other reasonably foreseeable loss or damage. You are also entitled to have the goods repaired or replaced if the goods fail to be of acceptable quality and the failure does not amount to a major failure.

The benefits under (Our Warranty) are in addition to other rights and remedies under a law in relation to the (apods/services)

- A. The warranty period commences from the date the goods are purchased. We advise all purchasers to retain their invoice as proof of purchase.
- B. All warranty claims must be processed through either the Dealer from whom the equipment was originally purchased or another authorised Edgar Edmondon Pty Ltd Australia dealer. The Dealer will co-operate with the purchaser throughout the warranty claims procedure and will arrange any necessary repairs using genuine Numatic parts.
- C. If the original Dealer is no longer able to fulfil his obligations please contact Edgar Edmondson Pty Ltd Australia with full details of the claim and proof of purchase so that this may be processed without delay.
- D. Any warranty claim can only relate to the specific part that is proven to be at fault and for which a replacement will be supplied but cannot be extended to constitute a claim against the complete machine.
- E. Edgar Edmondson Pty Ltd Australia will supply the Dealer with any warranty parts required, subject to the claim being validated
- F. Claims will not be accepted if they are the result of fair wear and tear, misuse or abuse of any kind.
- G. No replacement will be given unless the appropriate evidence of the validity of the claim has been provided to the satisfaction of Edgar Edmondson Pty Ltd Australia.
- H. Edgar Edmondson Pty Ltd Australia reserve the right to charge for any work carried out as a result of an invalid claim.
- No variation to this warranty may be made or implied by any member of Edgar Edmondson Pty Ltd Australia or its Dealers unless such variation is in writing and authorised by the Company.

Australian Importer.

Edgar Edmondson Pty Ltd

AUSTRALIA AUSTRALIA ABN: 27 000 450 144



244030 10/21 (A03)



Model ID	HVR 200-11 HET 200-11
Vacuum Cleaners - EU Data Sheet In accordance with (EU) Regulation No 665/2013	
Numatic International	
Energy efficiency class	Α
Annual energy consumption in kWh per annum Indicative annual energy consumption (kWh per year), based on 50 cleaning tasks. Actual annual energy consumption will depend on how the appliance is used.	25.2
Cleaning performance on carpet	С
Cleaning performance on hard floor	С
Dust re-emission	С
Sound power level db (A)	72
Rated input power W	620

Distributed by:-

Numatic International Limited, Chard, Somerset, TA20 2GB Telephone: 01460 68600

Fax: 01460 68458

Australian Importer.

Edgar Edmondson Pty Ltd

Head Office Delivery and S PO Box 198 18 Garden St Marrickville Marrickville NSW 1475 NSW 2204 AUSTRALIA AUSTRALIA

Delivery and Shipping Address Office Number: 1800 BUY MOP 18 Garden St Fax Number: +61 (0)2 9519 9223 Marrickville E-Mail: orders@edmondson.net.au

ABN: 27 000 450 144

