

19G88111

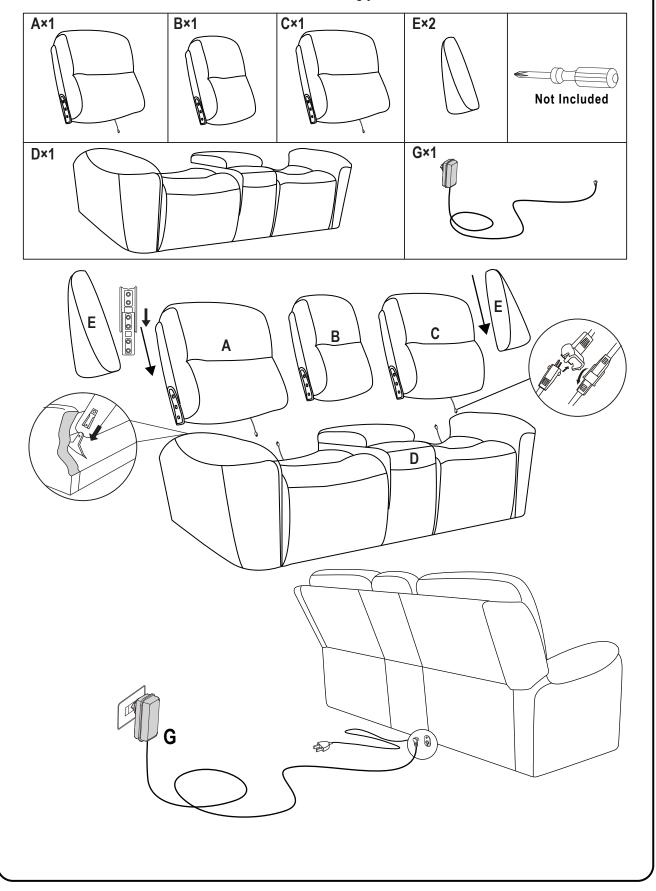
OWNER'S MANUAL

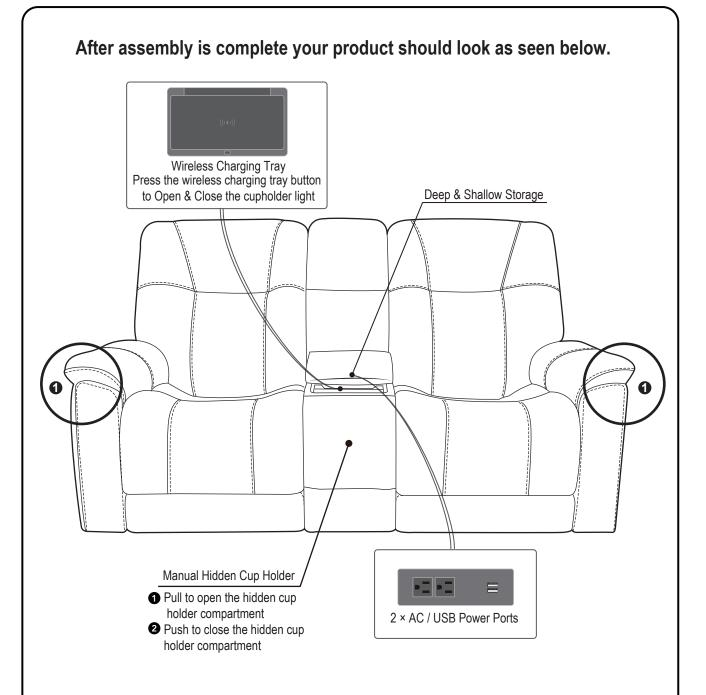
3PWR REC.L/S W/CONS.

Thank you for purchasing this quality product. Be sure to check all packing material carefully for small parts that may have come lose inside the carton during shipment.

Inside the carton you will find two red plastic bags that have the console loveset's wings in it. Remove the wings from the plastic bag and set them aside to be used in assembly and installation.

Make sure to read the instructions below before assembling your console loveset.





Do Not plug the power cord into a power outlet until your sofa is fully assembled and in placed. Notes:

- 1) To help prevent shock and or damage to your product only plug the power cord into a grounded outlet.
- 2) Read the operating instructions carefully before operating your sofa.

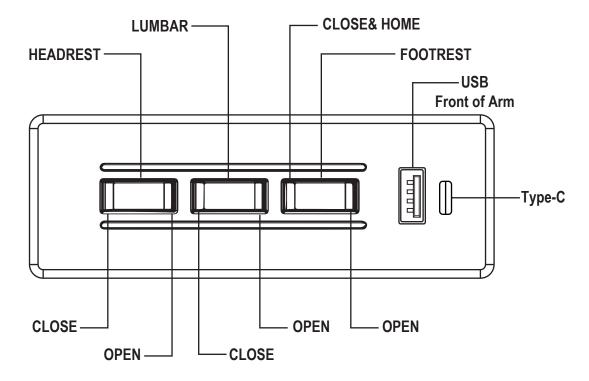
IMPORTANT NOTE

- · To avoid any risk of suffocation to children or pets, dispose of all plastic bags immediately.
- · To ensure proper performance, occasionally check for loose screws and tighten as needed.

Operating Instructions for Triple Power Sku's

Caution: Read the important instructions below before operating your power mechanized equipment

Do not allow children to play on or operate this power mechanized equipment



To recline: Sit on the furniture, and press the front of the button closest to the footrest to smoothly raise the footrest and recline to any position. To lower the footrest and return to an upright position, press the back side of the button closest to the footrest.

To adjust headrest: Press the front of the button closest to the backrest to smoothly raise and adjust the headrest to any position. To lower the headrest and return it to its original position, press the back side of the button closest to the backrest.

To adjust lumbar support: Press the front of the center button to smoothly raise and adjust the lumbar support to any position. To lower the lumbar support and return it to its original position, press the back side of the center button.

To close all: To simultaneously return the headrest, footrest, and lumbar support to their original positions, press and hold the back side of the button closest to the footrest.

Customer Service

If you have any questions regarding the use of this unit, or find that your unit needs service, please contact your retailer.

Product Protected By Following Patents:
Patented Power Hidden Cupholder
US Patent: 10,681,987

Patented Articulating Power Headrest & Lumbar

Us Patent: 10,736,423

Page 3 of 3 00543 RevA