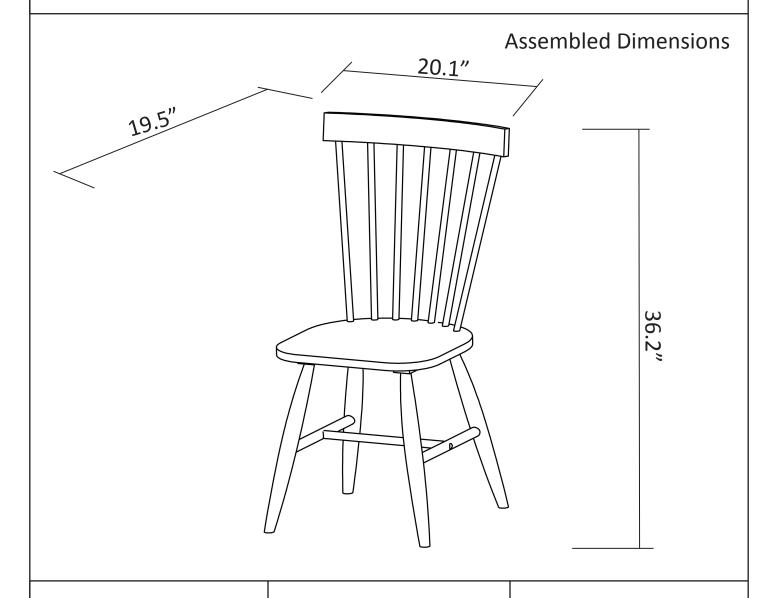
ASSEMBLY INSTRUCTION MADE IN MALAYSIA

PAGE 1/5

D475-20-03 D475-20-06

Thank you for purchasing this quality product. Be sure to check all packing materials carefully for small parts that may have come loose inside the carton during shipment.

Before you start assembly: please read all instructions carefully before beginning the assembly process. It is recommended that 2 people work together during asembly to prevent personal injury and to ensure that heavy or cumbersome parts are not damaged during the process.









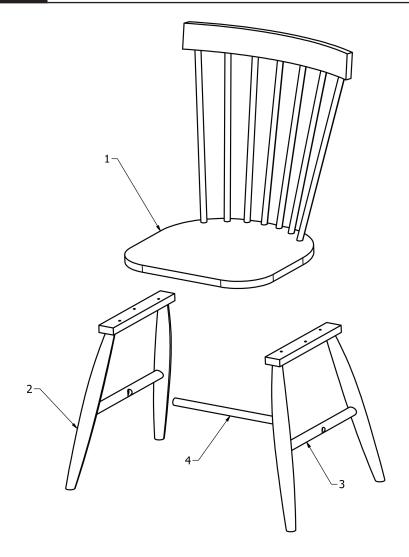
1 PERSON

REQUIRED ASSEMBLY SPACE

PAGE 2/5

ITEM NO: D475-20-03 / D475-20-06

PART LIST



**Part list stated for 1 pcs of chair only.

NO		PART LIST	QTY
1		CHAIR SEAT FRAME	1
2		LEG FRAME L	1
3		LEG FRAME R	1
4	65	BOTTOM STRETCHER	1

ITEM NO: D475-20-03 / D475-20-06

HARDWARE LIST

NO	PART LIST	QTY
А	JCBC (m6 x 50)	2
В	BARREL NUT	2
С	JCBC W (m7 x 40)	6
D	ALLEN KEY (m4)	1
Е	WOOD BUTTON	2

**Hardware stated for 1 pcs of chair only.

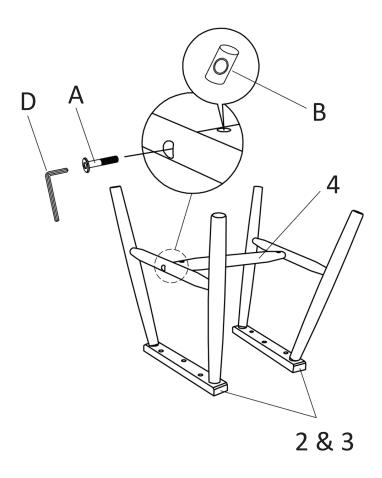


NOT PROVIDED

REQUIRED ASSEMBLY TOOL

ITEM NO: D475-20-03 / D475-20-06

STEP 1



STEP 2

