MODEL : 27014 - 510 MODEL : 27015 - 510

ASSEMBLY INSTRUCTION

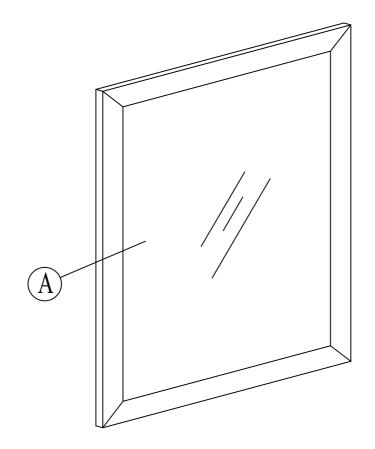
STEP ONE FURNITURE

STOF MIRROR WITH BEVEL SKU 34027044 - 27014 - 510 SKU 34027056 - 27015 - 510

Thank you for purchasing this quality product. Be sure to check all packing material carefully for small parts. which may have come loose inside the carton during shipment. Identify and count all parts and compare with the parts list below:

Hardware List	No.	Picture	Description	Dimension	Qty
	1		JCBC (M6) with Spring Washer and Washer	M6 x P1.0 x 35mm	8 Pcs
	2		Allen Key (M4)	4 x 65mm	1 Pc
Part List	No.	Description			Qty
	A	Mirror			1 Pc
	В	Mirror Support Rail			2 Pcs

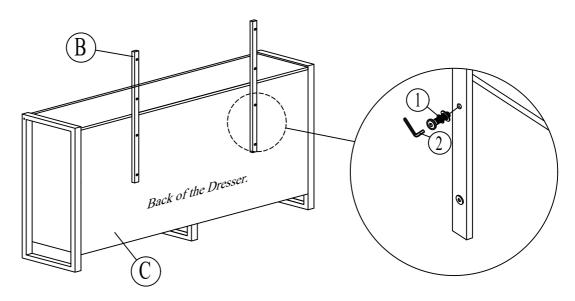
^{*} Hardware Packed Inside Mirror.



Assembly Step

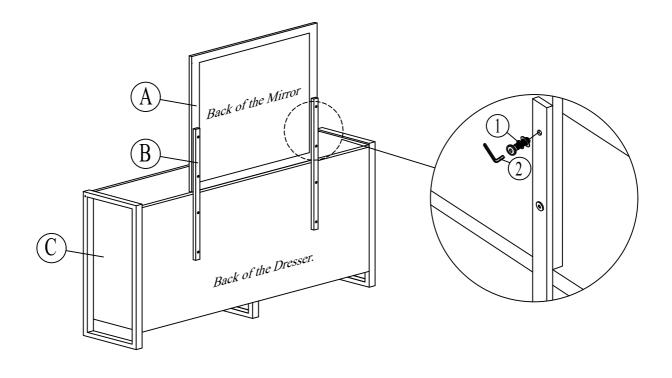
STEP 1

Align Mirror Support Rail to the Dresser. Fasten the Support Rails.



STEP 2

Fasten the Mirror Support Rails and Mirror.



ASSEMBLY TIPS:

- 1. Remove hardware from box and sort by size.
- 2. Please check to see that all hardware and parts are present prior start of assembly.
- 3. Please follow attached instructions in the same sequence as numbered to assure fast and easy assembly.

A WARNING!

- 1. Don't attempt to repair or modify parts that are broken or defective. Please contact the store immediately.
- 2. This product is for home use only and not intended for commercial establishments.