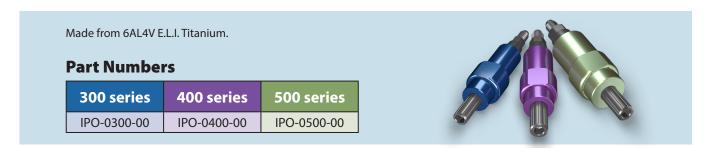
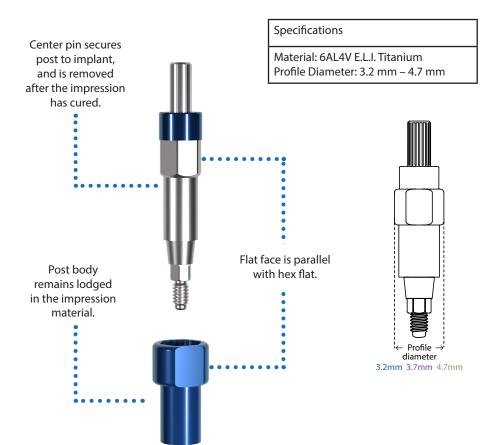


IMPLANT ONE **IMPRESSION POST, OPEN TRAY** (Impression Pin, Impression Coping)

Used to make open tray impressions.

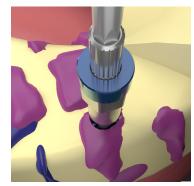




USAGE



Customize the impression tray so that the center pin sticks out through it.



After impression has cured, remove the center pin with the .050 hex tool. The body of the impression post will remain in the impression material when the tray is removed.