

ONGA®

14 SERIES

MOULDED WATER TRANSFER PUMP CENTRIFUGAL PUMPS



FEATURES

High grade corrosion resistant materials.

Award winning high flow impeller.

Strong and durable construction.

Max. head - 41m.

Max. flow - 455lpm.

APPLICATIONS

- -Domestic, industrial or rural water transfer pump.
- -Typical uses include wash down, tank filling and general water transfer and circulation, irrigation and garden watering.

PUMP INFORMATION

Horizontal, single-stage, surface mounted centrifugal pump with closed impeller for pumping debris free water coupled to a cool running Totally Enclosed Fan Cooled 2 pole motor with external thermal overload (single phase only, three phase units require separate quick trip overload supplied by electrical contactor).

OPERATING CONDITIONS

Suitable for pumping clean non-aggressive liquids without solids or fibres in suspension.

Fluid: Water.*
Maximum water temperature: 70°C.
Minimum water temperature: 1°C.
Maximum ambient temperature: 55°C.
Maximum working pressure: 630kPa.

*For liquids outside of this range please consult your local Onga office for product suitability.

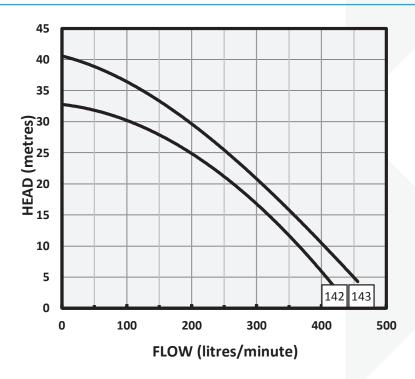
ELECTRICAL DATA

	Type of current		Frequency Hz	Motor rating kW P2		Ampere		Motor protection	Insulation class	IP rating
142	1-phase	230	50	1.8	2900	10.8 A	38.8 A	External	В	IP44
142	3-phase	400	50	1.8	2900	3.3 A	23.6 A	-	В	IP44
143	1-phase	230 / 460	50	2.4	2900	14 A / 7 A	71 A / 37 A	External	В	IP44
143	3-phase	400	50	2.4	2900	6 A	48 A	-	В	IP44

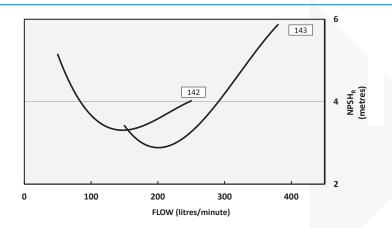
PERFORMANCE

Type	P/No	Delivery head [m]	5	10	15	20	25	30	35	40
142	314200 / 314230	Cit. [litar	406	366	316	262	195	102	-	-
143	314300 / 314330	Capacity [litres per minute]	441	403	358	308	252	197	123	22

PERFORMANCE CURVE



NPSHR

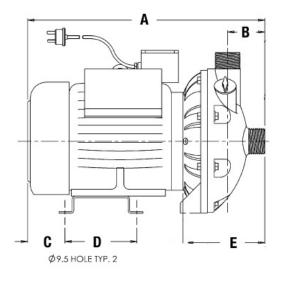


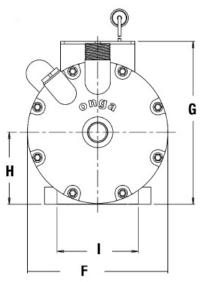
PUMP CONSTRUCTION MATERIALS

Component	Material
Pump casing	20% Glass Filled Noryl
Baffle	20% Glass Filled Noryl
Priming cap	Acetyl
Impeller	20% Glass Filled Polycarbonate
Diffuser	20% Glass Filled Noryl
Shaft sleeve	1-phase = Nylon 3-phase = Stainless Steel
Seal flexible bellows	Nitrile
Seal stationary face	Ceramic
Seal rotating face	Carbon
Seal spring	18-8 Stainless Steel
Motor shaft	Mild Steel
O'Rings	Nitrile

DIMENSIONS

Туре	Maximum L x W x H	Weight approx.		Pump outlet		Packed weight
142/1	405 x 269 x 298 mm	16.5kg	1½" BSP (male)	1½" BSP (male)	560 x 360 x 460 mm	18kg
142/3	411 x 269 x 305 mm	25.5kg	1½" BSP (male)	1½" BSP (male)	560 x 360 x 460 mm	27kg
143/1	446 x 269 x 303 mm	37.5kg	1½" BSP (male)	1½" BSP (male)	560 x 360 x 460 mm	39kg
143/3	446 x 269 x 303 mm	35.5kg	1½" BSP (male)	1½" BSP (male)	560 x 360 x 460 mm	37kg





Туре					E				
	(mm)								
142/1	405	70	157	-	154	269	298	134	114
142/3	411	70	145	-	154	269	305	134	114
143/1	446	70	70	135	154	269	303	134	114
143/3	446	70	70	135	154	269	303	134	114



Head Office Pentair AU/NZ: 1-21 Monash Drive, Dandenong South, VIC 3175 , Australia. www.pentair.com.au