

X2000 SWIMCROSSTM EXERCISE SYST **EXERCISE SYSTEMS**



Options

Dimensions

20ft L 89in W **58in D**

Water Capacity

Swim 2,000 Spa 350 Gallons

Dry Weight

4,090 lbs

25,815 lbs

Filled Weight


Note: Filled weight includes water and 10 adults, each weighing 175 lbs.

Shell Colors

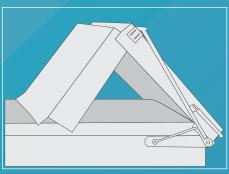


Cabinet Colors

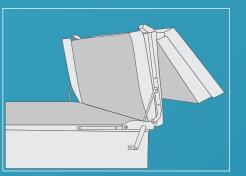




Cover & Lifter Systems







Watkins® Covers & Lifters

WatkinsWellness

Swim Fitness Accessories









