Flush Mount Wall Light with Motion Sensor



2x Warm White (3000k) CCT LED



1x 500mAH Lithium LiFePO4 Battery



1W Built-In Solar Panel



Dust & Water Protection



Stainless Steel Construction



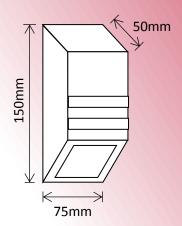
40 Lumens at 1 metre



SLDWL0099A-1W-PIR-BLK-WW

Features:

- Pyro-electric Infrared Sensor
- Built in Photo Electric Cell
- Self-adjusting run time on Sensor
- 8-10 hours Operation per day
- Flush Wall Mount Base
- Black Powder Coated Finish over Stainless Steel

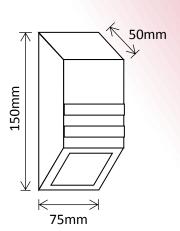




SLDWL0099A-1W-PIR-WW

Features:

- Pyro-electric Infrared Sensor
- Built in Photo Electric Cell
- Self-adjusting run time on Sensor
- 8-10 hours Operation per day
- Flush Wall Mount Base
- Stainless Steel Finish



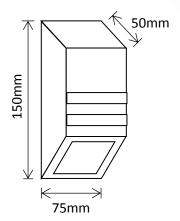




SLDWL0099A-1W-PIR-CW

Features:

- Pyro-electric Infrared Sensor
- Built in Photo Electric Cell
- Self-adjusting run time on Sensor
- 8-10 hours Operation per day
- Flush Wall Mount Base
- Stainless Steel Finish





2x Cool White (3000k) CCT LED



1x 500mAH Lithium LiFePO4 Battery



1W Built-In Solar Panel



Dust & Water Protection



Stainless Steel Construction



40 Lumens at 1 metre

Refer to pages 80-81 for motion sensor operating specs