2013 Lights, Controls, **Mounts & Kits** for Imaging **Professionals** from the World Leader in **Location Lighting** TH-X1000 17807P P | 10016P | 17804D | 17808P 91000/2 17693 10004/2 | 10017 17810 17724 10075

Table of Contents

В		M	
Brellas	9	Maxamount	9
C		Missing Link	11
Ceiling link	11	0	
Clamps & Mounts	11	Omni-light	3
D		Omni-stand	10
DP Accessories	8	P	
DP Light	8	Parts List & Prices	14, 15
F		Parts Order Form	17
Gel Frames	9	Pro-light	4
Flexi-shaft	9	R	
Fren-L 650	12	Reflectors	9
Full Pole	10	Rifa eX (all eX models)	6-7
G		S	
Gel Holders & Flags	9	Scissor-mount	11
Grand Stand	10	Softlight 2	12
Gridlock	11	Space Clamp	11
Grip	11	Stands, Poles &	10
Н		Т	
Half Pole	10	Tota Frame	9
I		Tota-clamp	11
i-light	5	Tota-flag	9
id-light	5	Tota-flector	9
Interlink	11	Tota-light	3
K		Tota-mount	11
KSA Stand	10	Tota-tilter	11
KS Stand	10	Tota/Omni Accessories	3
KS Jr. Stand	10	Tota-shade	9
L		U	
L-light	8	Umbrellas	9
L-light Home-plate	8	Uni-stand	10
Light-Array	13	Uni Sr. Stand	10
Lightflector	9	Uni TO Stand	10
Lobo & Lobo Arm	11	v	
Lowel Caster	11	V-light	4
Lowel-light	13	Variflector II	13
Lowel Weight	11	ViP Accessories	4-5
		w	
		Warranty	16





General

The Lowel Parts Booklet can be used to:

- identify and order parts for replacement and repair;
- **b)** clarify the assembly sequence of parts while making repairs;
- select spare parts for repair departments.

How to use

Consult the index/table of contents for appropriate equipment page number; locate the part number on the drawing or table and find the name and cost of the part on numerically arranged price list on pgs 14-15. Replacement equipment available directly from Lowel is arranged in two groups— parts & assemblies, and products.

Assemblies are groups of parts assembled in our factory. Most **Products** are available only through Authorized Lowel Dealers. The products listed in the price list insert, as well as some others, may be purchased directly from Lowel.

Most assemblies and parts shown in the exploded view drawings have numbers; however, some do not. Those with numbers can be used for replacement or repair using a few basic tools. Parts without numbers require special tools or assembly techniques (such as riveting) and are not available.

Ordering Parts

Check with your Lowel Dealer to determine if they have stock of the needed items. If not, Lowel can ship parts from our Factory. **See price list**

from our Factory. See price list & parts order form for more information.

We make every effort to ship parts within a few days. Lowel parts are available only in limited quantities for the purpose of maintaining and repairing Lowel equipment. Price and availability are subject to change without notice.

Repairs

Some Lowel Dealers can repair our equipment. If your dealer is not able to handle repairs, send or bring your Lowel equipment to our Long Island Factory along with a description of the problem. Please include your daytime phone number. We will charge on a time and materials basis and will not undertake repairs that rival new equipment costs. Requests for quotes will necessarily delay repairs.

For warranty repair, see Limited Warranty.

Any unauthorized changes, modifications, repairs, tampering, and adjustments made to the product will void all warranty coverage. For more information on the product warranty, please contact us.

■ Always read the instructions supplied with Lowel fixtures. Copies are available online at

Copies are available online at lowel.com, or by contacting us.

- Electrical repairs should be undertaken only by qualified electricians. Lowel will not be held liable for any loss, damage, injury, or expenses of any kind resulting from out-of-factory alteration, modification or repair of any Lowel product.
- Serious damage to lights and to users can result from interfering with the unit's ventilation.

Never cover any light with aluminum foil or other materials. Make certain that reflector doors on the Tota-light are open to the proper minimum operating position before turning the unit on

■ Safety screens must always be used. Tota, Omni, and DP Lights all come with safety screens that attach to the front of the fixture to provide added protection in case of an exploding lamp.

If you own older fixtures (pre-1990) without safety screens, please contact us. We'll send free safety screens for your lights.

[ips

Causes of Short Tungstenhalogen Lamp Life 1) Defective lamps

Due to inconsistencies in lamp production, an individual lamp or a batch of lamps may function for far less than their "rated life." If all other short-life factors are properly attended to, and you think that your lamps are defective, contact your dealer or the lamp manufacturer with the following information: manufacturer anne, total operating life of each lamp (in approximate hours), and the batch number printed on the lamp base of each lamp.

2) Improper insertion (seating) of lamps

In order to maintain proper electrical contact, new sockets are "stiff" and may require considerable lamp insertion pressure. If the lamp is not fully inserted arcing and pitting of the socket contacts and lamp pins may occur. This diminishes electrical contact, and causes overheating of these parts, leading to rapid lamp contact and socket contact deterioration.

3) Defective or worn-out lampholders (sockets)

If the contact or contact spring in any light fixture is loose or dark or dull or pitted, short lamp life and erratic (turning on-off) performance may result. Lampholders with dark, loose or pitted contacts should be replaced.

4) Use of the fixture in improper orientations

See instructions for individual light fixtures.

5) Operating the fixture at improper voltages

Lamps must be operated at proper voltages. Never use 12, 30 or 120V lamps at higher source voltages. Check lamp voltage and source voltage before turning on light.

6) Shock or vibration

Compact filament lamps (such as the Pro and Omni) may fail if subjected to vibration while on. Turn off light before moving or adjusting. Focus smoothly.

7) Frequent removal and insertion of lamp

Leave lamps in fixtures during normal location transport.

8) Ventilation obstruction

Never block any vents on any Lowel light, for any reason.

Cables

It is not unusual for cables to be warm during normal operation. However, switches should not be warmer than the cable. A hot switch or electrical plug (male or female) may be on the verge of failure, and should be replaced. In general, a loose contact will result in overheating at that contact. Tightening a loose screw (in a switch or female plug) may alleviate this problem.

Aging cables may become progressively warmer. However, if the insulation becomes excessively hot and begins to melt or crack, the cordset should be replaced.

Dimmers

120V dimmers may be used with all Lowel lights in conjunction with 120V tungsten lamps. They should not be used with Lowel fluorescent fixtures. (You cannot use a 120V dimmer to control a 30V or 12V lamp). Most electronic dimmers can cause the lamp filament to hum, and will lower the color temperature (making the light appear more yellow). Also, if a lamp is dimmed too low and the halogen cycle is interrupted, the lamp's quartz walls may blacken.

220/240 Volt

Many CE approved Lowel lights can be used at 220V or 240V. If a 240V lamp is available for a particular unit (such as the EMF for the Tota-light), choose the appropriate AC cable, either from this booklet, the full Lowel catalog, or at lowel.com. You can operate the light with 120V lamps from 220V or 240V sources (such as are found abroad) with a commonly available electrically approved converter, though with lowered color temperature.



T/O Accessories 01-22 01-23

Omni Barndoor (01-20)

Floppy barndoors may be fortified by hammering the hinge rivets. Barndoor frames that fall off can be bowed in carefully.

Barndoor frame	01-21
Rectangular Barndoor	01-22
Triangular Barndoor	01-23

AC Cables

16' Tota/Omni Cable, 120V (T1-80)

The original T1-80 cable (shown above) has been updated (2013). The new cable's switch (1510) cannot be used to replace the switch on pre-2013 cables, see below. IEC connector 6049 is the same for both cables.



Use switch 5023 for these Lowel Cables: T1-80 (pre-2013), T1-801, T1-802, 01-81, R2-82, R2-85 Contact Lowel Customer Service with questions.



T/O Eurocord 16' (5m) (T1-801)

13 oz (369 g), 18/3 (.75 mm/3) w/double pole switch and Male CEE-7 plug. Switch replacement - 5023.

5' 30V Cable (01-81)

The 30V female two-pin Amphenol type connector assembly number is 97009. Switch replacement - 5023.

Omni Accessories

Omni accessories, such as dichroic or diffused glass, safety screen, scrim and umbrella, are not repairable.

Omni Reflectors

#1—regular, silver	01-15
#3—superspot	01-17

Tota-light (T1-10) 96003 6067P 6093 6007 96002 6068 6090 96004 6066A 4034 96008 6082A (w/sockets) 6087 6091P 6037P 5034B 6023 ⊘ 6067P 96001 6066A 6080K 7037A 96006 (complete 6010 door) 6005P 6094P 6045 6067P

Omni-light (01-10) 6094P 6090 7007A 6093 6067P 6076 7037A 6087 6082A 97005 97002 4034 7001 7306 96002 97008 6082A Both supplied: 7021 with 97008, 6037P & 97003 6090 7011P 6087 7001 7030 7005 7020P 7022A 97003 7046 7033P 7027 7006 97007 7010P 5059 7004 7009 01-15 7026 01-19

Pro-light (P2-10) Original Pro-light (P1-10) parts discontinued 9117 9216 9201 5703 9115R 5040D(2) 9113BP 9207 9276 9220 9130 9221 9219 9116L (0)Assembly: 99113, 9111P 99113CE (CE model) 9180 9243 ViP-39 9181 10004/2A 9202 9216 9217

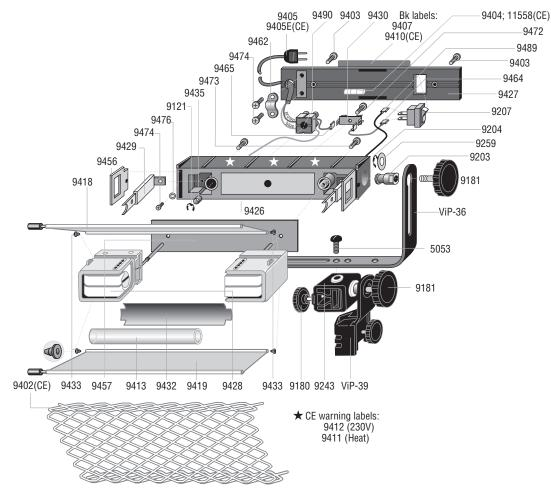
ViP Accessories

Pro & i Barndoor

Barndoors and barndoor frame are not repairable.

Frame	iP-21
Exp. rectangular leaf	iP-22
Triangular leaf	iP-23
Fixed leaf	iP-24

V-light (V1-10)



Pro Adaptor Cables



For Pro-light (P2-10) with integral IEC Connector AC Cable.

Original Pro-light (P1-10) AC cable is not serviceable. Integral AC cable end must be upgraded to IEC connector, 10004/2A, and light must be used with P2-80 AC Cable.

Extension cable	
(12', 3-pin)	P2-80
2-pin 30V cable	
(Amphenol)	P2-81
4-pin XLR cable	P2-82
Cig. lighter adaptor cable	P2-85

i-light/id-light Cables and Connectors

i-light & id-light cables have to be wired in.

4 Pin XLR Connector	i-82
Cig. Lighter 10' Ext. Cable	i-85
Anton Bauer Tap Connector	i-86

Pro & i Front End

Most Pro & i-light Front End parts have been discontinued. The below parts are still available.

The complete Pro & i-light Front Housing is available, (iP2-18) with standard focusing Prismatic Glass, or (iP2-19) with Clear Safety Glass for non-focusing Super-spot operation.

Retrofit kit to update original clear glass front end to current reflector & prismatic glass is also available.



	9128
Retrofit Kit	iP-14
Reflector	iP-17
Prismatic Glass	iP-52
Clear Safety Glass	iP-49
CE Protective Screen	9163
Front Housing Knob	9126
Spring Washer for 9126	9128



ViP Accessories Handle & Low-link

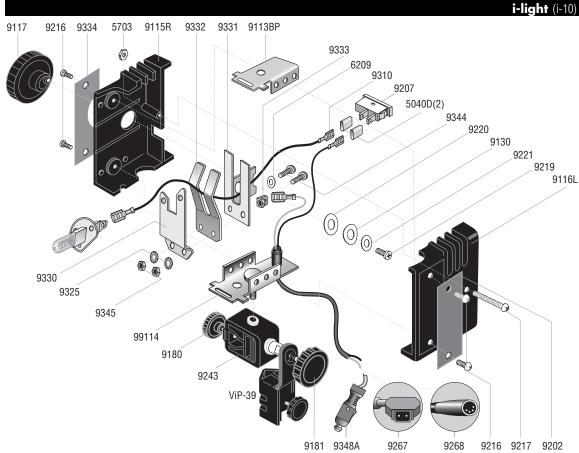
(ViP-42) Handle & Stud-link

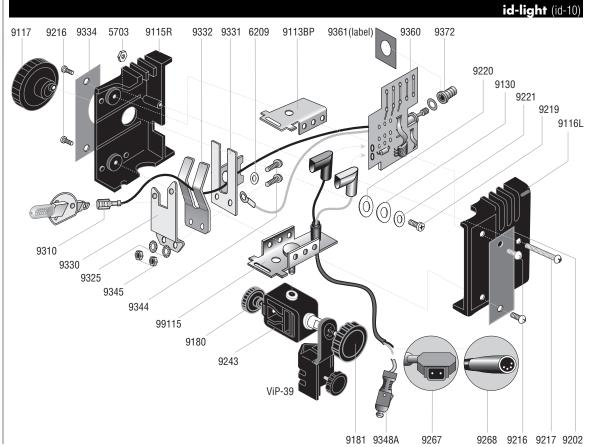
(ViP-38)

Low-link	ViP-37
Knob	9181
Stud-link	ViP-38

These Products are not Repairable:

Snoot	iP-53
Swing-in accessory holder	iP-30
Vipod	ViP-35
Flag Link	ViP-50





Rifa eXchange System

Rifa Accessories For Rifa eX 44 Diffuser for LC-44EX LC-44D 30° Egg Crate for LC-44EX LC-44EC/30 40° Egg Crate for LC-44EX LC-44EC/40 50° Egg Crate for LC-44EX LC-88EC/50 Rifa Carry Bag for LC-44EX 10480 For Rifa eX 55 Diffuser for LC-55EX LC-55D 30° Egg Crate for LC-55EX LC-55EC/30 40° Egg Crate for LC-55EX LC-55EC/40 50° Egg Crate for LC-55EX LC-55EC/50 Rifa Carry Bag for LC-55EX 10080 For Rifa eX 66 Diffuser for LC-66EX LC-66D 30° Egg Crate for LC-66EX LC-66EC/30 LC-66EC/40 40° Egg Crate for LC-66EX 50° Egg Crate for LC-66EX LC-55EC/50 Rifa Carry Bag for LC-66EX 10180 For Rifa eX 88 Diffuser for LC-88EX LC-88D 30° Egg Crate for LC-88EX LC-88EC/30 40° Egg Crate for LC-88EX LC-88EC/40 50° Egg Crate for LC-88EX LC-55EC/50

Parts for Original Lowel Rifa-lites

Rifa Carry Bag for LC-88EX

If you have original (pre-eX models) of Lowel Rifa-lite needing parts or repair, contact us for information.

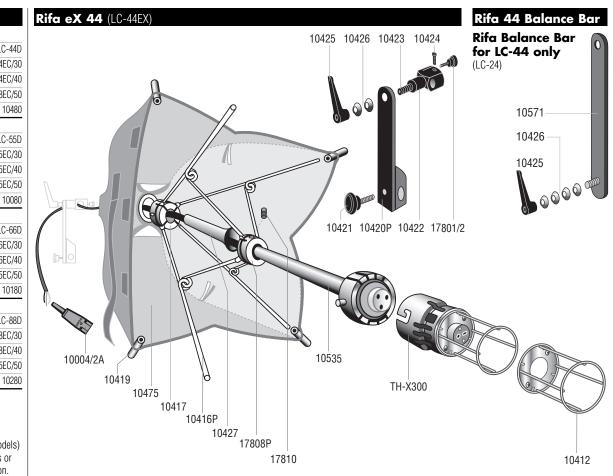
eXchange System Lampheads

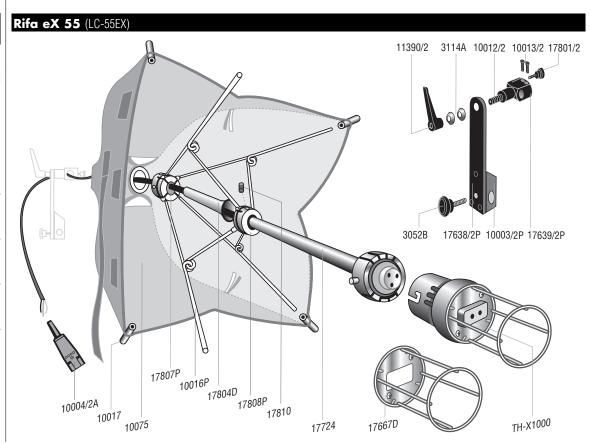


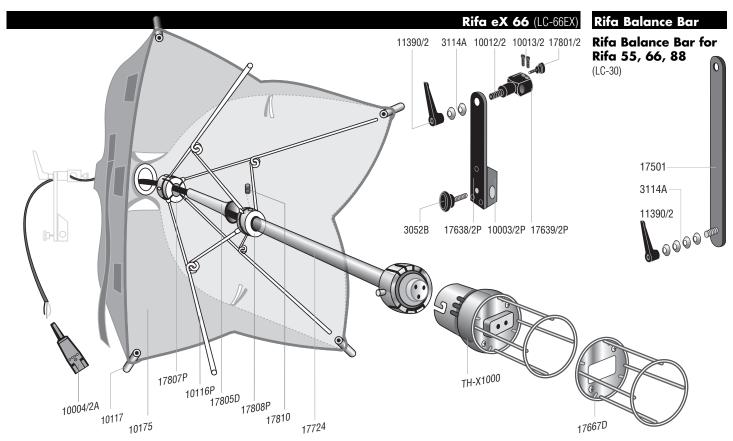


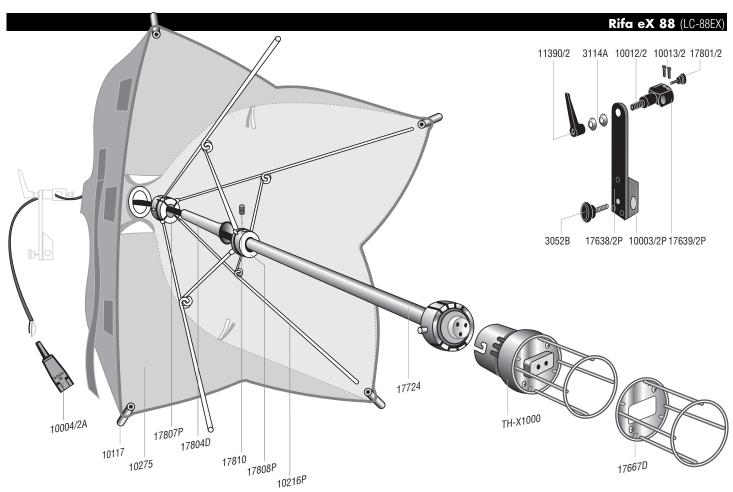
eXchange lampheads are not user servicable, apart from lamp sockets and switches for the FLO-X3, and FLO-X5 heads, 120V & 220V versions. Contact Lowel for other eXchange head repairs.

FLO-X3	
Lamp Switch	17236
Edison Socket	8674
FLO-X3E - (220V)	
Lamp Switch	17457
Edison Socket	8699
FLO-X5	
Lamp Switch	17236
Edison Socket	8674
FLO-X5E - (220V)	
Lamp Switch	17457
Edison Socket	8699

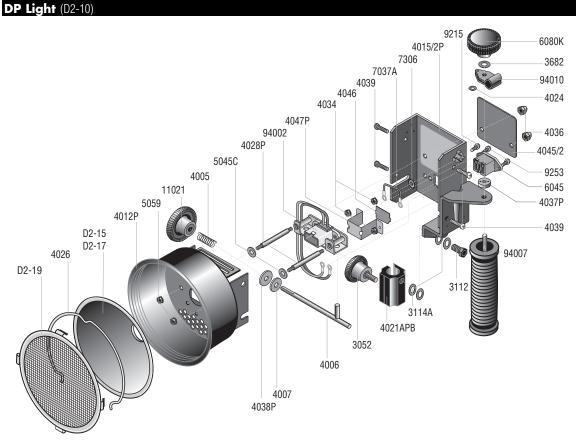




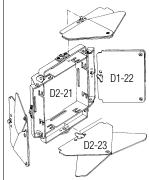




DP Light System & L-light System



DP Accessories



DP Barndoors

Floppy barndoors may be fortified by hammering the hinge rivets. Barndoor frames that fall off can be bowed in carefully.

Barndoor frame	D2-21
Rectangular barndoor	D2-22
Triangular harndoor	D2-23

DP Accessories

DP accessories and protective screen are not repairable.

DP AC Cable

AC Cable T1-80

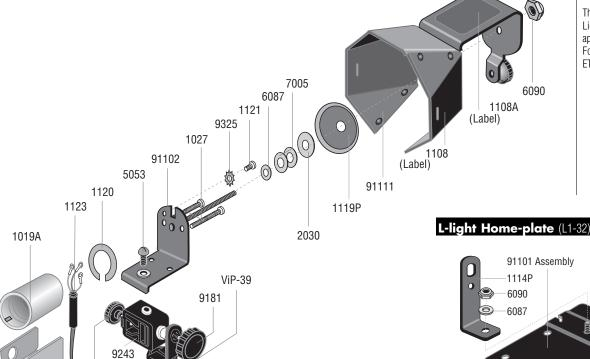
D Light (Yellow)
D Light (Black)
DP Light (Black with permanent AC Cable)

The above listed original Lowel D Lights do not have ETL safety approvals, and are not repairable. For replacement models that are ETL approved, contact Lowel.

L-light (L2-10)

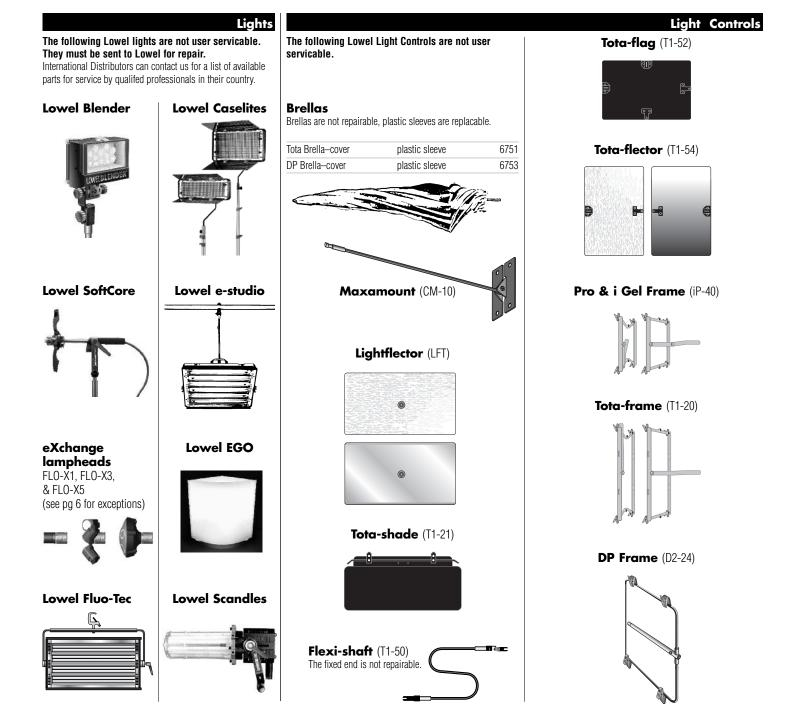
9180

1113P



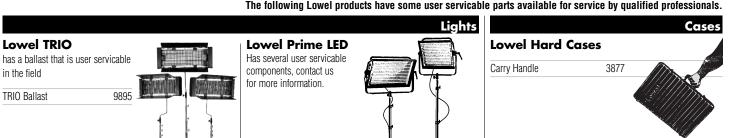
91101 Assembly 1114P 6090 6087

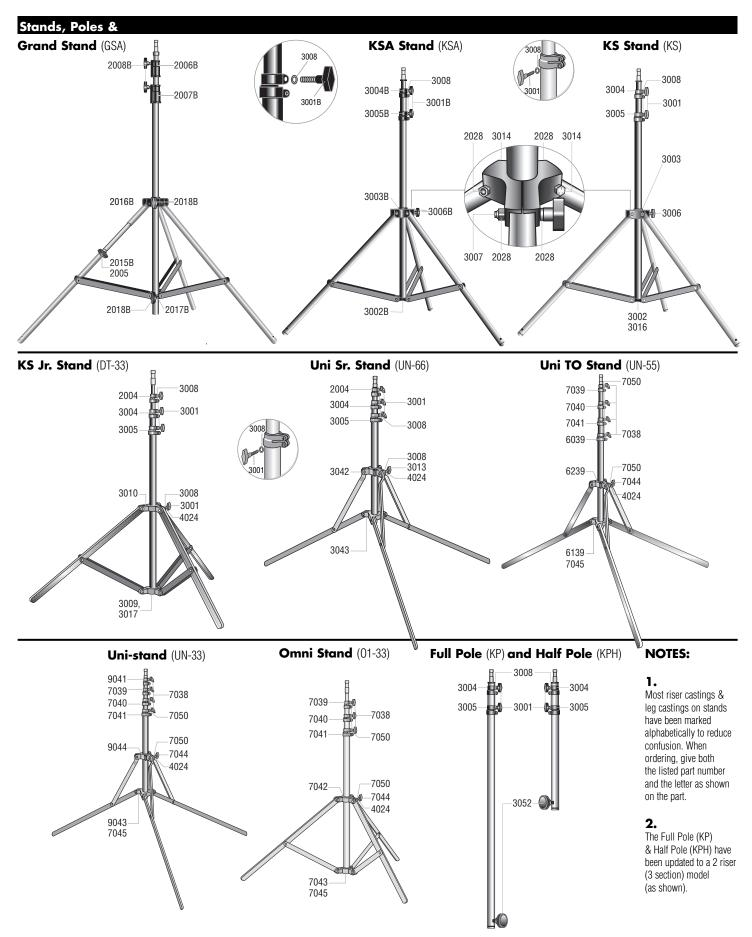
Lights & Light Controls, Not Servicable



Limited User Servicablity

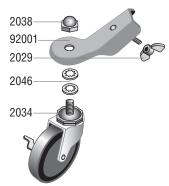
The following Lowel products have some user servicable parts available for service by qualified professionals.





Stand Accessories & Mounts

Stand Accessories Lowel Caster (LC)



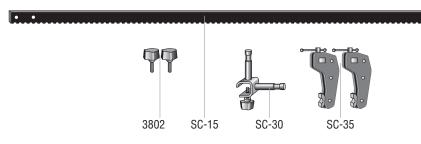
Lowel Weight (LW)



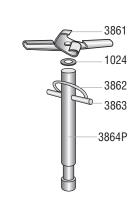
Ceiling Link (KCL)



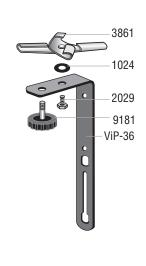
Space Clamps Large (SC-10)



Scissor mount (CM-20)

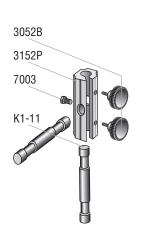


Gridlock (CM-21)



Interlink (K1-10)

Clamps & Mounts



Clamps & Mounts, Not Servicable

The following Lowel Light Clamps & Mounts are not user servicable.

Tota-tilter (T1-36)



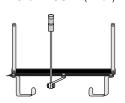
Tota-clamp (T1-30)



Grip (KG)



Tota-mount (T1-32)



Missing Link (ML-10)



Lobo (F1-30)





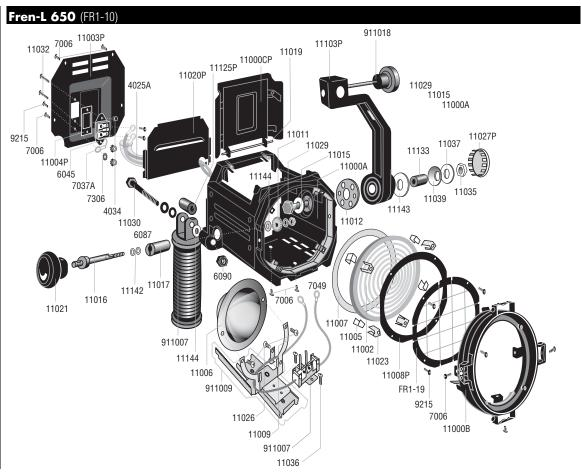
Lobo Arm (F1-40)

11

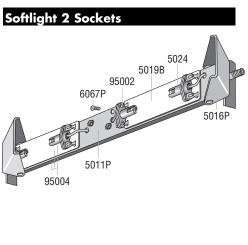
Discontinued Products - Limited Parts Availability

These products have been discontinued.

Limited parts available. Contact Lowel for information on specific parts.



Softlight 2 (S2-10) 5040A 5029 5059 5061 5040A 6077 6087 6080 S2-30 S2-21 5062 5001 5014 5035 5012P 5042 5041 5706A 5060 4019 5061 95005 5015 5023A 5701 5034B 5040B 5705 5025A 4039 5021P 3052 5051 5015 5100 5041A



Softlight Cases

Contact Lowel regarding repairs

Multi and Softlight Cases

All case replacement handles 3877

Discontinued Products - Limited Parts Availability

Light-Array (A1-10)

Light-Array Hardware Assembly Order

Lowel does not recommend out-offactory repair of the electrical components in the Light-Array. If you should have trouble with your Light-Array, contact Lowel for repair information. If a qualified electrician chooses to fix the light, he or she does so at their own risk.

Label	8516
Socket	8542
Lamp clip	8543
Channel wire cover	8560A

Starting from the back of the head

Points A & H

1. Bolt	8579
2. Washer	4024
3. Washer	8584
4. X-frame channel	8534P
5. Washer	8584
6. Spacer C (two grooves)	8593P
7. Main channel	8540P
8. Washer	8584
9. Nut	6090

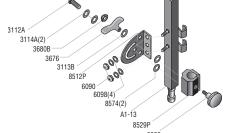
Points B & G 1-5, 7, 9 as above

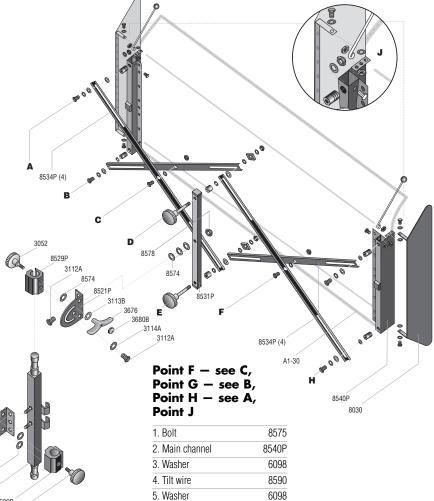
6. Spacer B (one groove)	8592P
9. Washer (2)	8584

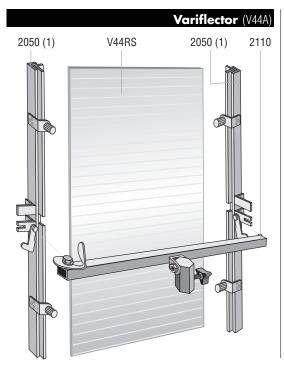
Points C & F 1. Bolt 8580 2. X-frame channel 8534P 3. Washer 3470 4. X-frame channel 8534P 5. Washer 6087 6. Nut 6090

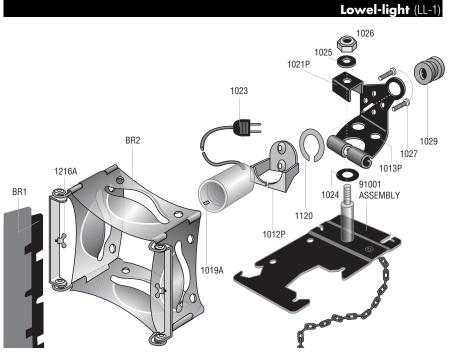
Points D & E

1. Female knob	8533
2. Stud	8522
3. Cross bar	8531P
4. Spacer A (no lines)	8591P
5. Washer	8584
6. X-frame channel	8534P
7. Washer	8576
8. X-frame channel	8534P
9. Washer	8584
10. Washer	4024
11. Square nut	8537B
12. Washer	4024
13. Nut	6090









7305

6. Nut

Parts & Assembly Prices () () () () ()







James			
Code	Description List	US\$	Co
1019A	Socket	7.50	301
1024	Washer	0.50	304
1027	Socket screw	0.50	
1108	L-light warning label	3.00	304
1113P	Socket support	34.00	305
1114P	M link	2.75	305
1119P	Washer	2.25	31
1120	Socket spacer	5.70	31
1121	Screw	0.50	315
1123	Cord set	18.00	320
2004	Upper riser casting (E) w/washer 3008		320
	& knob 3001	9.00	320
2005	Leg washer	1.00	320
2006B	Upper collar GS w/knob 2008B	14.00	368
2007B	Second collar GS w/knob 2008B	14.00	380
2008B	Collar knob GS	4.00	380
2015B	Collar Knob GS	4.00	386
2016B	Upper casting GS w/knob 2018B	7.50	386
2017B	Lower casting GS w/knob 2018B	8.50	386
2018B	Casting knob GS	4.00	38
2028	Stop Nut	0.50	4(
2029	Wing nut	1.00	400
2030	Washer	0.50	400
2034	Caster	17.00	40
2038	Cap nut	1.00	40
2046	Lockwasher	0.50	402
3001	Male knob	4.00	402
3001B	KSA knob in black	4.00	402
3001	Male knob	4.00	402
3002	Lower leg casting (S)	7.50	403
3002B	Lower leg casting, blk	8.00	400
3003	Upper leg casting (R) w/knob 3006	14.00	400
3003B	Upper leg casting, blk w/washer		400
	3008 & knob 3001B		400
3004	Upper riser casting (F) w/washer 3008	I ·	404
	& knob, 3001	-	404
3004B	Upper riser casting w/washer 3008		404
	& knob 3001B		404
3005	Riser casting (G) w/washer 3008		50
	& knob 3001	-	5(
3005B	Riser casting (G) w/washer 3008	I -	504
	& knob 3001B for KSA	-	504
3006	Female knob		50
3006B	Female Knob (Black)		50
3007	Double Threaded Stud	-	57(
3008	Washer		60
3009	Lower leg casting (U)	I -	300
3010	Upper leg casting (T) w/knob 3001	I -	30
0010		I -	302 302
3013			JU
3013 3014	Knob Hex Bolt		303

Code	Description L	ist US\$	Co
3017	Screw	0.50	604
3042	Upper leg casting (M) w/washer		606
	3080 & knob 3013	12.00	606
3043	Lower leg casting (N)	6.50	606
3052	Knob	1.60	607
3052B	Knob	1.60	608
3112	Bolt	1.00	608
3114A	Washer	0.50	608
3152P	Center stand-fitting	14.00	609
3201	Suction cup	7.00	609
3204A	5/8" stud	2.50	609
3205A	Short stud	1.00	609
3208	Set screw	0.50	613
3682	Nylon washer	1.00	620
3802	Knob	2.25	623
3861	Scissor clip	4.75	675
3862	Safety ring	0.50	675
3863	Groove pin	1.00	70
3864P	Scissor stud	13.00	700
3877	Lowel Case Handle	15.00	700
4005	Spring	1.40	700
4006	Focus shaft	7.00	700
4007	Rubber washer	0.50	700
4012P	Front housing assembly	52.00	700
4015/2P	Rear Housing	32.00	701
4021APB	Stand fitting	7.50	701
4024	Spring washer	0.50	702
4026	Reflector retaining spring	2.50	702
4028P	Carriage posts	1.80	702
4034	Nut	0.50	702
4036	Cap screw	0.50	702
4037P	Handle nut	6.00	703
4038P	"D" hole washer	3.75	703
4039	Screw	0.50	703
4040	Screw	0.50	703
4045/2	Label	5.35	703
4046	Barrier shield	1.00	
4047P	DP shield	2.75	704
5023	T1-80 Switch (pre-2013)	10.00	
5034B	Spacer nuts	0.50	704
5040D	Sleeve (2)	0.50	
5045C	Washer	0.50	704
5053	Screw	0.50	704
5059	Nut	0.50	704
5703	Nut	0.50	704
6005P	Pivot rod	1.80	704
6007	Center reflector	4.50	705
5010	Tota rear Label	1.75	730
			_
6023	Door reflector	4.75	86

Code	Description Lis	t US\$
6045	Tota AC connector	8.00
6066A	Door clip screws	0.50
6067P	Ground screws	0.50
6068	Center reflector screw	0.50
6076	Bolt	0.50
6080K	Knob	2.00
6082A	Knob	1.80
6087	Washer	0.50
5090	Lock nut	1.00
6091P	Door clip	0.50
6093	Spacer	0.50
6094P	Nut	0.50
6139	Casting (Q)	5.00
5209	Washer	0.50
5239	Casting (P)	8.50
6751	Tota-bralla cover	3.25
6753	DP-brella cover	3.75
7001	Screw	0.50
7003	Cap screw	0.50
7004	Tension nut	0.50
7005	Washer	0.50
7006	Screw	0.50
7007A	Washer	0.50
7009	Reflector index tab	3.75
7010P	Inner housing	24.00
7011P	Outer housing (w/o labels)	28.00
7020P	Focus shaft assembly	18.00
70201	,	0.50
7021 7022A	Socket support pin Socket retainer	2.75
7026	Reflector retaining spring	2.00
7027	Knob	1.80
7030	Washer	1.80
7033P	Bracket nut plate	7.00
7037A	Ground lead	1.10
7038	Male knob	2.50
7039	Upper riser casting (B)	
	w/washer 7050 & knob 7038	11.00
7040	Middle riser casting (C)	
	w/washer 7050 & knob 7038	6.50
7041	Lower riser casting (D)	
	w/washer 7050 & knob 7038	6.50
7042	Upper leg casting (V) w/knob 7044	9.50
7043	Lower leg casting (W)	4.75
7044	Lower knob	2.50
7045	Lower casting screw	0.50
7046	Baffle adjusting screw	0.50
7050	Washer	0.50
7306	Lock washer	0.50
8668	Basic Accessory Reflector	10.00
3674	eX Edison socket	3.00
3699	eX Edison socket CE	3.00
-		

Code	Description L	ist US\$
9041	Upper riser casting (A)	
		6.50
9043	Lower leg casting (Z) w/knob 7038	5.35
9044	Upper leg casting (Y) w/knob 7044	9.50
9111P	Housing cover plate	2.25
9113BP	Short retainer	2.75
9115R	Right rear housing	6.50
9116L	Left rear housing	6.50
9117	Focusing knob	4.00
9121	Retaining ring	0.50
9126	Front housing knob	4.00
9128	Front housing knob washer	0.50
9130	Bowed washer	1.00
9163	Safety Screen CE	7.00
9180	Knob (small)	2.25
9181	Knob (large)	2.75
9201	Pro focus label (right side)	3.00
9202	Pro warning label (left side)	3.00
9203	Bushing	1.40
9204	Retaining ring	0.50
9207	Switch	2.50
9215	Screw	0.50
9216	Screw	0.50
9217	Screw	0.50
9219	Screw	0.50
9220	Washer	1.00
9221	Washer	1.00
9243	UMB assembly (w/knob)	11.00
9253	Screw	0.50
9259	Belleville washer	1.40
9267	Anton Bauer Tap	32.00
9268	4 Pin XLR Connector \$14.00	
9276	Pro socket carriage (w/socket)	24.00
9310	Wire segment assembly	1.40
9325	Lockwasher	0.50
9330	i-light/id lamp holder	7.00
9331	i-light/id lamp carriage	3.25
9332	Lamp spring	5.00
9333	V-light Terminal	0.50
9334	i-light/id focus label (right side)	3.00
9344	Screw	0.50
9345	Nut	0.50
9348	Cigarette lighter plug for Rifa & Pro	9.50
9360	Dim circuit board + knob	115.00
9361	id-light Dimmer Label	4.25
9372	Dimmer knob	5.35
9402	Protective Screen (CE)	8.50
9403	Screw	0.50
9404	V-light fuse	1.00
9405E	V-light Cable (CE)	20.00
9405	V-light cable	14.00
9407	V-light label	1.80
	•	

Parts & Assembly Prices







Code	Description	List US\$
9410	V-light Label (CE)	2.7
9411	V-light Warning Label (CE)	2.75
9412	V230 Warning label	2.75
9413	V-light glass tube	11.00
9418	V upper reflector flap	22.00
9419	V lower reflector flap	22.00
9426	Main V housing	36.00
9427	Rear cover	10.00
9428	V-light socket assembly	40.00
9429	V lamp socket contact only	28.00
9430	Fuse holder assembly	10.00
9432	Reflector trough	2.75
9433	V-light door hinge	3.75
9435	Teflon insulator tube	6.00
9456	Stamping	1.00
9457	Bracket	2.75
9259	Spring Washer	1.40
9462	Strain relief	3.75
9464	Wire assembly	1.40
9465	Wire assembly	1.40
9472	Screw	0.50
9473	Screw	0.50
9474	Screw	0.50
9476	Lockwasher	0.50
9489	Wire assembly	1.25
9490	Terminal block	1.80
9895	TRIO ballast	115.00
	/2D	
10003/	4 F	
10003/	Stand fitting	20.00
10003/ 10004/2A		
	Stand fitting	11.00
10004/2A	Stand fitting IEC connector	11.00 11.00
10004/2A 10004/2	Stand fitting IEC connector IEC connector	11.00 11.00 1.00
10004/2A 10004/2 10012/2	Stand fitting IEC connector IEC connector Screw	11.00 11.00 1.00 0.50
10004/2A 10004/2 10012/2 10013/2	Stand fitting IEC connector IEC connector Screw Screw	11.00 11.00 1.00 0.50 22.00
10004/2A 10004/2 10012/2 10013/2 10016P	Stand fitting IEC connector IEC connector Screw Screw LC-55 rib LC-55 tips	11.00 11.00 1.00 0.50 22.00 2.50
10004/2A 10004/2 10012/2 10013/2 10016P 10017	Stand fitting IEC connector IEC connector Screw Screw LC-55 rib LC-55 tips LC-55 shell	11.00 11.00 1.00 0.50 22.00 2.50
10004/2A 10004/2 10012/2 10013/2 10016P 10017 10075	Stand fitting IEC connector IEC connector Screw Screw LC-55 rib LC-55 tips	11.00 11.00 1.00 0.50 22.00 2.50 155.00
10004/2A 10004/2 10012/2 10013/2 10016P 10017 10075	Stand fitting IEC connector IEC connector Screw Screw LC-55 rib LC-55 tips LC-55 shell Rifa Carry Bag LC-55EX	11.00 11.00 1.00 0.50 22.00 2.50 155.00 24.00
10004/2A 10004/2 10012/2 10013/2 10016P 10017 10075 10080	Stand fitting IEC connector IEC connector Screw Screw LC-55 rib LC-55 tips LC-55 shell Rifa Carry Bag LC-55EX LC-66 rib	11.00 11.00 1.00 0.50 22.00 2.50 155.00 24.00 2.75
10004/2A 10004/2 10012/2 10013/2 10016P 10017 10075 10080 10116P	Stand fitting IEC connector IEC connector Screw Screw LC-55 rib LC-55 tips LC-55 shell Rifa Carry Bag LC-55EX LC-66 rib LC-66 & 88 tips	11.00 11.00 0.50 22.00 2.50 155.00 16.00 24.00 2.75
10004/2A 10004/2 10012/2 10013/2 10016P 10017 10075 10080 10116P 10117	Stand fitting IEC connector IEC connector Screw Screw LC-55 rib LC-55 tips LC-55 shell Rita Carry Bag LC-55EX LC-66 rib LC-66 & 88 tips LC-66 shell	11.00 11.00 0.50 22.00 2.50 155.00 16.00 24.00 2.75 180.00
10004/2A 10004/2 10012/2 10013/2 10016P 10017 10075 10080 10116P 10117 10175 10180	Stand fitting IEC connector IEC connector Screw Screw LC-55 rib LC-55 tips LC-55 shell Rifa Carry Bag LC-55EX LC-66 rib LC-66 & 88 tips LC-66 shell Rifa Carry Bag LC-66EX	11.00 11.00 1.00 0.50 22.00 2.50 155.00 24.00 2.75 180.00 24.00
10004/2A 10004/2 10012/2 10013/2 10016P 10017 10075 10080 10116P 10117 10175 10180 10216P	Stand fitting IEC connector IEC connector Screw Screw LC-55 rib LC-55 tips LC-55 shell Rifa Carry Bag LC-55EX LC-66 rib LC-66 & 88 tips LC-66 shell Rifa Carry Bag LC-66EX LC-88 rib	11.00 11.00 0.50 22.00 2.50 155.00 24.00 2.75 180.00 24.00 225.00
10004/2A 10004/2 10012/2 10013/2 10016P 10017 10075 10080 10116P 10117 10175 10180 10216P 10275 10280	Stand fitting IEC connector IEC connector Screw Screw LC-55 rib LC-55 tips LC-55 shell Rifa Carry Bag LC-55EX LC-66 rib LC-66 & 88 tips LC-66 shell Rifa Carry Bag LC-66EX LC-88 rib LC-88 shell Rifa Carry Bag LC-88EX	11.00 11.00 0.50 22.00 2.50 155.00 24.00 2.75 180.00 24.00 225.00 20.00
10004/2A 10004/2 100012/2 10013/2 10016P 10017 10075 10080 10116P 10117 10175 10180 10216P 10275 10280 10412	Stand fitting IEC connector IEC connector Screw Screw LC-55 rib LC-55 tips LC-55 shell Rifa Carry Bag LC-55EX LC-66 rib LC-66 shell Rifa Carry Bag LC-66EX LC-88 rib LC-88 shell Rifa Carry Bag LC-88EX Cage and screws for TH-X300	11.00 11.00 11.00 1.00 0.50 22.00 2.50 155.00 16.00 24.00 2.75 180.00 18.00 24.00 275.00 20.00 20.00
10004/2A 10004/2 100012/2 10013/2 10016P 10017 10075 10080 10116P 10177 10175 10180 10216P 10275 10280 10412	Stand fitting IEC connector IEC connector Screw Screw LC-55 rib LC-55 tips LC-55 shell Rifa Carry Bag LC-55EX LC-66 rib LC-66 & 88 tips LC-68 shell Rifa Carry Bag LC-66EX LC-88 rib	22.00 2.50 155.00 16.00 24.00 2.75 180.00 24.00 225.00 20.00 7.50 20.00
10004/2A 10004/2 10012/2 10013/2 10016P 10017 10075 10080 10116P 10117 10175 10180 10216P 10275 10280 10412 10416P 10417	Stand fitting IEC connector IEC connector Screw Screw LC-55 rib LC-55 tips LC-55 shell Rita Carry Bag LC-55EX LC-66 rib LC-66 & 88 tips LC-66 shell Rita Carry Bag LC-66EX LC-88 rib LC-88 rib LC-88 shell Rita Carry Bag LC-88EX Cage and screws for TH-X300 LC-44 Rib Finished LC-44 Upper Collar	11.00 11.00 11.00 1.00 0.50 22.00 2.50 155.00 16.00 24.00 2.75 180.00 24.00 225.00 20.00 7.50 20.00 8.50
10004/2A 10004/2 100012/2 10013/2 10016P 10017 10075 10080 10116P 10117 10175 10180 10216P 10275 10280 10412 10416P 10417	Stand fitting IEC connector IEC connector Screw Screw LC-55 rib LC-55 tips LC-55 shell Rifa Carry Bag LC-55EX LC-66 rib LC-66 shell Rifa Carry Bag LC-66EX LC-88 rib LC-88 rib LC-84 Rib Finished LC-44 Upper Collar Tip for LC-44 Shell	11.00 11.00 11.00 1.00 0.50 22.00 2.50 155.00 16.00 24.00 2.75 180.00 24.00 225.00 20.00 7.50 20.00 8.50 2.50
10004/2A 10004/2 10012/2 10013/2 10016P 10017 10075 10080 10116P 10117 10175 10180 10216P 10275 10280 10412 10416P 10417	Stand fitting IEC connector IEC connector Screw Screw LC-55 rib LC-55 tips LC-55 shell Rita Carry Bag LC-55EX LC-66 rib LC-66 & 88 tips LC-66 shell Rita Carry Bag LC-66EX LC-88 rib LC-88 rib LC-88 shell Rita Carry Bag LC-88EX Cage and screws for TH-X300 LC-44 Rib Finished LC-44 Upper Collar	11.00 11.00 11.00 1.00 0.50 22.00 2.50 155.00 16.00 24.00 2.75 180.00 24.00 225.00 20.00 7.50 20.00 8.50

	• 0	₩
Code	Description Lis	t US\$
10423	Set Screw	1.00
10424	Socket Head Screw	0.50
10425	Adj. Clamping Lever	8.50
10426	Bel Washer	0.50
10427	Frame Tube	7.50
10475	LC-44 Shell	95.00
10480	Rifa Carry Bag LC-44EX	16.00
10535	Rifa 44 Core	125.00
11021	Knob	9.50
11390/2	Handle lever	14.00
11558	V-light Fuse (CE)	1.00
17236	Lamp Switch	2.50
17457	Round Rocker Switch for 5UP	2.50
17501	Rifa 55, 66, 88 bar	4.00
17571	Rifa 44 bar	4.00
17638/2P	Stand mount bkt.	12.00
17639/2P	Stand mount block	24.00
17667D	Protective cover	13.00
17724	LC-55 & 66 & 88 Whole	
	Base Assembly	150.00
17801/2	Locking knob	4.00
17805D	Tube Rifa 66	3.25
17807P	Upper collar	9.50
17808P	Lower collar	7.00
17810	Screw	0.50
91101	Plate Assembly/Home Plate	30.00
91102	Socket Support Assembly	9.00
91111	Lamp Baffle Assembly	22.00
92001	Caster Adaptor Stamping	10.75
94002	DP Socket Carriage Assembly	50.00
94007	DP Handle Complete	9.50
94010	DP Accessory Clamp	29.00
96001	Tota Outer Shell (w/o Knob)	42.00
96002	T/O Stand Fitting (W/Knob)	15.00
96003	Tota Shell Cover	15.00
96004	Complete Bottom Door Assembly	26.00
96006	Complete Top Door Assembly	15.00
96008	Tota Inner Shell (w/Sockets)	11.00
97002	Omni-Gel-Brella BRCKT (w/Knob)	12.00
97003	Omni-Lamp Socket Complete	14.00
97005	Omni-Stud Bracket	18.00
97007	Complete Omni Handle	12.64
97008	Omni Connector (w/Shields)	18.00
99113	Pro-light Retainer Plate Assembly	18.00
99113C		
	Pro-light Retainer Plate Assembly CE	18.00
99114	i-light Retainer Plate Assembly	10.00
99115	id-light Retainer Plate Assembly	25.00

Products*



		Ý
Code	Description List US\$	1
BL-80	Blender AC Supply	l
BL-82	Blender 4 Pin XLR Cable	L
BL-83	Blender Anton Bauer D-Tap Cable	L
BL-85	Blender Cig. Plug Cable	L
CM-10	Maxa-mount	L
CM-20	Scissor-mount (2)	L
CM-21	Gridlock (Scissor-mount w/L-link)	Ī
D2-15	DP Light #1 Reflector	(
D2-17	DP Light #3 Reflector	(
D2-19	DP Light Protective Screen	(
D2-20	DP Light Complete Barndoor	(
D2-21	DP Light Barndoor Frame	
D2-22	DP Light Rectangular Leaf for Barndoor	
D2-23	DP Light Triangular Leaf for Barndoor	(
D2-24	DP Frame	
F1-30	Lobo	(
F1-40	Lobo Arm	
GT-12	Gaffer Tape (12 yds.)	
GT-30	Gaffer Tape (30 yds.)	
i-82	4-pin XLR Connector	
i-85	Cig Lighter Cable	1
i-86	Anton Bauer Tap	
iP-14	iP Retrofit Kit	
iP-17	#2 Reflector for Pro and i	
iP-20	i-Pro 4-Way Barndoor	
iP-21	i-Pro Barndoor Frame	
iP-22	i-Pro Rectangular Leaf	
iP-23	i-Pro Triangular Leaf	
iP-24	i-Pro Fixed Leaf	
iP-30	i-Pro Swing-in Accessory Holder	
iP-40	Pro & i Gel Frame	
iP-49	i-Pro Clear Glass	
iP-52	i-Pro Prismatic Glass	
iP2-18	i-Pro Front End #2 Reflector	
	and Prismatic Glass	
iP2-19	i-Pro Front End #2 Reflector	
	and Clear Safety Glass	
K1-10	Interlink	
K1-11	Double Male 5/8" Stud	
KCL	Ceiling Link	
KG	Grip	,
LC-30	Rifa Balance Bar	1
LC-44D	Front diffuser Rifa LC-44	1
LC-44EC/30	30° Egg Crate for LC-44	1
LC-44EC/40	40° Egg Crate for LC-44	,
LC-44EC/50	50° Egg Crate for LC-44	1
LC-55D	Front diffuser Rifa LC-55	
LC-55EC/30	30° Egg Crate for LC-55	
LC-55EC/40	40° Egg Crate for LC-55	
LC-55EC/50	50° Egg Crate for LC-55	1
LC-66D	Front diffuser Rifa LC-66	-
LC-66EC/30	30° Egg Crate for LC-66	i
LC-66EC/40	40° Egg Crate for LC-66	1
	10 Lgg Orato IOI LO OO	

Code	Description List US\$
	50° Egg Crate for LC-66
LC-66EC/50 LC-88D	Front diffuser Rifa LC-88
LC-88EC/30	30° Egg Crate for LC-88
LC-88EC/40	40° Egg Crate for LC-88
LC-88EC/50	50° Egg Crate for LC-88
LFT	Large Lightflector w/Tilter
ML-10	Missing Link
01-15	Omni Reflector #1
01-16	Omni Reflector #2
01-17	Omni Reflector #3
01-19	Omni-light Protective Screen
01-20	Omni Compete Barndoor
01-21	Omni Barndoor Frame
01-22	Omni Rectangular Leaf
01-23	Omni Triangular Leaf
01-81	Omni 5' 30V Cable
01-82	Omni-Pro Cigarette Adaptor Plug
P1-80	12' Extension Cable (for model P1-10)
P1-81	2-pin Amphenol 1' Adaptor Cable
D1 00	(for model P1-10)
P1-82	4-pin XLR 1' Adaptor Cable
	(for model P1-10)
52-30	Softlight2 Shell
SC-10	Space-clamp
SC-15	Large Space Clamp Bar
SC-25	Small Space Clamp Bar
SC-30	Space Clamp Stud Bracket
SC-35	Space Clamp Clamping Arm
SS-10	Air Cushioned Shoulder Strap
T1-19	Tota-light Protective Screen
T1-20	Tota-frame
T1-21	Tota-shade (1)
T1-30	Tota-clamp
T1-32	Tota-mount
T1-36	Tota-tilter
T1-50	Flexi-shaft (2)
T1-52	Tota-flag
T1-54	Tota-flector
T1-80	Tota-Omni 16' Cable
T1-801	Tota-Omni Eurocord 16' (5m)
ViP-36	L-link
ViP-37	Low-link
ViP-38	Stud-link
ViP-39	Stand-link
ViP-41	Cam-link
ViP-50	ViP Flag-link

* Products:

The products listed above, along with some others, are vailable directly from Lowel, s an accomodation. Check vith your Lowel Dealer first. See www.lowel.com, or current Lowel Price list, for prices.

Warranty & Trademarks

Warranty

Limited Warranty

Lowel-Light Manufacturing, Inc. ("Lowel") warrants that its products (other than those products which by their nature are consumed), under normal use in accordance with operating instructions, will perform to the specifications published by Lowel at the time of purchase, for the following periods, from the date of purchase by the consumer:

Five Years

with respect to stands and poles;

Two Years

with respect to lighting fixtures only;

One Year

with respect to all other products (other than those which by their nature are consumed).

Lowel warrants that its products which by their nature are consumed, such as gels and gaffer tape, under normal use in accordance with instructions for use, will perform to the specifications published by Lowel at the time of purchase. In the event of a defect reported by the consumer within the applicable time period, if any, Lowel will, at its option, replace or repair the defective merchandise at no charge to the consumer for either parts or labor. The consumer should be aware that Lowel does not manufacture lamps and therefore makes no warranty with respect to these products. However, the warranty of the manufacturer of such products, if any, shall be assigned to the consumer if permitted by such manufacturer.

Repairs and Replacement Parts

If Lowel shall, upon the request of the consumer, install, alter, modify, or repair any Lowel product, or component thereof, then Lowel shall warrant such product or component from the date of such installation, alteration, modification, or repair, in accordance with the specifications published by Lowel at such date, for the applicable time period, if any, for such product or component, and under the conditions. limitations. and procedures set forth in this warranty. Lowel will not be responsible for any loss, damage or expense of any kind resulting from the installation, alteration, modification or repair of any Lowel product by any entity other than Lowel.

Procedure

In order to make a claim under the above warranty, the consumer must, within the applicable time period, if any, bring or send, postage paid, the defective product and proof of purchase (or, if applicable, proof of installation, alteration, modification, or repair by Lowel) to the consumer's Lowel dealer or to the Lowel Factory at 90 Oser Avenue, Hauppauge, N.Y. 11788

Warranty Exclusion

THIS WARRANTY IS THE ONLY WAR-RANTY MADE BY LOWEL WITH RESPECT TO LOWEL PRODUCTS AND LOWEL DISCLAIMS ALL WARRANTIES OF MERCHANTABLILITY AND FITNESS FOR A PARTICULAR PURPOSE AND ANY LIABILITY WITH RESPECT TO SAME WHETHER IN CONTRACT, TORT OR OTHERWISE. IN NO EVENT SHALL LOWEL BE LIABLE FOR LOST PROFITS. OR ANY CONSEQUENTIAL DAMAGES INCURRED BY THE CONSUMER. Some states do not allow limitations on how long an implied warranty lasts, and some states do not allow the exclusion or limitation of incidental consequential damages, so the above limitation may not apply to you.

General

This warranty gives you specific legal rights, and you may also have other rights which vary from state to state.

Trademarks

The Lowel-Light Mfg.Inc. signature and logo, as well as the following, are trademarks of Lowel-Light Manufacturing, Inc.: Lowel Omni-system, Lowel Omni-light, Lowel Tota-system®, Tota-light®, Lowel DP Light, Lowel Softlight 2, Lightflector, Variflector II, Frame-up and Lobo, Lowel Light-Array, Lowel ViP System, Lowel Pro-light, Lowel i-light, Lowel V-light, LowelDimmer, Caselite, LowelScandles, GO Kits, Missing-Link, and Fren-L 650; Lowel Gel File, Lowel Rifa-lite®, Tota-shade, Fin-S, Litebags, Core Kits, and Gel-jawz, Uni-stand, Uni Sr. Stand. This is only a partial list. It does not include all trademarks currently owned.



Lowel Parts Ordering Info...

If You Need Parts or Repair Service...

Ordering Parts

Check with your Lowel Dealer to determine if they have stock of the needed items. If not, Lowel can ship parts from our Factory. We make every effort to ship parts within a few days. Lowel parts are available only in limited quantities for the purpose of maintaining and repairing Lowel equipment. Price and availability are subject to change without notice.

Repairs

Some Lowel Dealers can repair our equipment. If your dealer is not able to handle repairs, send or bring your Lowel equipment to our Factory along with a description of the problem. Please include your daytime phone number. We will charge on a time and materials basis and will not undertake repairs that rival new equipment costs. Requests for quotes will necessarily delay repairs.

Payment

for Parts or Repair Service can be made with Visa, MasterCard, Discover, or American Express credit cards, as well as by check or Money Order.

Lowel recommends against doing your own electrical repairs unless you are a qualified electrician.

Lowel Service: 800 645-2522

For Lowel Limited Warranty, see Parts Book, pg 16.

		(to clip or scan & pri redit card order or to		Lov	vel Fax: 631 273-2557
Name		Daytime F		e-mail address	
Address			Shipping Addres	ss (if different from Billing Addr	ess)
Payment typ Card #	e: Check D	Money Order 🔲 Visa 🔲 A	American Express	Discover	
Quantity	Part Number	Description	Unit Price	Amount	U.S. Shipping Charges: (U.S. \$) 0-15.00=4.00 15.00-50.00=7.00 50.00-100.00=9.00 100.00+=12.00 Normal delivery 3-7 days to U.S. destinations, no P.O. boxes. For overnight delivery add 15.00 to shipping charges. For 2nd day delivery add 7.00 to shipping charges.
			Add Shipping Total (se Add Tax: 8.625% (NY State Re	sidents)	Prices, specifications
			8.25% (CA State Re	sidents) TOTAL	and products are subject to change, w/o



Lowel-Light Manufacturing, Inc.

90 Oser Avenue, N.Y. 11788 Call: 800 645-2522 / 631 273-2500 Fax: 631 273-2557

e-mail: info@lowel.com www.lowel.com

© 2013 Lowel-Light Manufacturing, Inc.

notice.

All prices are US suggested list prices. Possession of Lowel-Light Manufacturing Inc. catalogs, price lists, and supplemental materials is not in and of itself an offer to sell.

Lowel-Light Manufacturing, Inc. 90 Oser Avenue, Hauppauge, NY, 11788 Call: 800 645-2522

631 273-2500 www.lowel.com

