Care & Maintenance

This battery is a 48V, 10Ah Lithium-Ion battery intended for use only with the Jetson Warren All-Terrain Electric Bike. Read all instructions prior to charging or using your battery. Reference your Warren user manual for more details on using this battery to power your Warren.

Number of pieces: 1
Rated capacity of battery: 10Ah

Charging Guidelines

- 1. Charge the battery indoors and at a temperature above 32°F (0°C).
- 2. Charge the battery fully (up to 6 hours).
- 3. Never leave the battery charging overnight or for extended periods of time.
- 4. Do not charge your battery with any other charger other than a compatible charger acquired through us.
- 5. Never power on the Warren while you are charging your battery in its frame.

Battery Precautions

- 1. Do not use any other battery with your Warren Bike other than a compatible battery acquired through us.
- 2. Do not use the battery in temperatures below 14°F (-10°C) or above 104°F (40°C).
- 3. This battery is for use by persons aged 14 and above. Children under 14 should not use, play with, handle, or clean this battery.
- 4. Persons with reduced physical, sensory, or mental capabilities or lack of experience and product knowledge can use the product with supervision if given proper instruction on safe usage and having understood the hazards involved in use.
- 5. Do not disassemble the battery.
- 6. Keep the battery away from fire and excessive heat.
- 7. Protect the battery from water and moisture.
- 8. Avoid intense physical impact and severe vibration.
- 9. If there are any issues with the battery, contact the Jetson Care Team immediately and before charging or using it again.

Storing Your Battery

- Turn the battery power off on your Warren Bike prior to storing it for extended periods of time (30+ days). Failure to do so may result in a malfunctioning battery.
- 2. Fully charge the battery before extended periods of storage. (Charging time: up to 6 hours.)
- 3. Store the bike and battery indoors and in a dry place.
- 4. When storing the battery in the bike, the charging port cover should remain closed.
- 5. Store your battery for extended periods of time in environments with air temperatures of:
- Up to 1 month: 32°F (0°C) 113°F (45°C)
- 1 3 months: 41°F (5°C) 104°F (40°C)
- · 3 months 1 year: 50°F (10°C) 95°F (35°C)

Questions? Let us know.

ridejetson.com/support ridejetson.com/chat

To exercise your product's warranty or inquire about warranty coverage, contact us directly.

US/CANADA: 1-888-976-9904 MEX: +001 888 976 9904 UK: +44 (0) 1355 241 222

Manufactured in Suzhou, China Imported by Jetson Electric Bikes LLC. P.O. Box 320149, 775 4th Ave #2, Brooklyn, NY 11232

www.ridejetson.com







Made in China


Date Code: 06/2023

Document Edition: v1.0

© 2023, JETSON. ALL RIGHTS RESERVED. Manufactured by JETSON ELECTRIC BIKES LLC.

No portion of this document, including shape, copy, graphics, and design,

may be reproduced or transmitted in any form or by any means.



JETSON


WarrenAll-Terrain Electric Bike Battery.

A guide for your spare or replacement part.

MODEL: PJWRNFT-BTK

What's in the Box


- 1. Warren battery (48V 10Ah Lithium-Ion)
- 2. Access keys (x2)



What You Need to Know

Bike Compatibility

Your new battery is only compatible with the Jetson Warren All-Terrain Electric Bike (JWRNFT-GRY).





Charger Compatibility

This battery and all Warren batteries should only be charged by the original charger that came with your Warren or a replacement acquired directly from us. (Reminder: You can charge Warren batteries when they are both installed and removed from the bike!)

Key Compatibility

You'll need the keys to lock and unlock the battery in your bike. The keys included here are specifically designed to fit this battery—not any other Warren batteries that you might have (including the one that came with your bike!)



Instructions for Use



It can take up to 6 hours to bring your battery to full charge. Scan here for more info and instructions on using your battery to power your ride.

Warranty Coverage

GENERAL LIMITED WARRANTY

Your new Jetson product is warranted against defects in materials and workmanship as indicated on ridejetson.com/warranty for a period of time from the date of original retail purchase when used in accordance with Jetson's user manuals (refer to ridejetson.com/support). Under this warranty, you will be able to direct your claims to Jetson even in situations where you purchased the Jetson Product from one of our authorized retailers. To read the full terms of our warranty, visit ridejetson.com/warranty.



Be sure to follow @ridejetson on social media to learn about fantastic offers, giveaways, and all the latest Jetson news.

JETSON

#MakeMoves