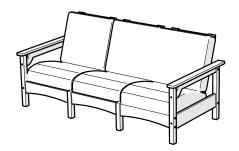
POLYWOOD

Assembly Instructions

This instruction booklet showcases how to assemble the products listed below:

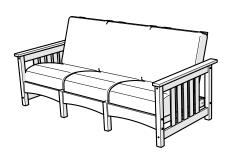
SOFA

CLC71 Club Sofa




CMC71

Mission Sofa



SETTEE

CLC47 **Club Settee**



CMC47

Mission Settee





Thank you for choosing POLYWOOD! We hope our furniture helps create a gathering place for you and your loved ones to enjoy for many years to come!



Reach Out

Let us know how we're doing: hello@polywoodoutdoor.com (833) 665-6300



Stay Connected

Be the first to hear about new products, giveaways, and more by signing up for our email list: polywoodoutdoor.com/subscribe

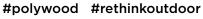


Watch & Learn

For assembly tips and videos visit: polywoodoutdoor.com/assembly

Share your space

We love to see where our furniture ends up - snap a pic and tag it on Instagram or Facebook for your chance to be featured on our social channels!





facebook.com/polywoodoutdoor



@POLYWOOD







Did you know?

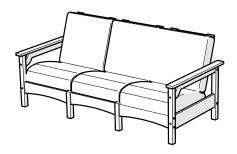
POLYWOOD was the original outdoor furniture made from recycled materials.

> Learn more about our story: genuinePOLYWOOD.com

Prior to assembly, sort boxes and verify required sections are accounted for.

SOFA

CLC71 — Club Sofa

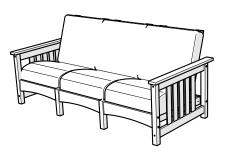


Required Sections:

Items are shipped in multiple boxes

- CLC47
- CLC23C
- XUF0015 x3

CMC71 — Mission Sofa



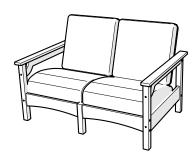
Required Sections:

Items are shipped in multiple boxes

- CMC47
- CLC23C
- XUF0015 x3

SETTEE

CLC47 — Club Settee



Required Sections:

Items are shipped in multiple boxes

- CLC47
- XUF0015 x2

CMC47 — Mission Settee



Required Sections:

Items are shipped in multiple boxes

- CMC47
- XUF0015 x2



SOFA ASSEMBLY

Club Sofa (CLC71) Shown

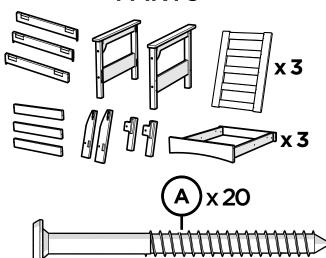
TOOLS

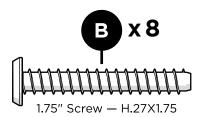


4mm T-handle hex key (included)

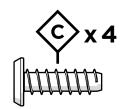
4mm hex, straight, for drill (included)

PARTS



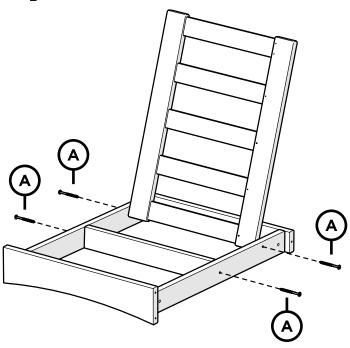


3" Screw - H.27X3



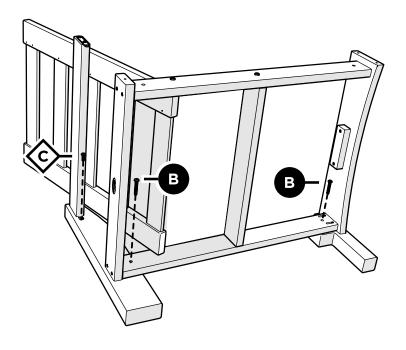
.81" Screw — H.27x.81

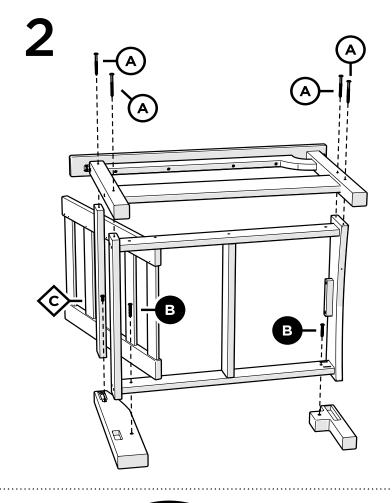
1

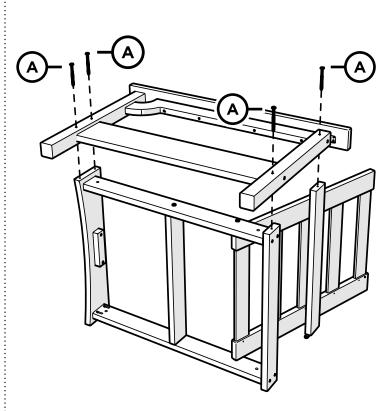


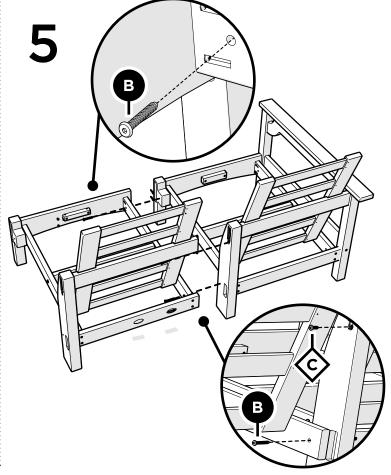
Repeat these steps for all (3) sections

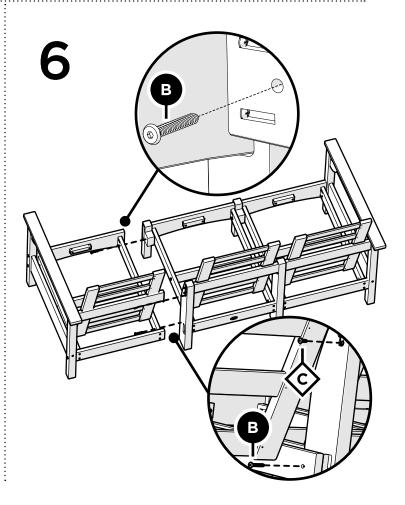
4













SETTEE ASSEMBLY

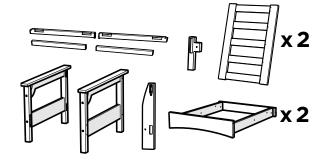
Club Sette (CLC47) Shown

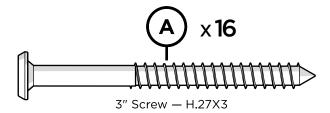
TOOLS

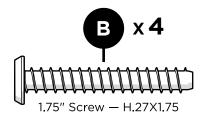


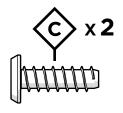
4mm T-handle 4mm hex, straight, hex key (included) for drill (included)

PARTS

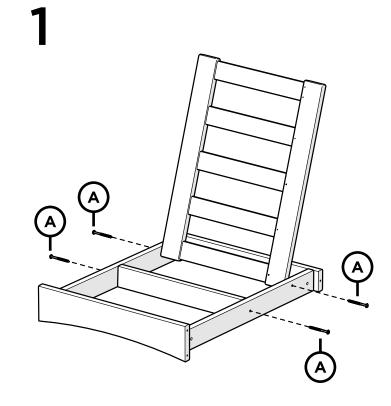




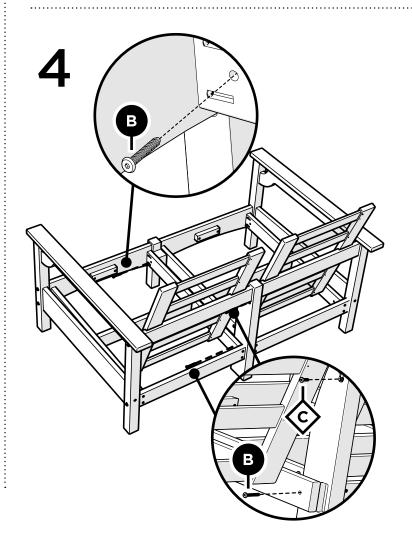


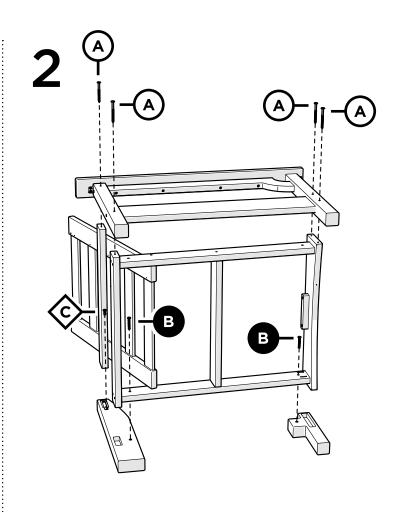


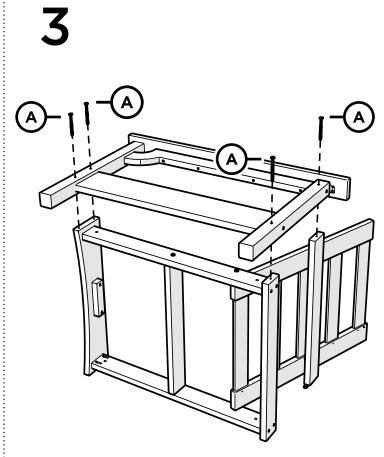
.81" Screw — H.27x.81



Repeat this step for (2) sections













20-year warranty

View our full warranty:
polywoodoutdoor.com/warranty



Having trouble?

If you have questions or concerns regarding assembly instructions or missing parts, please contact us at support@polywoodoutdoor.com or (833) 665-6300



Cleaning tips

For a Quick Clean:

Simply wipe down with soap and water.

For a Deep Clean:

Wipe on ½ bleach and ¾ water solution with a clean cloth and let it sit on the lumber for a few minutes (this will not affect the color). Then, loosen any dirt and debris that may catch in surface grooves with a soft bristle brush; hose down to rinse.

For a High-Power Clean:

Use a pressure power washer (not exceeding 1,500 psi) to spray off dirt and debris. Apply a $\frac{1}{3}$ bleach and $\frac{2}{3}$ water solution and scrub with a softbristle brush. Hose down to rinse.